

LONDON BOROUGH OF CAMDEN PENSION FUND ANNUAL REPORT

2019/20

CONTENTS

Section	
SECTION 1: FOREWORDS	3
SECTION 2: OVERVIEW	
SECTION 3: SCHEME MANAGEMENT	
SECTION 4: SCHEME GOVERNANCE	18
SECTION 5: INVESTMENT POLICY & PERFORMANCE	25
SECTION 6: ACTUARIAL REPORT FOR THE YEAR ENDED 31 MARCH 2019) 30
SECTION 7: FUNDING STRATEGY STATEMENT	32
SECTION 8: INVESTMENT STRATEGY STATEMENT	34
SECTION 9: COMMUNICATIONS POLICY STATEMENT	35
SECTION 10: FURTHER INFORMATION	36
SECTION 11: GLOSSARY OF PENSION TERMS	38
APPENDIX 1: FUND ACCOUNTS & NET ASSETS STATEMENT	
APPENDIX 2: GOVERNANCE COMPLIANCE STATEMENT	
APPENDIX 3 – FUNDING STRATEGY STATEMENT. Error! Bookmark not de	
APPENDIX 4: INVESTMENT STRATEGY STATEMENT	
APPENDIX 5: COMMUNICATIONS POLICY STATEMENT	
APPENDIX 6 – RISK REGISTER	17281

SECTION 1: FOREWORDS

Report of the Chair, Pension Committee

I am pleased to present the 2019/20 Annual Report for the London Borough of Camden Pension Fund. The year will be remembered for the pandemic and consequent shutdown of the global economy. Reassuringly, despite an initial decrease in the Fund's size, the market sell-offs were short-lived and the Fund has since grown in size, from £1,659m in March 2019 to £1,768m as at June 2020. However, the situation is fast changing and we are by no means at the end of this crisis, but the Fund is welldiversified and made strong gains in the run-up to the current situation, allowing for a degree of cushioning against market falls. Furthermore, it is important to take a long-term view when analysing a pension fund. For example, the contributions set by the actuary use a 20 year forecast period and currently assume 4.5% growth projected The Fund per annum.



Cllr Rishi Madlani, Chair of the Pension Committee

outperformed previous actuarial growth assumptions over the past decade.

Our long-term stance on investment matters underpinned our decision to allocate 5% of the Fund to infrastructure, removing our allocation to hedge funds. In 2019/20, the Fund made its first capital call, of a £106m commitment, to an infrastructure fund managed by Stepstone (part of the London CIV), for financing offshore wind farm Gwynt Y Mor. The other asset allocation decision from 2018/19, to terminate Insight's mandate and transfer to the London CIV's CQS multi-asset credit fund, was put on hold in 2019/20. This was due to concerns at the London CIV around key staff changes, underperformance and investment strategy.

The Pension Committee takes its asset stewardship responsibilities very seriously. We fundamentally believe in shareholder value. We believe that the value of our portfolio can be protected or enhanced by corporate engagement activity and we continue to play an active role in the Local Authority Pension Fund Forum (LAPFF). As an example, we wrote a letter of support for the resolution co-ordinated by ShareAction calling for Barclays to set and disclose targets to phase out the provision of financial services to energy companies not aligned with the Paris goals. This resolution was not passed but it sent a clear signal nonetheless. We monitor the Environmental Social and Governance (ESG) progress of our investment managers as well as the activities of LAPFF, on a quarterly basis. The carbon footprint of the Fund's equity managers is stable and low at around 5% but we favour engagement over divestment on these matters. The Fund has a fiduciary duty to its members above all else and energy companies can be part of the solution, not just part of the problem. The Fund also believes that companies conforming to high ethical and social standards will produce shareholder returns that are at least comparable to those produced by other companies. Consequently a review of the investment strategy in the next year will investigate a more ESG focussed allocation.

Earlier in the year, the Improvement and Development Agency (IDEA) announced its intention to transfer out to Merseyside Pension Fund. This has been delayed significantly by the pandemic and is anticipated to occur on 1 April 2021, subject to

Secretary of State approval. The other major announcement in year was the outcome of the McCloud case, a case to address the age discrimination inherent within the transitionary protections that were adopted by some public service schemes in 2014 and 2015. The overall resulting increase in liabilities is likely to be small, with some employers affected more so than others, dependent on the age profile of their members. Much work will be done in 2020/21 to precisely workout the impact of this judgement.

The make-up of the Pension Committee remains mostly unaltered. I would like to thank Cllr Abdul Hai for his time on the pension committee and welcome Cllr Jenny Mulholland on to the Committee. The Committee takes very seriously the need to keep up to date with the changing world of Local Authority Pensions and endeavours to establish a regular training and learning schedule. The committee benefited from a session from Club Vita recently on longevity, for example.

I am encouraged by growth in the Fund's membership, with an additional 670 members joining the Fund in the year, bringing total membership to 22,583. The increase largely comes from deferred and pensioners. The Fund continues to be cash-flow positive.

I would like to thank our in-house team of officers: Jon Rowney, Kathy Freeman, Nigel Mascarenhas, Tony Wainwright, Mahmood Ali, Jagroop Basra, our Pensions administration shared service, our independent adviser Karen Shackleton, our advisors ISIO, our actuaries Hymans Robertson, and all members of the Committee and Pension Board for their work in what has been very challenging circumstances.

Report of the Executive Director Corporate Services

This report details the financial position of the Pension Fund and the performance of the professional managers appointed to administer the investment portfolio.



Jon Rowney, Executive Director Corporate Services

The London Borough of Camden (LBC) Pension Fund is part of the national Local Government Pension Scheme (LGPS). The LGPS was set up by the UK Government to provide retirement and death benefits for local government employees, and those employed in similar or related bodies, across the whole of the UK. The Council is the administering authority for the LBC Pension Fund and operates the Fund in line with LGPS regulations.

As the administering authority, the Council has a duty to ensure that the Fund is effectively

managed, ensure that all contributions and investment and other amounts due to the Fund are collected and that surplus monies are invested in accordance with the Fund's Statement of Investment Principles/ Investment Strategy Statement both of which are included in this report. The Fund is also required to act in the best interests of fund members and ensure that cash is available to meet liabilities as they fall due. The Fund's fiduciary duty to fund retired member liabilities needs to be balanced against other issues include the Fund's strong commitment to Environment, Social and Governance (ESG) issues. The action taken by the Pension Committee of the Fund has resulted in a significant reduction in the proportion of fund assets invested in fossil fuel extractor companies in the past decade.

The Fund generally performed well over most of 2019/20, increasing to £1.822bn in December 2019. The turmoil in markets during the pandemic meant the Fund lost 14.6% in value, finishing the year 6.7% smaller than at the beginning. This compares to the PIRC universe (median average of local authority pension funds surveyed) of -4.8% annual return. However, the fastest ever decline in equity markets was short-lived and the Fund has now almost fully recovered, to £1.768bn as at June 2020. According to the consultants PIRC, the Fund is performing well over the long-term and sits in the 54%ile over the past 20 years (a higher %ile means better relative performance). It is important to remember that the Fund's performance is still above the level generated if the Fund had merely equalled the actuary's assumptions used in the last triennial valuation.

Volatility has stemmed largely from equities over the year, which the Fund has a relatively high allocation to. This will be addressed as a result of the recent investment strategy review. UK equities performed the worst over the year, falling 18.3% over the year. The poor performance of UK equities was due to its sector composition, particularly its oil and gas exposure, compounded by the OPEC price war causing a fall in oil prices in Q1 2020. The uncertainty over the future relation between the UK and EU next year also weighed heavily on UK equities throughout 2019/20.

In the year before the pandemic took hold, equities had seen very strong gains: the FTSE All World saw annualised gains of 22.3% in the year to December 2019. The US-

China trade war had been putting pressure on confidence levels, causing mixed effects on stock markets, but Q4 2019 saw a "phase 1" trade deal between US and China and shares rallied. This was in the context of very low inflation and low interest rates (the Fed cut interest rates for the third time in three months). The looser global monetary policy, including the European Central Bank announcing a revival of quantitative easing, came about in response to concerns about an upcoming recession, before any talk of a pandemic. The US treasury yield curve even inverted for a short period, often a reliable indicator of a recession further down the road.

Fixed income usually behaves in an opposite direction to equities, but not during Q4 2019 as investors temporarily liquidated bonds preferring cash. Sovereign bond yields fell to record lows as the Federal Reserve announced a \$2.3 trillion stimulus package. Multi-asset credit performed particularly poorly as an asset class, falling 11.8% over the year, according to PIRC, and so the delayed transfer of funds from Insight to CQS benefited the Fund. The effects on real estate and alternatives have yet to be fully realised due to the lack of transactions causing material uncertainty over their valuations. Diversified growth funds failed to deliver promised objectives – a positive return in all circumstances - falling 5.2% over the year according to PIRC's survey.

Looking at the Fund Managers, Baillie Gifford have performed especially well for an equity manager, outperforming the benchmark by 2.6% over the year, in part due to their shift towards rapid growth stocks away from cyclical stocks. On the other hand, Harris, an active fund manager are 7% below target and considerably below target in all time horizons. Quarterly meetings are held with them and as value managers (aiming to buy cheaply and sell when prices are high), it is anticipated they will deliver their strongest results in a recovery; early results indicate this at least. Our passive equity managers Legal and General have performed much better, with gains since inception in the region 8-10% per annum. A shift more towards passive investment, which have lower fees, will be explored following our recent investment strategy review.

Insight, our fixed income managers, have performed poorly across all time horizons delivering -0.4% since inception against a target of 4.5%. This underscores our decision to transfer away from them. However, CQS performed even worse in Q1 2020, falling 17%, and are on enhanced monitoring with the London Collective Investment Vehicle. The timing of any transfer is therefore important. As for property, their results over the year are more positive but we will need to wait a few more months to see the full impact on asset valuations, as lockdowns are eased, transactions pick up and government support schemes end (potentially impacting rental collections). Property owned by retail, hospitality and leisure centres are clearly at highest risk.

Our private equity managers HarbourVest have performed exceptionally well, better than any other mandate, delivering 33% over the year against an 8% target. Again, caution must be added to their latest valuations and the Fund is far from mature, in its growth phase, which is its most vulnerable phase. The diversified growth funds (DGFs) have all performed considerably worse than target, especially Barings, but at least their returns are all positive since inception. Compared to many other LGPS funds, the Fund has a high allocation to DGFs which will soon be reviewed.

The Fund is a member of London CIV which was formed as part of the Government pooling agenda aimed at reducing investment costs, gaining economies of scale and promoting investment in infrastructure in the LGPS. As at the end of the year, the

Pension Fund had 53.7% of its assets invested via the London CIV platform and I am pleased to report that we are making excellent progress towards asset pooling. For example, we added a new London CIV fund to the portfolio, the Stepstone Infrastructure fund. We expect the Fund's association with the London CIV to deliver better investment returns and reduce the cost of investing over time. In the year to March 2020 net savings of £505k have been achieved on fees by investing with LCIV.

Looking to the future, the situation is fast-changing and highly uncertain. But the Fund has performed well in a long-term context, which is the context a pension fund should be viewed within, and is performing better than the actuary assumed. Markets have mostly recovered at the time of writing, the Fund is well diversified and any concerns over the investment strategy will be reviewed in 2020/21, taking care over the timing of its implementation.

SECTION 2: OVERVIEW

The Pension Fund Annual Report

The Pension Fund Annual report pulls together many of the reports and statements which the Fund produces into a single, annual document. Scheme members and other interested parties should find the single publication a good source of information on key matters about the Fund.

The Report comprises a number of sections and appendices, in order to comply with the many regulatory requirements laid out in the Local Government Pension Scheme (Administration) Regulations 2008 and (subsequently) 2013 and 2016.

The body of the report contains sections on:

Scheme Management – Reports including the management of risks within the fund; the preparation of the accounts; responsibilities of the Executive Director Corporate Services; and report of scheme administration.

Scheme Governance – Reports on the governance structure and terms of reference of the Pension Committee, together with attendance and training.

Investment Policy & Performance – Investment market review with performance of the investment managers; detail of the Fund investments and asset allocation; and the corporate engagement undertaken on behalf of the Fund.

Actuarial Report – A summary report based on the most recent triennial valuation conducted by the fund actuary.

The sections thereafter introduce the main statements, which are included as appendices to the report, namely:

- 2019/20 Statements of Account
- Governance Compliance Statement
- Funding Strategy Statement
- Investment Strategy Statement
- Communications Policy Statement

The Local Government Pension Scheme (LGPS)

The London Borough of Camden Pension Fund is a statutory funded scheme, governed by the Local Government Pension Scheme Regulations 2013 and subsequent amendments. It is a defined benefit scheme now based on career average revalued earnings (from 1 April 2014, previously final salary) which provides pension benefits to employees of the Council and other bodies which are set out in law. Employees have complete discretion on whether to be members of the scheme.

The Council is the administering authority and responsible for all aspects of the Fund's operations. The Executive Director Corporate Services is responsible for administration and preparation of the Fund's Statement of Accounts in accordance with the Pension Statement of Recommended Practice (SORP). The costs of administration and payment of pensions and benefits are chargeable to the Fund.

The scheme is required to be either fully funded or have a strategy to become so within a period defined by the Actuary. It is financed by contributions from employers and employees and investment income. Funds not immediately required to finance pensions and other benefits are invested in a selection of financial assets. These assets must be sufficient to meet the future pension entitlements of both past and present employees. This is achieved by adjusting the level of employers' contributions every three years following an actuarial review by an actuary, currently Hymans Robertson.

Contributions & Benefits

Legislation requires actuarial valuations of local authority pension funds to be undertaken every three years to calculate the funding level and determine the annual contributions to be made by the employing bodies. The valuation on which the employers' contributions for 2019/20 were based was carried out as at 31 March 2016, and applies to the three financial years from 1 April 2017.

Under the scheme regulations, employees contribute to the scheme according to set tiered contribution rates, based on pensionable pay. From 1 April 2019 – 31 March 2020 these rates were as follows:

Band	Range	Contribution Rate	50/50
1	Up to £14,400	5.50%	2.75%
2	£14,401 to £22,500	5.80%	2.90%
3	£22,501 to £36,500	6.50%	3.25%
4	£36,501 to £46,200	6.80%	3.40%
5	£46,201 to £64,600	8.50%	4.25%
6	£64,601 to £91,500	9.90%	4.95%
7	£91,501 to £107,700	10.50%	5.25%
8	£107,701 to £161,500	11.40%	5.70%
9	£161,501 or more	12.50%	6.25%

The LGPS is a defined benefit "career average" scheme. For each year of membership, a pension equal to a 49th of an employee's pensionable pay in that year will be accrued. Inflationary increases are added in subsequent years to ensure that the pension keeps up with the cost of living.

The administering authority is also required to make provision to enable employees to make additional voluntary contributions (AVC's) to purchase enhanced pension benefits. The AVC providers for the Camden Pension Fund are Phoenix Life and Prudential Assurance.

SECTION 3: SCHEME MANAGEMENT

Scheme Management and Advisers

The roles, names and addresses of officials responsible for the management and advice given to Fund can be found in **Appendix 4A**, as part of the Investment Strategy Statement.

Risk Management

The Camden Pension Fund has a <u>Funding Strategy Statement (FSS)</u> which is a summary of the Fund's approach to funding its liabilities. The FSS is reviewed in detail at least every three years in line with the triennial valuations. The Fund last reviewed its Funding Strategy in 2019 and was agreed in March 2020 by the Pension Committee – the FSS will be reviewed again in the last quarter of 2022.

There are four common approaches to dealing with identified risk:

- Avoidance of risk desist from participating in the activity that gives rise to the risk in future.
- **Reducing the risk** take action to minimise the likelihood of the risk occurring, or taking action to minimise impact if risk occurs.
- Transferring risk total or part transfer of risk, mostly through insurance.
- Accepting the risk acknowledge the cost of effectively dealing with risk is disproportionate to the potential benefit to be gained, or that any action taken may be limited in reducing the risk.

The Administering Authority has an active risk management programme in place and presents a Risk Register to the Pension Committee on an annual basis, and was last reviewed in Q1 2020. The measures that the Administering Authority has in place to control key risks are summarised under the following headings:

- **Financial** relate to investment risks which can include interest rate, currency, market these nature of these risks and how the fund deals with them are detailed in the fund's Statement of Account.
- **Demographic** relate to changes in demography that fall outside of the actuary's assumptions and therefore lead to increased fund liability
- **Regulatory** that the national scheme will be changed by government or that new regulations brought in by government will result in increased fund liability
- Governance the arrangement for overseeing the strategic investment of fund assets including ESG related issues and admissions/cessation of fund employers is inadequate; and
- Administrative that the process and resources in place to manage the daily operation of the fund are inadequate.

More information on risk can be found in the FSS under appendix 3C, and the ISS also outlines the Authority's approach to risk and the measurement and management of those risks. The risk register is appended at **Appendix 6**

Internal Audit

Internal Audit undertook a comprehensive audit of the pensions administration and investments functions in 2019/20. The scope of this audit extended to the following areas:

- Joiners
- Employee and Employer Contributions
- Benefits, Retirement Pensions and Grants
- Transfers
- Fund Management
- Pensions Data and Security

The most recent internal audit report in 2018/19 gave substantial assurance indicating that there is a largely sound system of control and highlighting some minor weaknesses. The review identified no critical or high priority findings.

A follow-up audit was undertaken in July 2020, and said that one medium-priority recommendation has since been partially implemented. This recommended that the payslip format should display the employee contribution rate and it is expected this will happen when the Oracle Payroll module has been implemented in November 2020.

External Audit

Camden appointed Mazars who will be carrying out the external audit on the Statement of Accounts for both the Council and Pension Fund in 2019/20. Due to the COVID pandemic this year the deadlines for submission of the draft accounts to the auditors and subsequent auditors have been relaxed. Usually the deadlines are to hand over the draft accounts by the end of May and for the audit to be complete by the end of July. Despite this relaxation, the Council complied with the end of May deadline handing over the accounts for the Pension Fund (and Council) but it has not been possible to complete the audit due to valuation uncertainties on the main accounts. The auditor usually signs off both the main accounts and Pension Fund accounts at the same time and so at this point the Pension Fund accounts certificate remains outstanding. No major issues with the opinion on the Pension Fund accounts however are expected.

Management of third party risks

All of our fund managers and our custodian have external verification of their internal controls by their own external auditors. External auditors comment on whether the controls were suitably designed and operated effectively throughout the reporting period.

(a) Fund Managers

For fund managers, auditors typically issue a report of the Statement on Standards for Attestation Engagements (SSAE 16) in North America, or Audit & Assurance Faculty (AAF 01/06) in the UK. The International Auditing & Assurance Standards Board (IAASB) has also developed the International Standard on Assurance Engagements (ISAE 3402) as a global standard of reporting, for use from 2012. These reports describe internal controls in operation, and tests of operating effectiveness in the third party's

control environment. The statement also provides information on third party controls that may be relevant to the internal controls of clients.

Camden has obtained the following control reports, the most recent available for each fund manager. Some reports have been written to comply with more than one set of control standards, to cover a mixed client base.

Investment Company	Report Type	Reporting	Assurance	Auditor
		year to	Level	
Baillie Gifford & Co	ISAE 3402/ AAF	30th Apr 2020	Reasonable	PwC
	01/06		Assurance	
Barings Asset	SOC1	30th Sep 2019	Reasonable	Grant
Management Ltd			Assurance	Thornton
0005 01 1	10 4 5 0 400 / 4 4 5	0.40t D 00.40	11 1/ 1	LLP
CBRE Global	ISAE 3402/ AAF	31 st Dec 2019	Limited	KPMG LLP
Investment Partners	01/06		Assurance	
Harris Associates LP	SOC1	31 st Aug 2019	Reasonable	Ernst &
			Assurance	Young LLP
HarbourVest Partners	SOC1	30 th Sep 2019	Reasonable	Ernst &
LLC			Assurance	Young LLP
Insight Investment	ISAE 3402 /	30 th Sep 2019	Reasonable	KPMG LLP
Management Ltd	AAF 01/06		Assurance	
Legal & General	ISAE 3402 /	31st Dec 2019	Reasonable	KPMG LLP
Investment	AAF 01/06		Assurance	
Management				
(Holdings) Ltd				
Partners Group	ISAE 3402	31st Dec 2019	Reasonable	PwC
Holding AG			Assurance	
Ruffer LLP	ISAE 3402 /	31 Mar 2019	Reasonable	Ernst &
	AAF 01/06		Assurance	Young LLP
Standard Life	ISAE 3402 /	30 th Sep 2019	Reasonable	KPMG LLP
Investments Ltd	AAF 01/06	·	Assurance	
CQS	SSAE 18/ISAE	31st Dec 2019	Reasonable	Deloitte
	3402		Assurance	
Stepstone	SOC1/SSAE18	30 th June 2019	Reasonable	Ernst &
			Assurance	Young LLP

(b) Custodian

JP Morgan serves as the Fund custodian. The control report for JP Morgan for the year to 31 March 2020 was prepared by PricewaterhouseCoopers in accordance with International Standard on Assurance Engagements (ISAE) 3402.

In each case the auditor assessed the internal control procedures as written in the report, and concluded that

• The report description fairly presents the investment management activities that were designed and implemented throughout the period;

- The controls related to the control objectives were suitably designed to provide reasonable assurance that the control objectives would be achieved if those procedures were complied with; and
- The control procedures that were tested were operating with sufficient effectiveness to provide reasonable assurance that the control objectives were achieved in the period.
- (c) Pool operator London LGPS CIV Ltd

Statement of Accounts for 2019/20

The Statement of Accounts for the financial year to 31 March 2020 have been compiled by officers of the Fund and submitted to the external auditors, Mazars. The statements and notes relating to the Pension Fund can be found in **Appendix 1** starting on page 43.

Responsibilities of the Executive Director Corporate Services

The Executive Director Corporate Services is responsible for the preparation of the Fund's Statement of Accounts in accordance with proper practices set out in the CIPFA Code of Practice on Local Authority Accounting.

In preparing the Statement of Accounts, the Executive Director Corporate Services has:

- Selected suitable accounting policies and then applied them consistently.
- Made judgements and estimates that were reasonable and prudent.
- Complied with the Code of Practice on Local Authority Accounting.
- Kept proper accounting records which were up to date.
- Taken reasonable steps for the prevention and detection of fraud and other irregularities.

Review of Administration

Arrangements for Scheme Member & Pensioner Administration

The Local Government Pension Scheme regulations require employing and administering authorities to work together to ensure the effective running of the scheme. The administering authority is responsible for pension fund investments, the calculation and payment of benefits and for maintaining scheme member records and computerised administration systems. The employing authority is responsible for applications to join or leave the scheme, assigning employees to the correct contribution band, deciding when to pay retirement benefits and providing relevant employee data to the administering authority.

LB Camden is both an administering and employing authority. The pension administration function of the administering authority is carried out by the Pensions

Shared Service (PSS), set up between Camden and Wandsworth, and now also covering Merton, Richmond and Waltham Forest. The employing authority role falls to Camden's Human Resources service although some employing authority functions (such as the calculation of final pay) are performed by the PSS.

There are a number of active Scheme employers within the Camden fund comprising of 23 admission bodies, 3 academies and one scheduled body not including LB Camden itself. For members in these arrangements it is their employer that carries out the employing authority functions.

There is another group of members who work in Camden's schools who are employed by Camden but are not paid through Camden's payroll system. The PSS do not have direct access to contractual information relating to the scheme members and therefore has to rely on the schools, admitted bodies and scheduled bodies to provide information on starters, leavers and amendments. High levels of the PSS's resources are dedicated to this group of staff as they are more onerous to administer than staff on Camden's payroll system. The PSS works with these employers in an effort to improve the quality and timeliness of this data.

Administration of the pension payments is undertaken by the PSS and the payroll is run on the Council's ORACLE system. The Fund provides twelve monthly payments a year with a payslip posted to home addresses in March, April and May and also when the net pension differs by more than £1 from the previous month.

Internal Dispute Resolution Procedure (IDRP)

IDRP is a two stage system with Stage 1 being considered by the Head of Pension Shared Service. A notification of the right to access IDRP is included with any notification of decisions made by the Fund such as benefit notices. The Stage 2 officer is the Council's Borough Solicitor. In 2019/20 there were no IDRP complaints.

Key Uses of Technology

The staff of the PSS have direct access to the payroll records of the majority of the scheme's active members through the Payroll/HR module of the Council's main financial information system, ORACLE. There are monthly interfaces from Oracle to the pensions administration system, ALTAIR. The interfaces allow transfer of data for new starters, contractual changes such as changes in hours and personal changes such as home addresses.

There is also an annual interface for posting pension contributions. For members that are not paid through ORACLE, such as staff working in schools or for external bodies that have an admission agreement with the Council, the PSS relies on these outside bodies to provide the data. To improve the timeliness and accuracy of data from external bodies the PSS commenced the onboarding of the i-Connect system which facilitates the electronic transfer of data monthly. Twenty-two of the external bodies submitted their data via i-Connect negating the need for an end of year file.

The Scheme is also in the process of implementing i-Connect. This should improve the flow of data between PSS and payroll systems used by the different employers in the fund, which minimises manual intervention in the process. The system will directly take

data from employers' payroll systems, automatically identifying new joiners, opt-outs and leavers and seamlessly generate an extract for submission to PSS in a single solution.

There is a range of pensions information available on the internet. Details of this information, and where it can be found, are contained within **Appendix 5**: Camden Pension Fund Communications Policy Statement on page 178.

Scheme Administration Costs

The cost of administration in 2019/20, including actuarial fees, was £626k; this is equivalent to £27.70 per member.

Martin Doyle Head of Pensions Shared Service

Administration Performance

Camden constantly monitors the performance of the administration shared service, who pay out Pension Fund benefits, against targets using a computerised workflow management system. The results achieved in 2019/20 are set out in the table below.

Work Area	Target	Actual	Actual
		2018/19	2019/20
New Scheme Member	95.00%	99.22%	99.40%
Transfers In	95.00%	94.87%	91.87%
Early Leavers	95.00%	98.03%	99.84%
Redundancy	95.00%	75.00%	100.00%
Transfers Out	95.00%	86.10%	93.44%
Refunds	98.00%	98.26%	99.51%
Pension Sharing on Divorce	98.00%	100.00%	96.00%
Correspondence	98.00%	97.13%	96.13%
Retirements	98.00%	92.71%	98.22%
Deaths	98.00%	88.78%	92.65%

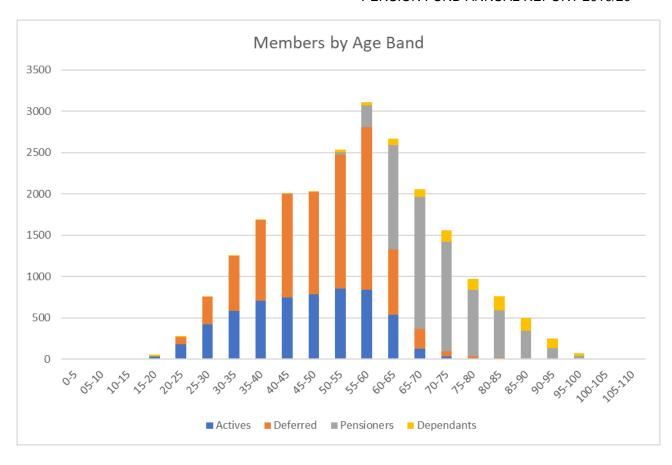
Cost of Service	2015/16	2016/17	2017/18	2018/19	2019/20
Cost per member	£22.54	£27.44	£23.45	£24.47	£27.70

The costs are those purely attributable to the cost of administration (staff costs, overheads and administration systems £519k, and Actuaries costs £107k). Investment costs are excluded from these figures.

ľ	V	er	nk	Э	rs	hi	р	of

the Fund	2014/15	2015/16	2016/17	2017/18	2018/19	2019/20
Actives	5,054	5,154	4,940	5,194	5,371	5,838
Deferreds	8,070	8,370	8,925	9,224	9,276	9,325
Pensioners	6,466	6,663	6,878	7,038	7,206	7,420
Total	19,590	20,187	20,743	21,456	21,853	22,583

PENSION FUND ANNUAL REPORT 2019/20



Pensioners with Enhanced Benefits

Year Ending 31st March	III Health	Early Retirement / Voluntary Redundancy	Total
2020	774	773	1,547
2019	825	857	1,682
2018	835	885	1,720
2017	971	874	1,845
2016	889	1,029	1,918
2015	905	1,090	1,995
2014	901	1,116	2,017
2013	914	1,184	2,098
2012	939	1,236	2,175

SECTION 4: SCHEME GOVERNANCE

Introduction

The Local Government Pension Scheme (Administration) Regulations 2013 require administering authorities to prepare and maintain a separate written statement on governance policy on pension fund matters. The Ministry for Housing, Communities and Local Government (MHCLG) has published draft regulations requiring pension funds to report on their governance arrangements against a set of best practice principles. Where a pension fund's compliance does not meet the required standards there is a requirement to explain, within the governance compliance statement, the reasons for not complying

The compliance principles are not mandatory but are considered best practice.

The London Borough of Camden Pension Fund's Governance Compliance Statement is attached as **Appendix 2** of this report. Additional compliance information is included in the Statement of Investment Principles in **Appendix 4**.

Governance Structure

The London Borough of Camden, in its role as administering authority, has executive responsibility for the Fund. The Pension Committee consider all matters relating to the management and administration of the Fund. The revised terms of reference were agreed at full council on 2nd March 2015 that the Audit and Corporate Governance (Pensions) Sub-Committee be established as a committee in its own right and is now called the Pension Committee. It became effective from the start of the 2015/16 municipal year. The terms were slightly amended just after the end of the financial year (regarding voting rights and delegation to the Chair outside of normal committee timescales where there is urgency). Council subsequently amended the terms of reference again on 17th May 2017 to take account of the requirement to formulate and maintain an Investment Strategy Statement, as introduced in the 2016 LGPS Regulations.

PENSION COMMITTEE TERMS OF REFERENCE

General

- To act as Trustees of the Councils Pension Fund within the terms of the Superannuation Act 1972 and to administer all matters concerning the Council's pension investments in accordance with any applicable law and policy
- To make arrangement for the appointment of and appoint suitably qualified investment managers and custodians and to periodically review those arrangements
- To ensure that appropriate and sufficient training has been undertaken by all members of the Committee in order to discharge their functions
- To take proper advice from officers, investment consultants, independent investment adviser, pension board and actuary

Investment

- Set and review Investment strategy for the Fund
- To formulate and publish a Investment Strategy Statement
- At least once every three months, to review the investments made by the investment managers and from time to time consider the desirability of continuing or terminating the appointment of the investment managers
- To determine the strategic asset allocation policy, the mandates to be given to the investment managers, the performance measures to be set for them and review investment management performance against targets
- To monitor the performance and effectiveness of the investment managers and their compliance with the Statement of Investment Principles
- Ensure the Fund's voting rights are exercised in line with the Fund's voting policy
 to ensure the best outcome for the Fund's investment purposes and ensure
 engagement supports the investment strategy and Fund's performance, except
 co-filing requests put forward by the LAPFF; and support for resolutions in
 respect of companies that the Fund does not have a direct shareholding in, which
 remains a matter for the Executive Director Corporate Services in consultation
 with the Chair of the Pension Committee unless time allows for the matter to be
 reported to the Committee for decision.
- To receive and approve an Annual Report on the activities of the Fund prior to publication.
- To keep members of the Pension Fund informed of performance and developments relating to the Pension Fund on an annual basis.

Liabilities

- To review the risks inherent in the management of the Pension Fund
- To review the strength of admitted bodies and ability to honour their liabilities
- To agree and keep under review a Contribution Strategy and agree the Triennial Valuation
- Admit new and exit ceasing employers as and when these arise
- To monitor liabilities and ensure progress towards full funded status of all employers
- To understand the maturity of the Fund and keep cash flow considerations under review

Membership and Voting Rights of the Committee

The membership of the Committee will consist of:

- 8 members (currently 7 from the majority party and 1 from the largest minority party) one of these members will chair the Committee
- Officers of the Council (non-voting)
- Representatives of the unions (non-voting)
- A representative of the retired members (non-voting)

Decision Making Protocol

- The Committee should aim to reach consensus in decision-making. Where agreement cannot be reached a majority vote will apply. Voting rights are restricted to Members, with the Chair having the casting vote if required.
- For decisions to be valid at least three voting members of the Committee must be present.
- Committee members will receive training and guidance on all matters requiring a decision prior to meetings where these issues are on the agenda.

Members Code of Conduct

All members of the Pension Committee are bound by the members Code of Conduct set out in the Councils Constitution. Members are required to register disclosable pecuniary interests and, if any interest is not entered in the register, to disclose the existence and details of such interests to the meeting. Where such interests are relevant to matters being discussed at any meeting members are restricted in participating and voting at such meetings. In the interests of transparency, the Code of Conduct also requires the disclosure of non-pecuniary interests.

Pension Committee - 2019/20

The following table lists the membership of the Pension Committee during the year and their attendance at meetings.

Attendance at Pension Committee Meetings	18 Jul 2019	12 Sep 2019	26 Nov 2019	3 Mar 2020
Cllr Rishi Madlani (Chair)	YES	YES	YES	YES
Cllr Lorna Russell (Vice Chair)	YES	NO	YES	YES
Cllr Abdul Quadir	YES	YES	YES	YES
Cllr Jenny Mulholland	N/A	N/A	N/A	YES
Cllr Abdul Hai	YES	YES	NO	N/A
Cllr Ranjit Singh	NO	YES	YES	NO
Cllr Heather Johnson	YES	YES	YES	NO
Cllr Stephen Stark	NO	YES	NO	NO
Cllr Shiva Tiwari	YES	NO	YES	YES

Training received by Pension Committee - 2019/20

The training needs of Members are covered at the quarterly Pension Committee meetings and semi-annual designated training sessions arranged by officers, with input from consultants and investment professionals, where the need arises. Members and officers may also be invited to attend conferences and seminars where appropriate by investment managers or other organisations.

Committee Meetings

The Pension Committee reviews a number of standing items at each quarterly meeting, including an update on the performance of the investment portfolio, a review of the engagement and voting activity undertaken since the last meeting, and an update on the progress made by the London Collective Investment Vehicle. Alongside these items, the Pension Committee discussed the following reports during 2019/20.

July 2019

A report on the assumptions underpinning the triennial valuation – the salary growth assumption and the discount rate

A review the Fund's Diversified Growth Funds that makes recommendations about the future of these mandates.

A report on the pension fund cash flow and membership statistics for the previous year and over the longer term.

An update to the risk register for the Pension Fund, with an action plan stating how risks will be managed.

September 2019

A report that presents comparative analysis of the Fund's investment managers performance on Environment, Social and Governance issues against peers/ national indicators

A report that considers the contribution strategy for the Council as the major employer in the Pension Fund, amongst 26 other much smaller employers. It considers the current stabilisation strategy that is applied to the Council and presents analysis from the Fund's actuary for four different contribution strategies to be applied from 1 April 2020.

A report presenting the initial whole fund results of the triennial valuation from the Pension Fund's actuary (Hymans Robertson).

The 2018/19 Annual Report to the Pension Committee. The Pension Fund is required to produce an Annual Report under the Local Government Pension Scheme Regulations 2013/2356.

November 2019

A report summarising the outcome of the workshop on Investor beliefs led by our independent investment adviser, Karen Shackleton, and supported by officers and our Investment Consultant, KPMG (now Isio).

An update on the Fund's Carbon Footprint of its equity assets and also presents information on other asset classes.

A report presenting the analysis of the actuary on the Fund's liabilities and funding level for differing climate change scenarios and demonstrates the significant impact climate change can have on the Fund.

March 2020

A report reviewing the proxy voting carried out by the Pension Fund from 1st January 2019 to 31st December 2019. Advisory services are provided by Pensions & Investment Research Consultants Ltd (PIRC).

A report setting out the proposed guidelines and forms the policy on which Camden will submit proxy voting on shares held in the Camden Pension Fund.

A report setting out revisions to the Funding Strategy Statement (FSS) which establishes how scheme employers in the Pension Fund are treated. It sets out how employer liabilities are measured, the pace at which these liabilities are funded and how employers or pools within the Fund pay for their liabilities.

A report following on from a report in November 2018 and sets out phase two of a proposal from the Council, as the major employer in the Fund, to prepay its secondary contributions early for 2020-2023.

A report presenting the results of an exercise to estimate the Fund's maturity (the balance between benefits paid and contributions received). When payments exceed receipts the Fund is considered to be mature.

A report presenting the findings from Club Vita on the Fund's longevity experience

Investment Manager Meetings

There is also a rolling programme of routine review meetings with the Pension Fund's appointed investment managers. During 2019/20, Members of the Pension Committee met with Harris, Legal & General Investment Management, CQS. Bailie Gifford.

Officer Arranged Training Sessions

July 2020 Club Vita analysis on longevity trends used in the Triennial Valuation

Investment Seminars and Conferences attended by Members

The Role of UK Pension Funds in the Low-Carbon Transition Green Finance Summit LAPFF Business Meeting London CIV Annual General Meeting LAPFF Business Meeting LAPFF Annual Conference

Pension Board - 2019/20

The following table lists the membership of the Pension Board during the year and their attendance at meetings.

Attendance at Pension Board Meetings	10 October 2019	17 March 2020
Cllr Richard Olszewski (Chair) - Council representative	YES	CANCELLED
Paul Dunphy – Employee representative	YES	CANCELLED
Vinothan Sangarapillai – Employee representative	YES	CANCELLED
Steve Worrell – Employer representative	YES	CANCELLED

Training received by Pension Board – 2019/20

Members of the Board are generally invited to attend the same training sessions as those attended by the Members of the Committee where appropriate.

Board Meetings

October 2019

A set of reports from the Executive Director Corporate Resources updating the Board on Committee reports and decisions made in July 2019 and September 2019. The Board also considered the following separate items:

- the Triennial Valuation
- Triennial Valuation Assumptions
- the Diversified Growth Fund Review
- the Employer Contribution Strategy

March 2019

This was cancelled due to the nationwide lockdown imposed to restrain the pandemic.

SECTION 5: INVESTMENT POLICY & PERFORMANCE

The following commentary is based on analysis provided by the Fund's performance measurer, PIRC.

Investment Review to 31 March 2020

In the fiscal year 2019/20 the median local authority pension fund participating in PIRC's performance measurement benchmarking universe delivered an investment return of -4.8%, which is below the 30 year average of around 8%. The Camden Pension Fund lagged the average LGPS fund return, achieving an overall return of -6.7% in 2019/20 and ranked in the 83rd percentile. Camden's excellent alternatives performance (ranked 1st) was cancelled out by poor bond returns. The Fund's performance compares below the strategic benchmark return of 4.5% per annum as per the 2019 triennial valuation, but not when analysed over longer time horizons.

2019/20 was impacted by continued global political uncertainty but also by the unprecedented effects of COVID-19. The year saw the fastest ever decline in equity markets, albeit from close to record high levels. Oil prices hit new lows, much of the credit market became barely liquid and property and many alternatives became difficult to value. Across different asset classes, equities fared the worst: funds with higher exposures to more defensive assets will have performed relatively well.

Across the LGPS universe, strategic asset allocation remained broadly static, most of the change to fund weighting came about from the relative market movements over the year (equity allocations fell 4%). In 2020, the typical percentage allocation was: equities (51%), bonds (21%), cash (2%), alternatives (12%), diversified growth (3%) and property (9%). Equities remain the largest allocation within most fund's assets and 80% of this allocation is now invested overseas. Alternatives have increased markedly over the decade. Private equity makes up a half of this allocation with infrastructure increasing in recent years and expected to increase further. Within the bond allocation, there has been a continued move from index based towards absolute return mandates.

The Camden Fund is structured differently from the average. The key difference is the relatively high level of equities and lower investment in alternatives and bonds. Last year, these differences reduced the relative performance by around 2.5%.

The long-term performance of the LGPS remains strong. The average funds delivered a positive return in 24 of the last 30 years and delivered an annualised performance of 7.9%. Equities have driven the strong long-term performance. Alternatives have performed strongly due in a large part to the excellent returns from private equity.

Asset Allocation Strategy

The Fund's assets are invested in various different investment vehicles with the objective of both generating returns to improve the funding level and diversifying investments to reduce risk. Specialist fund managers have been appointed to invest in the different asset classes within investment parameters set by the Council in conjunction with the Fund's investment advisers. The following table details the fund managers, the mandate they operate, the value of their portfolio at 31 March 2020 and their holdings expressed as a percentage of total Fund investments.

Fund Manager	Mandate	Value at 31 March 2020 (£m)	% of Fund
Baillie Gifford (LCIV)	Equities - Global	276.2	18%
Harris	Equities - Global	189.0	12%
Legal & General	Equities - Global	257.4	17%
Legal & General	Equities - UK	201.7	13%
Insight	Absolute Return Bonds	90.3	6%
Legal & General	Index Linked Gilts	42.5	3%
HarbourVest	Private Equity	43.6	3%
CQS (LCIV)	Multi Asset Credit	41.4	3%
Partners	Property - Global	94.5	6%
CBRE	Property - UK	89.5	6%
Barings	Diversified Growth Fund	108.7	7%
Ruffer (LCIV)	Diversified Growth Fund	58.7	4%
Standard Life	Diversified Growth Fund	46.4	3%
Stepstone (LCIV)	Fund of Hedge Funds	1.1	0%
Others	Cash Holdings, etc.	16.1	1%
Total		1,557.1	100.00%

The sum of £16.1 million classed as 'Others' includes cash held at the Custodian of £2.899 million and a separate amount of £2.705m held in the pension fund bank account. Also included in this category is £150,000 of London CIV shares.

The various performance figures for the Fund are shown in the Pension Fund Accounts in **Appendix 1** starting on page 43.

The Fund's 10 Largest Holdings as at 31 March 2020

Value at 31 March 2020 (£m)	% of Fund
276.2	18%
257.4	17%
201.7	13%
189.0	12%
108.7	7%
94.5	6%
92.5	6%
90.3	6%
46.4	3%
43.6	3%
	31 March 2020 (£m) 276.2 257.4 201.7 189.0 108.7 94.5 92.5 90.3 46.4

Corporate Engagement and Socially Responsible Investment

The Pension Fund is bound by law in respect of Socially Responsible Investment (SRI) policy. As stated in the Investment Strategy Statement, the Fund should, in all circumstances, act in the best financial interests of the members of the Fund. Where this primary consideration is not prejudiced, Investment Managers are expected to have active regard to the impact that SRI issues might have on the returns of companies in which they invest on the Fund's behalf.

The Fund believes that 'robust' engagement with companies is a better approach than placing restrictions on particular types of investment. It also believes that companies conforming to high ethical and social standards might be expected to produce shareholder returns that are at least comparable to those produced by other companies.

The Fund is a member of the Local Authority Pension Fund Forum (LAPFF). LAPFF was formed in 1990 and is a voluntary association of local authority pension funds based in the UK. It exists to promote the investment interests of local authority pension funds, and to maximise their influence as shareholders to promote corporate social responsibility and high standards of corporate governance amongst the companies in which its members invest. The Forum's members currently have combined assets of nearly £300 billion.

LAPFF has campaigned on a number of issues and the split of issues can be seen below. The graph is based on corporate engagement over the year to December 2019 via letters, conference calls, filed resolutions or meetings.

LAPFF ENGAGEMENT TOPICS



The 2019 LAPFF Annual Report, summarising activity and highlighting the organisation's achievements can be found via the following link:

LAPFF ANNUAL REPORT 2019

Voting Rights

The Fund believes in the role of proactive engagement as the most effective way of influencing companies in relation to social, environmental and business policies whilst at the same time achieving financial returns compatible with the Fund's longer term financial objectives. The fund therefore places great importance on the exercise of voting rights attached to the Fund's investments.

Camden has appointed PIRC to provide the services of Corporate Governance Advisor and proxy voting agent to the Fund. The aim of the advisors has been to research companies with which the Fund has voting rights, and to ensure that those voting rights are used in the most advantageous way. The Fund has agreed a bespoke voting policy and PIRC ensure that votes are cast in line with the Camden policy for all segregated company shares, as well as the proportion of shares held in pooled UK equity fund held by the Camden.

In the year 2019/20 voting took place as follows:

Resolution Type

Vote	Occurrences	Proportion
For	7,977	71.9%
Against	3,078	27.7%
Withhold	21	0.2%
Abstain	1	<0.1%
Non-Voting / Withdrawn	21	0.19%
US Frequency Vote on Pay	1	<0.1%
Total	11,099	100%

The Camden Pension Fund voted shares at 767 separate company meetings during the year.

Further Information

There are more details on how the Fund engages in responsible investment in Section 7 of the Investment Strategy Statement attached as **Appendix 4** of this report.

SECTION 6: ACTUARIAL REPORT FOR THE YEAR ENDED 31 MARCH 2020

Introduction

The Scheme regulations require that a full actuarial valuation is carried out every three years. The purpose of this is to establish that the London Borough of Camden Pension Fund (the Fund) is able to meet its liabilities to past and present contributors and to assess the adequacy of employer contribution rates. The last full actuarial valuation into the financial position of the Fund was carried out as at 31 March 2019, in accordance with regulation 62 of the Local Government Pension Scheme Regulations 2013. The contribution rates for the 2019/20 financial year are based on the March 2016 valuation. The results of the 2019 triennial valuation which sets out the contribution rates for the financial years 2020/21 – 2022/23 were published in 2019.

Actuarial Position

- 1. Rates of contribution paid by the participating Employers during 2019/20 corresponded to those stipulated in the actuarial valuation carried out as at 31 March 2016. The rates of contribution from the March 2016 valuation cover the three financial years from 2017/18 up to 2019/20.
- 2. The valuation as at 31 March 2019 indicated a funding ratio of 103%, with the value of the Fund's assets (£1,657 million) representing 103% of the assessed liabilities (£1,613 million). The increase in the funding ratio is primarily a result of strong investment performance over the inter-valuation period. The liabilities also decreased due to a change in actuarial assumptions (demographic, longevity, salary increases, a discount rate equal to the forecasted higher investment return) all serving to reduce the value placed on future liabilities.
- 3. The valuation also calculated that the required level of contributions to be paid by the Fund by participating Employers (in aggregate) with effect from 1 April 2020 was as set out below:
 - 19.2% of pensionable pay to meet the liabilities arising from service accruing after the valuation date by current employees.
 - the following monetary amounts to the fund deficit over a period of 20 years from 1 April 2020.

Financial Year	2020/21	2021/22	2022/23
Monetary Amount	£22,214,000	£23,788,000	£25,406,000

4. The majority of Employers participating in the Fund pay different rates of contributions depending on their past experience, their current staff profile and the recovery period agreed with the Administering Authority.

The rates of contributions payable by each participating Employer over the period 1 April 2020 to 31 March 2023, with comparison to the rates of 2019/20, are set out in

the rates and adjustments certificate, which is appended to the actuary's final valuation report, which can be found through the following link:

Camden Pension Fund Actuarial Valuation Report 2019

- **5.** The contribution rates were calculated using the projected unit actuarial method and taking account of the Fund's funding strategy as described in the Funding Strategy Statement.
- **6.** The main actuarial assumptions were as follows:

Financial Assumptions	31 March 2016	31 March 2019
	(% p.a.)	(% p.a.)
Discount rate	3.8%	4.5%
Price inflation	2.1%	2.3%
Pay increases	2.8%	2.7%
Benefit increases and CARE revaluation (CPI)	2.1%	2.3%
Expenses	0.8%	0.6%

7. This report has been prepared using information from the Actuarial Valuation as at 31 March 2019 supplied by the Fund's actuaries Hymans Robertson LLP.

SECTION 7: FUNDING STRATEGY STATEMENT

Introduction

All LGPS funds are required to prepare and maintain a Funding Strategy Statement (FSS) in accordance with Regulation 35 of the Local Government Pension Scheme (Administration Regulations 2008).

The Funding Strategy Statement from March 2020 is attached as **Appendix 3** of this report.

Implementation and Review

The FSS is reviewed formally at least every 3 years as part of the triennial actuarial valuation of the Fund. The valuation exercise establishes contributions for all employers contributing to the Fund for the following 3 years within the framework provided by the strategy.

The Authority will monitor the progress of the funding strategy between full actuarial valuations. If considered appropriate, the funding strategy will be reviewed (other than part of the triennial valuation process), for example:

- if there has been a significant change in market conditions, and/or deviation in the progress of the funding strategy.
- if there have been significant changes to the Fund membership, or LGPS benefits.
- if there have been changes to the circumstances of any of the employers to such an extent that they impact on or warrant a change in the funding strategy.
- if there have been any significant special contributions into the Fund.
- If there have been any amendments to administration regulations.

The authority carries out detailed monitoring of investment performance on a quarterly basis via its Pension Committee. This includes monitoring of investment performance relative to the growth in the liabilities by means of quarterly funding updates provided by the actuary.

Discussions take place at regular intervals with the Actuary as to whether any significant changes have arisen which require immediate action.

The only major changes are revisions for the McCloud judgement, an age discrimination court case that stemmed from when the government reformed public sector pensions in 2015, but offered "transitional protection" to some members of the judges' and firefighters' schemes. In December 2018, the Court of Appeal ruled that this amounted to unlawful discrimination and in June 2019 the Supreme Court refused the government permission to appeal. As a result, the LGPS benefit structure is currently under review, which may mean the benefit structure needs to change, and revisions to update for trapped surpluses. These occurred where employers had paid contributions over the life of their contract that were more than required to fund liabilities at cessation i.e. a surplus of contributions. Previously any credit amounts

could not be paid back to employers. The Government has now introduced new regulations allowing Funds to pay back surplus money.

SECTION 8: INVESTMENT STRATEGY STATEMENT

The <u>Local Government Pension Scheme (Management and Investment of Funds)</u>
<u>Regulations 2016</u> came into force on 1 November 2016 requiring funds to formulate an Investment Strategy Statement (ISS) after taking proper advice.

The ISS must include the following:

- a) A requirement to invest money in a wide variety of investments;
- b) The authority's assessment of the suitability of particular investments and types of investments;
- c) The authority's approach to risk, including the ways in which risks are to be measured and managed;
- d) The authority's approach to pooling investments, including the use of collective investment vehicles and shared services:
- e) The authority's policy on how social, environmental or corporate governance considerations are taken into account in the selection, non-selection, retention and realisation of investments; and
- f) The authority's policy on the exercise of rights (including voting rights) attaching to investments.

The Investment Strategy Statement must also set out the maximum percentage of the total value of all investments of fund money that it will invest in particular investments or classes of investment. This is known as the prudential framework and means funds now have control over limits placed on specific types of investment.

The Fund must review and revise this statement regularly and at least once every three years. The Fund also has a duty to consult relevant parties and for this Fund we will be consulting all employers who participate in the Fund.

The Investment Strategy Statement for the London Borough of Camden Pension Fund is attached at **Appendix 4** of this report.

SECTION 9: COMMUNICATIONS POLICY STATEMENT

Since December 2010 pension fund information has been made available on the Camden website.

Some of the features of the website are:-
□ Navigation – the pension pages can now be easily accessed by using the address www.camden.gov.uk/pensions in a web browser or by entering 'pensions' or 'pension fund' into the search facility from the Camden website homepage
☐ Finding information — we have adopted the principles of having a separate gateway from the pensions homepage to information
□ Updating the pages – members of the Pension team have been trained in web publishing and given responsibility to ensure the pages are maintained and regularly updated
□ Raising the profile of the pension pages – whenever a scheme member requests information or form (e.g. a death grant nomination form/change of bank form/details for paying additional contributions) they are encouraged to self-serve using the web pages. Reference to the web pages will be made in all communication from the Pensions Administration Shared Service and all newsletters are available in the first instance online, unless a member does not have internet access in which case they will be provided with a hard copy.
☐ General information for scheme members will be available via links to external websites (DWP/HMRC etc.) to help set LGPS benefits in the wider context of state benefits and general taxation
The Camden Pension Fund Communications Policy Statement is attached at Appendix

5.

SECTION 10: FURTHER INFORMATION

Sources of help

The Pension Tracing Service

The Pension Tracing Service online holds details of pension schemes, including the LGPS, together with relevant contact addresses. It provides a tracing service for exmembers (and their dependents) with pension entitlements, who may have lost touch with earlier employers.

www.gov.uk/find-lost-pension

The Pensions Advisory Service (TPAS)

TPAS is available to help members and their beneficiaries with any pensions query, or to resolve any difficulties encountered that have not been resolved with the Council. Enquiries should be addressed to:

The Pensions Advisory Service 120 Holborn, London, EC1N 2TD

Tel: 0800 011 3797

www.pensionsadvisoryservice.org.uk/

The Pensions Regulator

The Pensions Regulator regulates pension schemes such as the LGPS and is able to intervene in the running of the scheme where managers, employers or professional advisers have failed in their statutory duties. The Regulator can be contacted at:

Napier House, Trafalgar Place, Brighton BN1 4DW

Tel: 0345 600 1011

www.pensionsregulator.gov.uk

The Pensions Ombudsman

If a complaint or dispute cannot be resolved, it can be passed to the Pensions Ombudsman for adjudication. The Ombudsman can investigate and determine any dispute of fact, law or maladministration involving occupational pension schemes.

This service is available to members and beneficiaries.

The Pensions Ombudsman can be contacted at the following address:

10 South Colonnade, Canary Wharf, London E144PU

Tel: 020 7630 2200

www.pensions-ombudsman.org.uk

Ministry of Housing, Communities and Local Government

The LGPS is a statutory pension scheme with regulations laid down by Parliament by the Secretary of State for Housing, Communities and Local Government.

The Secretary of State can be contacted by writing to:

Secretary of State of Housing, Communities and Local Government 2 Marsham Street London SW1P 4DF

Tel: 0303 444 0000

https://www.gov.uk/government/organisations/ministry-of-housing-communities-and-local-government

SECTION 11: GLOSSARY OF PENSION TERMS

Accrual

The recognition of income and expenditure as it is earned or incurred, rather than as cash is received or paid.

Active Mandate

A portfolio management strategy where the manager actively builds and repositions portfolios to take advantage of apparently favourable market opportunities. It results in portfolios which differ in terms of holdings or weightings from the structure of the manager's benchmark.

Actuary

An independent consultant who advises the Fund and reviews the financial position of the Fund every three years. The actuary then produces a report, known as the actuarial valuation report, which compares the Fund's assets with its liabilities and prescribes the rates at which the employing bodies must contribute.

Added years

Additional service that a member of the Fund can buy by paying extra contributions to the Fund providing that HM Revenue & Customs limits on pension and contributions are not exceeded.

Additional Voluntary Contributions (AVC's)

An option available to individual members to secure additional pension benefits by making regular payments to the Pension Fund's AVC provider.

Asset Allocation

The apportionment of a fund's assets between asset classes and/or world markets. The long-term strategic asset allocation of a fund will reflect the fund's investment objectives. In the short term, the fund manager can aim to add value through tactical asset allocation decisions.

Asset Class

A collective term for investments of a similar type. The main asset classes are equities (shares), bonds, cash and property.

Benchmark

A yardstick against which the investment policy of performance of a fund manager can be compared. Asset allocation benchmarks vary from peer group (e.g. the average fund as measured by one of the performance companies) to customized benchmarks tailored to a particular fund's requirements.

Career Average Revalued Earnings (CARE) Scheme

A pension scheme that provides a pension/lump sum or pension calculated as a proportion of a member's average pay throughout their membership, and dependent on the length of membership in the scheme.

Cash Transfer Values

The capital value of a benefit entitlement paid into or withdrawn from the Fund when an employee joins or leaves the scheme with a pension transfer.

Corporate Bond

Strictly speaking, corporate bonds are those issued by companies. Generally, however, the term is used to cover all bonds other than those issued by Governments in their own currencies. Therefore the credit sector, as it is often known, includes issues by companies, supranational organizations and Government agencies.

Custody

Administering of securities by a financial institution. The custodian keeps a record of a client's investments and may also collect income, process tax claims and provide other services, according to client instructions.

Deferred Pension

The pension benefit payable from Normal Retirement Age to a member of the Fund who has ceased to contribute as a result of leaving employment or opting out of the pension scheme before retirement age.

Defined Benefit Scheme

A type of pension scheme where the pension that will ultimately be paid to the employee is fixed, usually as a percentage of final salary. It is the responsibility of the sponsoring organisation to ensure that sufficient assets are set aside to meet the pension promise.

Diversification

The spreading of investment funds among different types of assets, markets and geographical areas in order to reduce risk.

Emerging Markets

Stock Markets in developing countries (as defined by the World Bank).

Equities

Ordinary shares in UK and Overseas companies traded on a recognised stock exchange. Shareholders have an interest in the profits of the company and are entitled to vote at shareholder meetings.

Final Pensionable Pay

Pensionable Pay earned in the last 12 months before retirement (or any one of the previous two years if annual earnings in either of these years are higher).

Final Salary Scheme

A pension scheme that provides a pension/lump sum or pension calculated as a proportion of a member's pay in their last year of membership depending on the length of membership in the scheme.

Fixed Interest

An income stream which remains constant during the life of the asset, such as income derived from bonds, annuities and preference shares.

Fixed Interest Securities

Investments, mainly in Government stocks, which guarantee a fixed rate of interest. Investments in Government stocks represent loans to Government which are repayable on a stated future date.

Index

A calculation of the average price of shares, bonds, or other assets in a specified market to provide an indication of the average performance and general trends in the market

Mandate

The agreement between a client and investment manager outlining how the fund is to be managed. May include performance targets by reference to a benchmark.

Passive Management

A portfolio management strategy where a portfolio is designed on a long-term basis to meet specific return parameters (e.g. achieving a target rate of return, matching a set of future liabilities, matching a benchmark return). A passive index fund, where most or all of a specified market index's constituent securities are owned in the same proportion as the index in order to match its return, is a common form of management.

Pensionable Pay

Basic pay excluding non-contractual overtime, bonus and shift payments.

Pooled Funds

Pooled Funds are funds which manage the investments of more than one investor on a collective basis. Each investor is allocated units which are revalued at regular intervals. Income from these investments is normally returned to the pooled fund and increases the value of the units.

<u>Return</u>

The value received (Income plus capital) annually from an investment, usually expressed as a percentage.

Unlisted Securities

Holdings in companies which do not form part of the main stock market. They may be developing companies or smaller companies whose shares are not frequently traded. Unlisted securities are usually less liquid than those traded in the main markets.

Valuation

A summary of an investment portfolio showing the holdings and their value as at a certain date.

Abbreviations

CIPFA Chartered Institute of Public Finance and Accountancy

MHCLG Department for Communities and Local Government

LGPS Local Government Pension Scheme

SORP Statement of Recommended Practice

APPENDIX 1: FUND ACCOUNTS & NET ASSETS STATEMENT

Pension Fund Account

Pension Fund Explanatory Foreword

Introduction

The Council is the administrating authority for the Camden Pension Fund. The Fund is governed by the Public Service Pensions Act 2013. The fund is administered in accordance with the following secondary legislation:

- The Local Government Pension Scheme Regulations 2013 (as amended)
- The Local Government Pension Scheme (Transitional Provisions, Savings and Amendments) Regulations 2014 (as amended)
- The Local Government Pension Scheme (Management and Investment of Funds) Regulations 2016.

The Accounts have been prepared in accordance with the 2019/20 Code of Practice on Local Authority Accounting in the United Kingdom, issued by CIPFA, which is based upon International Financial Reporting Standards (IFRS), as amended for the UK public sector.

All employees become members on appointment with London Borough of Camden, or a scheduled or admitted body. The Fund's income is derived from contributions from employees and employers and income from investments.

The Fund operates as a defined benefit scheme and provides retirement pensions and lump sum allowances, widows' and children's pensions and death gratuities.

The LGPS 2014 reforms came into effect from 1st April 2014. These regulations change the scheme from one based on final pay to one based on career average pay.

The following description of the Fund is a summary only. For further detail, reference should be made to the 2018/19 London Borough of Camden Pension Fund Annual Report (available for download from the September 2019 Pension Committee papers) and the underlying statutory powers underpinning the scheme, namely the Superannuation Act 1972, the Public Sector Pensions Act 2013 and the Local Government Pension Scheme (LGPS) Regulations. The 2019/20 Pension Fund Annual Report will be available in September 2020.

Fund Management

The day-to-day management of the Fund investments is carried out by the external fund managers. As at 31 March 2020 there were 12 managers (31 March 2019: 10 external fund managers) investing on behalf of the Fund:

- Baillie Gifford & Co (London LGPS CIV Ltd)
- Baring Asset Management Ltd
- CB Richard Ellis Global Investment Partners Ltd
- HabourVest Partners LLP
- Harris Associates LP
- Insight Investment Funds Management Ltd
- Legal & General Investment Management Ltd
- Partners Group Management II S.A.R.L.
- Ruffer LLP (London LGPS CIV Ltd)
- Standard Life Investments Ltd
- Stepstone (London LGPS CIV Ltd)
- CQS (UK) LLP (London LGPS CIV Ltd)

The Pension Committee at the meeting held on 27 February 2019 terminated the investment mandate of Insight Investment Funds Management Ltd and appointed CQS Investment Management Ltd (London CIV Ltd) as the fixed income fund managers. The Committee also agreed that transitioning of assets between Insight Investment and CQS Investment should be phased quarterly – the first phase occurred on 31 May 2019. The process of transitioning assets between the two managers was placed on hold following the LCIV putting CQS on watch, but now these concerns have been lifted, the transition will most likely continue in 2020-21.

The London LGPS CIV Ltd is a regulated fund manager that represents the pooled investments of 32 Local Authority Pension Funds. The London CIV has an Authorised Contractual Scheme fund structure. The umbrella fund (the CIV) has a range of sub-funds comprising different asset classes which are available for investment by participating local authorities, including both the Baillie Gifford & Co Global Alpha Growth Fund, the Ruffer LLP RF Absolute Return Fund, the CQS Investment Management Ltd Multi-Asset Credit Fund and the StepStone Group Infrastructure and Real Assets Fund.

Each manager operates within mandated investment management agreements and targets determined by the Council's Pension Committee. Overall investment strategy is the responsibility of the Pension Committee, which consists of eight councillors.

In 2019/20 the Pension Committee received advice from the Executive Director Corporate Services, the Borough Solicitor and other officers, as well as the fund managers and the following professional consultants:

- Hymans Robertson LLP (Actuarial & Benefit Services)
- KPMG (Investment Consultancy) now known as Isio after a management buyout
- Karen Shackleton (Independent Investment Advisor)
- PIRC (Corporate Governance Services)

Committee meetings are held quarterly. The details of the meetings, including agendas, minutes and regular reports on the Fund's performance, can be found through the Pension Committee website: http://democracy.camden.gov.uk/ieListMeetings.aspx?CommitteeId=652

The market value of the assets (including cash & income receivable) held by the Fund Managers, the Custodian and the Council as at 31 March 2020 is as follows:

2018/19	9	Fund Manager/Custodian	2019/20)
£'000	%		£'000	%
279,791	16.9%	Baillie Gifford & Co (London CIV)	276,223	17.8%
125,254	7.6%	Barings	108,665	7.0%
302	0.0%	BlueCrest	225	0.0%
92,382	5.6%	CBRE	92,481	5.9%
		CQS (London CIV)	41,367	2.7%
37,485	2.3%	HarbourVest	43,603	2.8%
233,178	14.1%	Harris Associates	195,125	12.6%
125,054	7.5%	Insight	90,268	5.8%
569,332	34.4%	Legal & General	501,564	32.3%
83,011	5.0%	Partners Group	94,514	6.1%
56,879	3.4%	Ruffer (London CIV)	58,709	3.8%
47,406	2.9%	Standard Life	46,366	3.0%
0	0%	Stepstone (London CIV)	1,092	0.1%
150	0.0%	London CIV	150	0.0%
3,749	0.2%	JPM Custodian Cash Account	3,996	0.3%
2,568	0.2%	Council	0	0.0%
1,656,541	100%		1,554,348	100%

Funding Arrangements

The Fund is subject to actuarial valuation every three years. The actuary is required to specify the employers' contribution rates to the Fund necessary to ensure that present and future commitments can be met. The last completed actuarial valuation of the Fund was carried out as at 31 March 2019. Contribution rates took effect from 1 April 2020. The fund will be revalued as at the 31 March 2022 with the result available in the autumn and new contribution rates for employers taking effect from 1 April 2023. The full valuation report can be read here.

The market value of the Fund's assets at the 2019 valuation date was £1.657bn. The actuarial value of the Fund's accrued liabilities, allowing for future pay increases, was £1.613bn; therefore there was a surplus of £43.2m and the Fund was 103% funded.

The employers' contribution rates were calculated using the projected unit actuarial method and the main actuarial assumptions were as follows:

CPI inflation

Pay increases

Gilt-based discount rate

Funding basis discount rate

2.3% per annum

2.7% per annum

1.5% per annum

4.5% per annum

Assets were valued at the last Triennial Valuation in 2016 using a discount rate 1.6% above the yield available on long-dated fixed interest gilts. In the 2019 Triennial Valuation, the discount rate is derived from a 70% likelihood that the Fund's investments will return at least 4.5% over the next 20 years based on a stochastic asset projection.

At the prior actuarial valuation on 31 March 2016 the assets were valued as sufficient to meet 76% of the liabilities and as at 31 March 2019 the actuary estimates that assuming reasonable future investment returns the Fund is 103%. The average employee rate is 7% of pensionable pay (6.8% last time) and the total expected contributions over the next Triennial cycle will be greater than the 2016-2019 cycle. The Fund agreed a contribution strategy with a cap of 1% on increases (and decreases) to its Employer Contribution, following agreement with the Fund's actuary, meaning that in 2019/20 the contribution rate from the Administering Authority was 32.3% (31.3% in 2018/19).

Fund Portfolio and Diversification

The Regulations require that the Members of the Pension Committee and Fund Managers should pay regard to the need to diversify investments and also to the suitability of particular investments. The Fund's Investment Strategy Statement and Funding Strategy Statement can be found within the Annual Report on the Pension Fund website:

Admitted and Scheduled Bodies

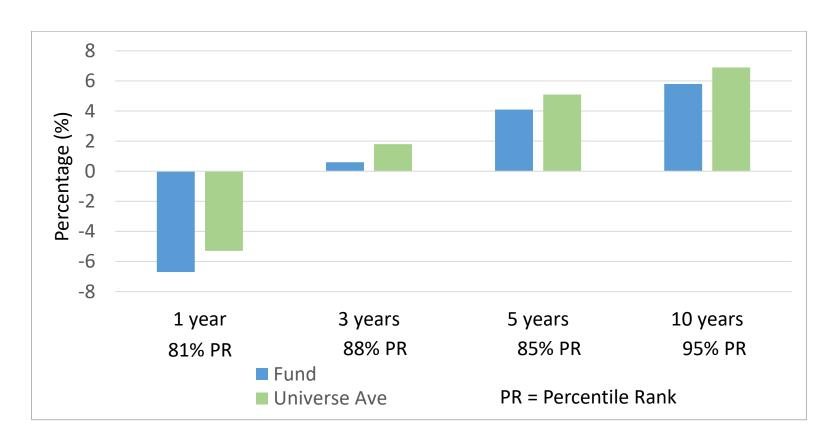
The admitted bodies and scheduled bodies which made contributions to the Fund in 2019/20 were as follows:

Admitted Bodies	
Abbey Road Housing Co-op	National Association for Local Councils
Agar Grove Housing Co-op	NSL Ltd
Age UK Camden	Outward Housing
Camden Citizens Advice Bureau	LGIU
Caterlink Ltd	Veolia
Chalk Farm Housing Group	Voluntary Action Camden
Coram Family	Westminster Society
Creative Support Ltd	
Greenwich Leisure Ltd	Scheduled Bodies
Home Connections	Abacus Belsize School
Improvement & Development Agency	Children's Hospital School
Land Data CIC	King's Cross Academy
Mears Care Ltd	St Luke's School
MiHomecare Ltd	UCL Academy
MITIE PFI	WAC Arts School

Returns

The overall value of the Fund has risen by 5.8% per annum during the last ten years. The diagram below provides a comparison between the performance of Camden's Fund and that of the average of other funds participating in benchmarking exercises for each year over this period. It shows the time-weighted return on investments for each calendar year. The comparative information is provided by the Pensions & investment Research Consultants Limited (PIRC).

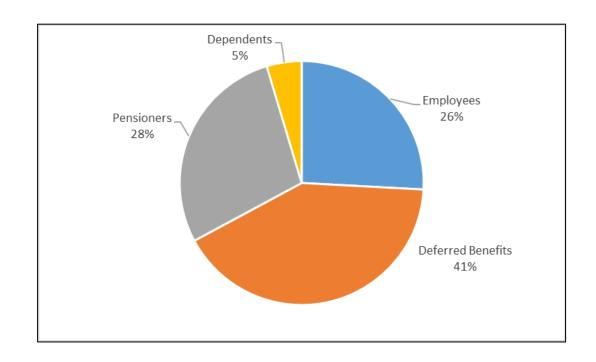
The graph below shows that the Fund has trailed performance worse than of others in its Universe but the graph does not quantify over reliance on particular asset classes or undue reliance on risky asset classes degree of risk undertaken has been negated from this analysis. Over the last year, the Pension Fund is within the 81st percentile: 100% means the worst performing and 0% the best.



Membership

Total membership of the Fund at 31 March 2020 was 22,583 (21,853 in 2019)

	31-Mar-19	31-Mar-20
Employees	5,371	5,839
Deferred benefits	9,276	9,325
Pensioners	6,163	6,374
Dependents	1,043	1,046
TOTAL	21,853	22,583



Benefits

Pension Benefits under the LGPS are based on pensionable pay and length of service up until 31 March 2020, summarised below: :

	Pension	Lump Sum
Service Pre 1 April 2008	Each year worked is worth 1/80 x final salary.	Automatic lump sum of 3 x salary. In addition part of the annual pension can be exchanged for a one-off tax free cash payment (known as a commutation). A lump sum of £12 is paid for each £1 of pension given up.
Service Post 31 March 2008 – 31st March 2014	Each year worked is worth 1/60 x final salary	No automatic lump sum. Part of the annual pension can be exchanged for a one-off tax-free cash payment (known as a commutation). A lump sum of £12 is paid for each £1 of pension given up.
Service Post 31 March 2014	Each year worked is worth 1/49 x pensionable earnings of that year (career average). Benefits are held in a pension account and revalued each year in-line with inflation.	Members of the LGPS before April 2008 have built up benefits which will include an automatic lump sum. In the new scheme eligible members are still entitled to the aforementioned benefit but can also exchange some pension to get a tax-free cash lump sum (known as a commutation). Every £1 of pension sacrificed is equivalent to £12 of tax-free lump sum (subject to HM Revenue & Customs limits).

There are a range of other benefits provided under the scheme including early retirement, disability pension and death benefits. For more details, please refer to https://www.lgpsmember.org/

Pension Fund Account

In compiling the 2019/20 Statement of Accounts the London Borough of Camden use investment data from its custodian, JP Morgan.

2018/19		Notes	2019/20
£'000			£'000
	Contributions receivable:		
51,035	From employers		55,095
11,288	From members		12,574
325	Pension strain	4	707
62,648		3	68,376
	Transfers in from other pension funds:		
9,039	Transfers in (individual)		9,453
	Benefits payable:		
(49,869)	Retirement pensions		(52,936)
(10,045)	Commutation of pensions and lump sum retirement benefits		(10,307)
(977)	Lump sum death benefits		(1,367)
(60,891)		3	(64,610)
• • •	Payments to and on account of leavers:		, , ,
(7,132)	Transfers out (individual)		(10,175)
(212)	Refund of contributions		(230)
(7,344)			(10,405)
, ,	Other payments:		, ,
(1,247)	Administration costs	7	(1,011)
(112)	Other expenditure	7	(205)
(1,359)	<u>'</u>		(1,216)
2,093	Net additions from dealing with members		1,597
	Returns on investments		
22,761	Investment income	8	22,950
(381)	Tax deducted from investment income		(600)
(7,870)	Management fees	9	(13,269)
	Profit and losses on disposal of investments and change in market		
59,724	value of investments	10	(121,535)
74,233	Net returns on investments		(112,455)
			, , ,
	Net increase/(decrease) in the net assets available for benefits		
76,326	during the year		(110,857)
1,580,215	Net assets at 1 April 2019		1,656,541
1,656,541	Net assets at 31 March 2020		1,545,683

Pension Fund Net Assets Statement

Both the 2019 and 2020 investment valuations above are drawn from the custodian reporting system.

31 Mar 19			31 Mar 20
£'000		Notes	£'000
	Investments assets at market value		
	Pooled investment vehicles:		
125,054	Fixed income	12,13	131,635
41,533	Index linked securities	12,13	42,530
253,385	UK equities	12,13	201,668
554,215	Overseas equities	12,13	533,589
0	Infrastructure	12,13	1,092
37,485	Private Equity	12,13	43,603
175,393	Property	12,13	183,970
302	Fund of Hedge Funds	12,13	225
229,539	Diversified Growth Funds	12,13	213,740
1,416,906			1,351,826
	Directly owned investment assets:		
41,686	UK equities	12,13	18,887
189,738	Overseas equities	12,13	168,928
3,282	Cash deposits	12,13	11,808
540	Derivative contracts: forward foreign exchange	16	645
2,256	Investment income receivable	12,13	2,499
4,796	Amounts receivable from sales	12,13	548
1,659,203	Total investment assets		1,555,369
	Investments liabilities at market value		
(4,691)	Amounts payable for purchases	12,13	(376)
(540)	Derivative contracts: forward foreign exchange	16	(645)
(5,231)	Total investment liabilities		(1021)
• • •	Other net assets		, ,
5,082	Current assets	15	3,705
(2,514)		15	(12,370)
, , ,	Net assets of the scheme available to fund benefits at the		, , ,
1,656,541	reporting period end		1,545,683

e net asset statement includes all assets and liabilities of the Fund as at 31 March 2020, but excludes long-term liabilities to pay pensionefits in future years.	ons and

Note 1 Accounting Policies

- i) The accounts summarise the transactions of the Fund and report on the net assets available to pay pension benefits. The accounts do not take account of obligations to pay pensions and benefits which fall due after the end of the financial year. The actuarial present value of promised retirement benefits, valued on an International Accounting Standard (IAS) 19 basis, is disclosed in Note 2 of these accounts.
- ii) Investments are shown in the Net Assets Statement at market value. Market valuations are as provided by the Custodian and are based on bid values as at the Net Assets Statement date. Values of 3rd party assets for which the JPM Pricing team cannot source values are priced using the latest accounting reports provided by the investment manager, and if this valuation point differs to year end the Net Asset Value is adjusted for any further drawdown at cost. Prices in foreign currencies are translated at the closing rates of exchange as at 31st March 2020.
- iii) Assets and liabilities in overseas currencies are translated into Sterling at the exchange rates prevailing at the balance sheet date. Transactions during the year are translated at rates applying at the transaction dates.

- iv) Income due from equities is accounted for on the date stocks are quoted exdividend.
- v) Income from fixed interest and indexlinked securities, cash and short-term deposits is accounted for on an accruals basis.
- vi) Income from other investments is accounted for on an accruals basis.
- vii) The change in market value of investments during the year comprises all increases and decreases in the market value of investments held at any time during the year, including profit and losses realised on sales of investments and unrealised changes in market value.
- viii) When foreign exchange contracts are in place in respect of assets and liabilities in foreign currencies, the contract rate is used. Other assets and liabilities in foreign currencies are expressed in sterling at the rates of exchange ruling at year end. Income from overseas investments is translated into sterling at an average rate for the period.
- ix) Surpluses and deficits arising on conversion are dealt with as part of the

change in market values of the investments.

- x) Normal contributions, from members' employers, are accounted for in the payroll month to which they relate, at rates as specified in the rates and adjustments certificate. Member contributions are set by statute. Additional contributions from employers are accounted for in accordance with the agreement under which they are paid, or in the absence of such agreement, when received.
- xi) Under the rules of the scheme, members may receive a lump sum retirement grant in addition to their annual pension. Lump sum retirement grants are accounted for from the date of retirement. Where a member can choose to take a greater retirement grant in return for a reduced pension these lump sums are accounted for on an accruals basis from the date the option is exercised.
- xii) Transfer values represent the amounts received and paid during the year for members who have either joined or left the fund during the financial year and are calculated in accordance with The Local Government

Pension Scheme Regulations. Individual transfers in/out are accounted for when received/paid, which is normally when the member liability is accepted or discharged.

xiii) The Fund is a registered public service scheme under section 1(1) of Schedule 36 of the Finance Act 2004 and as such is exempt from UK income tax on interest received and from capital gains tax on the proceeds of investments sold. Income from overseas investments suffers withholding tax in the country of origin, unless exemption is permitted. Irrecoverable tax is accounted for as a Fund expense as it arises.

xiv) All investment management expenses are accounted for on an accruals basis. Fees of the external investment managers and custodian are agreed in the respective mandates governing their appointments. Broadly, these are based on the market value of the investments under their management and therefore increase or reduce as the value of these investments change.

xv) Cash comprises demand deposits and includes amounts held by the Fund's external managers. Cash equivalents are short-term, highly liquid investments that are readily convertible to known amounts of cash and that are subject to minimal risk of changes in value.

xvi) The actuarial present value of promised retirement benefits is assessed on a triennial basis by the scheme actuary in accordance with the relevant actuarial standards. As permitted under the Code, the Fund has opted to disclose the actuarial present value of promised retirement benefits by way of a supporting note to the accounts (Note 2).

xvii) The Fund provides two additional voluntary contribution (AVC) schemes for its members. Assets are invested separately from those of the Pension Fund. The Fund has appointed Prudential and Phoenix Life as its AVC providers. AVCs are paid to the AVC provider by employers and are specifically for providing additional benefits for individual contributors. Each AVC contributor receives an annual statement showing the amount held in their account and the movements in the year. AVCs are disclosed as a note only (Note 17).

Note 2 Actuarial Valuation

In addition to the triennial valuation to assess contribution rates for the forthcoming years, the Fund's actuary also undertakes a valuation of the pension fund liabilities every year, on an accountancy (IAS 19) basis. They estimate the defined benefit obligation to be £1,985,057k as at 31 March 2020. For 2019/20 Hymans Robertson carried out this analysis, and their reported findings can be found in the link below.

https://www.camden.gov.uk/statement-of-accounts

Note 3 Analysis of Contributions and Benefits

2018/19	BY AUTHORITY	2019/20
£'000		£'000
	Contributions receivable	
55,574	Administering authority	60,446
625	Scheduled bodies	677
6,449	Admitted bodies	7,253
62,648		68,376
62,648	Benefits payable	68,376
(52,609)	Benefits payable Administering authority	68,376 (55,923)
,		,
(52,609)	Administering authority	(55,923)

2018/19	BY TYPE	2019/20
£'000		£'000
	Contributions receivable	
11,289	Employee's normal contributions	12,574
	Employers' contributions:	
30,551	Normal contributions	33,949
20,808	Deficit recovery contributions	21,775
0	Augmentation contributions	79
62,648	Total	68,376

^{*}Contributions include pension strain received - this is a payment to the Pension Fund from employers to make up for the funding shortfall following early retirement or ill health retirement.

Note 4 Critical Judgements in Applying Accounting Policies

In applying the accounting policies set out in Note 1, judgements have been made, the most noteworthy being in relation to the pension fund liability. This is calculated every three years by the actuary. The assumptions behind the valuation of these retirement benefits (see Note 2) are in accordance with IAS19 and are subject to significant variances based on changes to the underlying assumptions.

Note 5 Assumptions Made About the Future and Other Major Sources of Uncertainty

Many assumptions underpin the Statement of Accounts. The actuarial present value of promised retirement benefits have many assumptions behind them such as life expectancy, demographics, inflation, discount rate and salary increases, all of which are subject to uncertainty. The main assumptions are detailed on page 171 under "Funding Arrangements".

COVID-19

Illiquid assets, such as private equity and properties, have added uncertainty to their valuations as a result of COVID-19 and the subsequent lockdown of regions. The lack of property transactions and the volatility that occurred across most markets at the reporting date meant hard-to-value assets became even harder to value.

Note 6 Related Party Transactions

The Camden Pension Fund is administered by Camden Council, and consequently there is a strong relationship between the Council and the Pension Fund.

In 2019/20 £177k was paid to the Council for accountancy services (£110k in 2018/19), and £386k was paid to the Pension Shared Service located at Wandsworth Council for pensions administration (£424k in 2018/19).

As at 31 March 2020, a cash balance of £10.7m relating to the Pension Fund was owed to the Council by the Pension Fund (£1.4m was owed from the Council to the Pension Fund at 31 March 2019).

Key Management Personnel

The Head of Treasury and Financial Services held a key position in the management of the pension fund as at 31 March 2020.

There were no other transactions with related parties other than those which are disclosed elsewhere within the accounts.

Note 7 Administrative Costs and Other Expenditure

Regulations permit the Council to charge administration costs to the scheme. A proportion of relevant Council officers' salaries, including oncosts, have been charged to the Fund on the basis of estimated time spent on scheme administration and investment related business.

Administration Costs

2018/19 2019/20 £'000 £'000 424 Pensions administration charge 386 Systems Management 214 329 110 Officers' salaries 177 London Collective Investment Vehicle* 118 34 (11)Other Pensions Administration Recovered 395 0 Expenses Legal Services 11 1.247 | Total 1,011

*In 2019/20 the Fund paid an annual service charge totalling £25k (2018/19: £25k) to the London CIV. An additional development funding charge totalling £65k was paid in 2019/20 (2018/19: £46k). The development funding charge is in order to cover the cash flow imbalance between annual revenues and costs during the early stages of the London CIV's development.

Other Costs

2018/19		2019/20
£'000		£'000
22	Actuarial advice	107
50	Investment consultancy	35
16	Audit	16
20	Corporate governance	42
5	Performance measurement	5
112	Total	205

Note 8 Pension Fund Investment Income

A detailed breakdown of funding investment income from all managers is shown below:

2018/19		2019/20
£'000		£'000
5,715	Dividends from equities	6,462
0	Income from bonds	0
17,059	Income from pooled investment vehicles	16,159
(13)	Income from cash deposits	329
0	Income from other investments	0
22,761	Total income before taxes	22,950

Note 9 Investment Management Expenses

The fees levied by the Fund Managers and the Fund Custodian were as follows:

2018/19		2019/20
£'000		£'000
1,289	London CIV*	1,745
636	Barings*	644
548	Brevan Howard*	0
263	CB Richard Ellis	722
506	HarbourVest*	3,844
1,240	Harris	1,217
586	Insight	524
38	JP Morgan (Custodian)	40
42	Legal & General	64
2,257	Partners Group*	3,922
465	Standard Life*	548
7,870	Total	13,269

^{*}includes management fees totalling £11.2m deducted from fund assets at source but have been "grossed-up" in the accounts to aid transparency.

Investment management expenses are further analysed over the following expenditure categories:

2018/19 £'000		2019/20 £'000
6,790	Management fees	8,693
899	Performance related fees	3,996
42	Custody fees	40
139	Transaction costs	541
7,870	Total income before taxes	13,269

Note 10 Change in Market Value of Investments

	Realised Gain/(Loss)	Unrealised Gain/(Loss)	Movement 2019/20
	£'000	£'000	£'000
Pooled investment vehicles:			
- Fixed interest securities	(1,300)	(3,486)	(4,786)
- Index linked securities	0	0	0
- UK equities	1,154	(45,874)	(44,720)
- Overseas equities	236	(30,069)	(29,832)
- Private equity	322	10,988	11,310
 Pooled property investments 	458	(5,137)	(4,679)
- Fund of hedge funds	0	0	0
- Diversified growth funds	108	(16,164)	(16,056)
	978	(89,741)	(88,763)
Directly owned investment assets:			
- UK equities	585	(9,441)	(8,856)
- Overseas equities	5,387	(40,771)	(35,384)
Total	6,950	(139,953)	(133,002)
Cash deposits	262	(57)	205
Currency	3	0	3
Derivative contracts: forward foreign exchange	(30)	(0)	(30)
Amounts payable for purchases	52	3	55
Total	7,239	(140,007)	(132,768)
Gross-up of Investment Manager Fees netted off fund val	ne		11,233
2019/20 Movement on Investmen	ts		(121,535)

^{*}Please see Note18 for comparative information

Note 11 - Purchases and Sales

Pension Fund Purchases and Sales by Asset Type for the year ended 31 March 2019:

0040/40		0040/00
2018/19		2019/20
£'000		£'000
	Purchases	
	Pooled Investment Vehicles:	
0	- Fixed Interest securities	0
48,902	- Global equities	114,139
0	- Private equity	0
8,743	- Property	7,564
125	- Diversified Growth Fund	128
0	- Fund of Hedge Funds	302
57,770		122,132
	Directly Owned Assets:	
11,465	- UK equities	6,749
79,116	- Overseas equities	76,133
490	- Derivative contracts: forward foreign exchange	473
148,840	Total Purchases	205,487
	Pooled Investment Vehicles:	
0	- Fixed interest securities	(30,000)
(11,500)	- UK equities	(6,000)
(2,471)	- Global equities	(60,635)
13,885	- Property	8,514
3,671	- Private equity	(5,192)
(44,086)	- Fund of Hedge Funds	(302)
0	- Diversified Growth Fund	(1,700)
(40,500)		(95,314)
	Directly Owned Assets:	
(9,873)	- UK equities	(6,373)
(70,975)	- Overseas equities	(73,690)
	- Currency	(23)
(507)	Derivative contracts: forward foreign exchange	(423)
(121,856)	Total Sales	(175,824)

Note 12 Analysis of Investments at Market Value

31-Mar-19 £'000	•	31-Mar-20 £'000
2 000	Equities (UK)	2 000
41,536	Quoted	18,737
150	Unquoted	150
100	Equities (Overseas)	100
189,738	Quoted	168,928
0	Unquoted	0
231,423		187,816
, ,	Pooled Investment Vehicles (UK)	
125,054	Fixed income	131,635
41,533	Index linked Securities	42,530
253,385	Equities	201,668
302	Fund of Hedge Funds	225
104,285	Diversified Growth Funds	105,075
92,382	Property	89,457
0	Infrastructure	1,092
616,941		571,682
	Overseas	
554,215	Equities	533,589
125,254	Diversified Growth Funds	108,665
83,011	Property	94,514
37,485	Private equity	43,603
799,965		780,370
	Other Assets	
540	Forward currency contracts	645
3,282	Cash deposits	11,808
2,256	Investment income due	2,499
4,796	Amounts receivable from sales	548
10,874		15,501
1,659,204	Total investment assets	1,555,368
	Other Liabilities	
(540)	Forward currency contracts	(645)
(4,691)	Amounts payable for purchases	(376)
(5,231)	Total liabilities	(1,021)
1,653,973	Net investment assets	1,554,348

Note 13 Valuations by Fund Managers

		31-Mar-		
31-Mar-19		20	31-Mar-19	
£'000		£'000	£'000	
	Baring Asset Management Ltd			Legal & General Assura
125,254	- Pooled investment vehicle - Diversified Growth Fund	108,665	41,533	- Pooled investment vehic
125,254		108,665	253,385	- Pooled investment vehic
	BlueCrest		274,414	- Pooled investment vehic
	- Pooled investment vehicle - Fund of Hedge Funds	225	569,332	
302		225		London CIV Ltd (Baillie
			279,791	- Pooled investment vehic
	CB Richard Ellis Collective Investors Ltd		279,791	
67,689	- Property - Managed Funds	75,942		London CIV Ltd (Ruffer)
21,872	- Property - Unit Trusts	13,515	56,879	- Pooled investment vehic
2,756	- Cash	2,967	56,879	
66	- Income Receivable	57		London CIV Ltd (CQS)
			0	- Pooled investment vehic
92,382		92,481	0	
	HarbourVest			London CIV Ltd (Stepste
37,485	- Pooled investment vehicle - Private equity	43,603	0	- Pooled investment vehic
37,485		43,603	0	
	Harris Associates L.P.			Partners Group (UK) Ltd
27,217	- UK equities	18,737	83,011	- Pooled investment vehic
201,869	- Overseas equities	168,929	83,011	
540	- Derivative contracts: forward foreign exchange assets	645		Standard Life
1,164	- Income Receivable	1,344	47,406	- Pooled investment vehic
3,124	- Cash	5,943	47,406	
4,796	- Amounts receivable from sales	548	,	JPM Custodian Cash Ad
	- Derivative contracts: forward foreign exchange			
(540)	liabilities	(645)	2,723	- Cash
(4,992)	- Amounts payable for purchases	(376)	1,026	- Income Receivable
233,178		195,125	3,749	
	Insight Investment			Council
125,054	- Pooled investment vehicle (Fixed interest securities)	90,268	150	- UK equities
125,054		90,268	150	
			1,653,973	TOTAL MARKET VALUE

31-Mar-19		31-Mar-20
£'000		£'000
	Legal & General Assurance Ltd	
41,533	- Pooled investment vehicle (Index linked securities)	42,530
253,385	- Pooled investment vehicle (UK equities)	201,668
274,414	- Pooled investment vehicle (Global equities)	257,366
569,332		501,564
	London CIV Ltd (Baillie Gifford)	
279,791	- Pooled investment vehicle (Global equities)	276,223
279,791		276,223
	London CIV Ltd (Ruffer)	
56,879	- Pooled investment vehicle - Diversified Growth Fund	58,709
56,879		58,709
	London CIV Ltd (CQS)	
	5 1 1 2 2 2 2 2 2 2 2 2 2 2 2 2 2 2 2 2	44.00=
0	- Pooled investment vehicle (Fixed interest securities)	41,367
0		41,367
_	London CIV Ltd (Stepstone)	
0	- Pooled investment vehicle (Infrastructure)	1,092
0		1,092
	Partners Group (UK) Ltd	
83,011	- Pooled investment vehicle - Global property	94,514
83,011		94,514
47.400	Standard Life	40.000
47,406	- Pooled investment vehicle - Diversified Growth Fund	46,366
47,406	IDM Custodian Cook Assount	46,366
	JPM Custodian Cash Account	
2,723	- Cash	2,898
1,026	- Income Receivable	1,098
3,749	moomo resolvable	3,996
5,1 45	Council	3,550
150	- UK equities	150
150		150
1,653,973	TOTAL MARKET VALUE	1,554,348

PENSION FUND ANNUAL REPORT 2019/20 APPENDIX 1: FUND ACCOUNTS & NET ASSETS STATEMENT

The UK equities owned directly by the Fund are holdings in the London LGPS Collective Investment Vehicle Ltd which represents 32 Local authority pension Funds in London. They are measured at par value, as seed capital in a private company as of 21 October 2015.

Note 14a Valuation by Reliability of Information

The valuation of financial instruments has been classified into three levels, according to the quality and reliability of information used to determine fair values.

Level 1

Financial instruments at Level 1 are those where the fair values are derived from unadjusted quoted prices in active markets for identical assets or liabilities. Products classified as Level 1 comprise quoted equities, quoted fixed securities, quoted index linked securities and unit trusts. Listed investments are shown at bid prices. The bid value of the investment is based on the bid market quotation of the relevant stock exchange.

Level 2

Financial instruments at Level 2 are those where quoted market prices are not available; for example, where an instrument is traded in a market that is not considered to be active, or where valuation techniques are used to determine fair value and where these techniques use inputs that are based significantly on observable market data.

Level 3

Financial instruments at Level 3 are those where at least one input that could have a significant effect on the instrument's valuation is not based on observable market data. Such instruments would include unquoted equity investments and hedge fund of funds, which are valued using various valuation techniques that require significant judgement in determining appropriate assumptions.

The following table provides an analysis of the financial assets and liabilities of the pension fund, as held at the Custodian, grouped into Levels 1 to 3 based on the level at which the fair value is observable.

Financial assets classed at Level 3 include the Fund's regulatory capital seed investment in the London Collective Investment vehicle.

	Quoted market price	Using observable	With significant unobservable	
		inputs	inputs	
Values at 31 March 2020	Level 1	Level 2	Level 3	Total
	£'000	£'000	£'000	£'000
Assets:				
Cash & Currencies	10,983			10,983
Cash Equivalents		825		825
Equities	187,666		150	187,816
Pooled Funds		1,351,827		1,351,827
Receivables	3,917			3,917
Total Financial Assets	202,566	1,352,652	150	1,555,369
Liabilities:				
Payables	(1,021)			(1,021)
Total Financial Liabilities	(1,021)	0	0	(1,021)
Grand Total	201,546	1,352,652	150	1,554,348

	Quoted	Using	With significant	
	market price	observable	unobservable	
		inputs	inputs	
Values at 31 March 2019	Level 1	Level 2	Level 3	Total
	£'000	£'000	£'000	£'000
Assets:				
Cash & Currencies	8,051	0	0	8,051
Cash Equivalents	0	550	0	550
Equities	229,087	0	150	229,237
Forward Currency Contracts	0	0	0	0
Pooled Funds	0	1,413,774	0	1,413,774
Receivables	7,592	0	0	7,592
Total Financial Assets	244,730	1,414,324	150	1,659,204
Liabilities:				
Forward Currency Contracts	0	0	0	0
Payables	(5,231)	0	0	(5,231)
Total Financial Liabilities	(5,231)	0	0	(5,231)
Grand Total	239,499	1,414,324	150	1,653,973

Note 14b Transfers between the Levels

There were no transfers between the levels during the year.

Note 14c Classification of Financial Instruments

		31-Mar-19			31-Mar-20	
	Fair value through profit & loss £'000	Assets at amortised cost £'000	Liabilities at amortised cost £'000	Fair value through profit & loss £'000	Assets at amortised cost £'000	Liabilities at amortised cost £'000
Financial Assets						
Equities	1,039,023			923,072		
Fixed income	166,587			174,165		
Fund of Hedge Funds	302			225		
Diversified Growth Funds	229,539			213,740		
Property	175,393			183,970		
Private equity	37,485			43,603		
Infrastructure				1,092		
Forward currency contracts	540			645		
Cash deposits		3,282			11,808	
Investment income due		2,256			2,499	
Amounts receivable from sales		4,796			548	
	1,648,869	10,334	0	1,540,513	14,855	0
Financial Liabilities						
Forward currency contracts	(540)			(645)		
Amounts payable for purchases			(4,691)			(376)
Total	1,648,330	10,334	(4,691)	1,539,868	14,855	(376)

Note 15 Analysis on Net Current Assets and Liabilities

2018/19 £'000		2019/20 £'000
	Assets	
0	Pension Capital Costs receivable	10
144	Admitted Authorities payments receivable	746
0	Investment income receivable	244
1,442	Cash owed to the Pension Fund	0
1,586		1,000
	Liabilities	
(2,261)	Creditors	(1,481)
(253)	Unpaid Benefits	(181)
0	Cash owed to Camden Council	(10,708)
(2,514)		(12,370)

Note 16 Derivative Contracts: Forward Foreign Exchange

Outstanding forward currency contracts are as follows

Settlement	Currency bought	Local Value	Currency sold	Local Value	Asset Value	Liability Value
		£'000		£'000	£'000	£'000
Up to one month	EUR	69	USD	(309)	61	(249)
Up to one month	USD	491	JPY	(25,782)	395	(193)
Up to one month	GBP	189	KRW	(306,742)	189	(203)
Open forward currency of	645	(645)				

2018/19 Comparator

Open forward currency contracts at 31 March 2019	540	(540)
--	-----	-------

Note 17 Additional Voluntary Contributions

Additional voluntary contributions are not included in the Pension Fund Accounts in accordance with regulation 4(2)(b) of the Pension Scheme (Management and Investment of Funds) Regulations 1999. The providers of Additional Voluntary Contributions are Phoenix Life Ltd and Prudential Assurance Company Ltd (from 1 April 2009). Phoenix operates two funds, the deposit fund and the managed fund and employees can contribute to either fund. Prudential offer nineteen funds, with the risk appetite ranging from minimal to higher risk. The employee has the option to choose a combination of these funds. Also the employee has the choice to invest in the default fund (with profits) or a lifestyle option, which commences with higher risk investments and is gradually switched to lower risk investments as the employee moves closer to retirement. The value and transaction summary of the AVC funds are below. It should be noted that the Phoenix Life accounts are produced on a calendar year basis so end December 2019.

				Prudential
	Prudential		Prudential	(re-stated)
	£'000		£'000	£'000
Value at 1 April 2019	1,872	Value at 1 April 2018	1,804	1789
Contributions & Transfers		Contributions & Transfers		
Received	345	Received	319	319
Investment Return	(54)	Investment Return	76	76
Paid Out	(218)	Paid Out	(312)	(312)
Value at 31 March 2020	1,945	Value at 31 March 2019	1,888	1,872

	Phoenix		Phoenix
	Life Ltd		Life Ltd
	£'000		£'000
Value at 31 December 2018	803	Value at 31 December 2017	837
Contributions & Transfers		Contributions & Transfers	
Received	15	Received	15
Investment Return	65	Investment Return	(38)
Paid Out	(15)	Paid Out	(11)
Value at 31 December 2019	868	Value at 31 December 2018	803

Note 18 Reconciliation of Investments by Asset Class

◠	റ	А	0	n	\cap
4	U	П	91	' /	U

	31-Mar- 19	Purchases	Sales	Realised Gain	Unrealised Gain	Change in Market Value	31-Mar-20
	£'000	£'000	£'000	£'000	£'000	£'000	£'000
Pooled Investment Vehicles:							
- Fixed interest securities	125,054	0	(30,000)	(1,300)	(3,486)	(4,786)	90,268
- Index Linked securities	39,284	0	0	0	0	0	39,284
- UK equities	255,634	0	(6,000)	1,154	(45,874)	(44,720)	204,914
- Global equities	597,059	114,139	(60,635)	236	(30,069)	(29,832)	620,731
- Private equity	37,484	0	(5,192)	322	10,988	11,310	43,602
- Property	172,570	7,564	8,514	458	(5,137)	(4,679)	183,969
- Fund of Hedge Funds	0	302	(302)	0	0	0	0
- Diversified Growth Fund	186,686	128	(1,700)	108	(16,164)	(16,056)	169,057
	1,413,771	122,133	(95,314)	978	(89,741)	(88,763)	1,351,826
Directly Owned Assets:							
UK Equities	27,367	6,749	(6,373)	585	(9,441)	(8,856)	18,887
Overseas Equities	201,870	76,133	(73,690)	5,387	(40,771)	(35,384)	168,930
	229,237	82,882	(80,063)	5,972	(50,212)	(44,240)	187,817
Total Investments	1,643,008	205,014	(175,377)	6,950	(139,953)	(133,003)	1,539,642
Cash	12,099	473	(23)	266	(57)	209	14,514
Derivatives	0	0	(423)	(30)	(0)	(30)	. 0
Net Debtors	1,433	0	Ò	52	3	`55	(8,474)
Fund Total	1,656,541	205,488	(175,824)	7,239	(140,007)	(132,769)	1,545,683

Note 18 Reconciliation of Investments by Asset Class (cont'd)

2018/19

	31-Mar-18	Purchases	Sales	Realised Gain	Unrealised Gain	Change in Market Value	31-Mar-19
	£'000	£'000	£'000	£'000	£'000	£'000	£'000
Pooled Investment Vehicles:							
 Fixed interest securities 	132,265	0	0	0	(7,211)	(7,211)	125,054
 Index Linked securities 	39,284	0	0	0	0	0	39,284
- UK equities	249,060	0	(11,500)	1,786	16,288	18,074	255,634
 Global equities 	504,976	48,902	(2,471)	447	45,205	45,652	597,059
 Private equity 	29,223	(1)	3,671	(170)	4,761	4,592	37,484
- Property	153,531	8,743	13,885	(1,006)	(2,583)	(3,588)	172,570
 Fund of Hedge Funds 	42,060	0	(44,086)	6,182	(4,156)	2,026	0
 Diversified Growth Fund 	184,864	125	0	0	1,697	1,697	186,686
	1,335,263	57,769	(40,501)	7,239	54,001	61,242	1,413,771
Directly Owned Assets:							
UK Equities	27,976	11,465	(9,873)	567	(2,768)	(2,201)	27,367
Overseas Equities	199,089	79,116	(70,975)	10,043	(15,403)	(5,360)	201,870
	227,065	90,581	(80,848)	10,610	(18,171)	(7,561)	229,237
Total Investments	1,562,328	148,350	(121,349)	17,849	35,830	53,681	1,643,008
Cash and Net Debtors	17,887	490	(507)	194	150	(100)	13,533
Fund Total	1,580,215	148,840	(121,856)	18,043	35,980	53,581	1,656,541

Market risk

Market risk is the risk of a loss to the Fund due to fluctuations in the prices of the financial instruments it holds. The level of risk is managed through an acknowledgement of the risks associated with the different asset classes it holds, and by diversification between asset classes to control the level of risk whilst optimising return.

The table below shows the change in the net assets available to pay benefits if the market price increases or decreases by 10%. The analysis excludes cash and working capital, which are not subject to market risk.

	Value	Value on 10% price increase	Value on 10% price decrease
	£'000	£'000	£'000
As at 31 March 2019	1,643,008	1,807,309	1,478,707
As at 31 March 2020	1,539,642	1,693,606	1,385,678

Currency Risk

Currency risk represents the risk that the fair value of future cash flows of a financial instrument will fluctuate because of changes in foreign exchange rates. The Fund is exposed to currency risk on financial instruments that are denominated in any currency other than Sterling.

To calculate currency risk the currency exchange rate volatility (% change relative to Sterling) of individual currencies is used, as provided by ratesfx.com. For pooled assets the effects of a 10% increase or decrease in the value of sterling is used as a proxy.

The following table summarises the Fund's currency exposure based on its holdings of overseas domiciled equities and property as at 31 March 2020.

Currency	Value	%	Value on	Value on
		Change	Increase	Decrease
	£'000		£'000	£'000
Euro	41,775	8.3	45,234	38,316
Japanese Yen	4,222	10.1	4,647	3,797
South African Rand	5,087	14.9	5,843	4,331
South Korean Won	6,329	8.5	6,869	5,790
Swiss Franc	25,619	8.7	27,845	23,393
US Dollar	95,033	9.4	103,966	86,100
Global Basket	501,564	10.0	551,720	451,408
Total Overseas Equity	679,930		746,125	613,134
Overseas private equity (US\$)	43,603	9.4	47,702	39,505
Overseas Property (€)	18,754	8.3	20,311	17,197
Overseas Property (US\$)	75,760	9.4	82,881	68,638
Total Currency	817,747		897,019	738,474

Credit Risk

Credit risk represents the risk that the counterparty to a financial instrument will fail to discharge an obligation and cause the Fund to incur a financial loss. The market values of investments generally reflect an assessment of credit in their pricing and consequently the risk of loss is implicitly provided for in the carrying value of the Fund's financial assets.

In essence the Fund's entire investment portfolio is exposed to some form of credit risk, however the selection of high quality counterparties and financial institutions, and legal due diligence carried out on all managers, and the custodian, minimises the credit risk that may occur through the failure to settle a transaction.

The Fund's on-call sterling and dollar deposits at JP Morgan are swept into the JPMorgan Money Market Funds. These vehicles have a AAAmmf rating from Fitch and S&P.

Liquidity Risk

Liquidity risk represents the risk that the Fund will not be able to meet its financial obligations as they fall due. The Council takes steps to ensure that the Fund has adequate cash resources to meet its commitments through daily monitoring of cash flow in the Pension Fund bank account, annual reviews of the maturity of the Fund (projections of cash inflows and outflows), and monthly monitoring of the cash flows generated from dealing with members and transactions at the Council rather than within the Pension Fund bank account or at the custodian.

Single Investment Risk

The following single investments represent more than 5% of the net assets of the Fund, although each of the investments below is a pooled investment vehicle with a large number of underlying assets. None of the underlying assets represent more than 5% of the Fund.

Investment	Value at 31 March 2020 £'000	% of Total Fund	Value at 31 March 2019 £'000	%of Total Fund
Baillie Gifford Global Alpha Fund	276,223	17.8%	279,791	16.9%
Legal & General Global Equity Index Fund	257,366	16.6%	274,414	16.5%
Legal & General UK Equity Index Fund	201,668	13.0%	253,385	15.3%
Barings Dynamic Asset Allocation	108,665	7.0%	125,254	7.8%
Partners Group UK	94,514	6.1%	83,011	5.0%
CB Richard Ellis Collective Investors Ltd	92,481	6.0%	92,382	5.6%
Insight Investment Bonds Plus 400	90,268	5.8%	125,054	7.6%

Interest Rate Risk

The fund invests in financial assets for the primary purpose of obtaining a return on investments. These investments are subject to interest rate risks, which represent the risk that the fair value or future cash flows of a financial instrument will fluctuate because of changes in market interest rates. The following analysis shows the Fund's exposure to interest rate risk by positing the effect in the year on the net assets available to pay benefits of a 1% change in interest rates.

31 March 2020

31 March 2020

Assets exposed to interest rate risk	Value as at 31 March 2020	Potential movement on 1% change in interest rates	Value on increase	Value on decrease
	£'000	£'000	£'000	£'000
Cash deposits	11,808	0	11,808	11,808
Fixed income	131,635	4,685	136,320	126,949
Index linked				
securities	42,530	10,226	52,756	32,304
Total	185,973	14,911	200,884	171,062
A (Malas as at	Detential	Walasa an	Walana an

Assets exposed to interest rate risk	Value as at 31 March 2019	Potential movement on 1% change in interest rates	Value on increase	Value on decrease
	£'000	£'000	£'000	£'000
Cash deposits	23,120	0	23,120	23,120
Fixed income	125,054	6,128	131,182	118,926
Index linked	44 500	40.000	E4 7E0	04.044
securities	41,533	10,220	51,753	31,314
Total	189,706	16,347	206,054	173,360

Note 20 Contingent Liabilities and Contractual Capital

Property

The Fund has undrawn contractual capital in relation to three unquoted limited partnership funds in global property; one Euro denominated Luxembourg 'SICAR' and two US Dollar denominated Guernsey Limited Partnerships. These are drawn down in tranches over time as and when the manager needs the cash to invest in underlying investments. The Euro fund had £2.249m of undrawn contractual capital outstanding as at 31 March 2020 (£2.182m as at 31 March 2019), the US Dollar funds had a total of £56.201m of undrawn contractual capital outstanding as at 31 March 2020 (£70.037m as at March 2019). These are not required to be included in the Pension Fund accounts.

Private equity

The Fund has a further commitment in relation to its private equity mandate via the HarbourVest 2016 Global AIF Limited Partnership. This commitment is drawn down in tranches over time as and when the manager requests cash to fund underlying investments. The fund is denominated in US Dollars and had £25,816m of commitments outstanding as at 31 March 2020 (£30.466m as at 31 March 2019). This is not required to be included in the Pension Fund accounts.

Infrastructure

The Fund made a £106m commitment to the London Collective Investment Vehicle's Infrastructure Fund in year. At 31 March 2020, this had £104.9m of commitments outstanding.

Note 21 Events after the reporting period

The global pandemic caused by COVID-19 has triggered a sell-off in all asset classes post March and volatility continued with markets reacting to news, especially in the United States, but across other major financial regions, causing partial recoveries. The market volatility that existed at 31.03.2020 has brought added caution to the valuations of level 2 and 3 financial instruments (the total of which can be seen in note 14).

The Improvement and Development Agency, the second largest employer in the Pension Fund after the Council, are intending to substitute funds to another LGPS fund in the 2020-21 year. As at the last valuation, their assets were valued at £158m at the March 2019 valuation and so the transfer out will be in the region of this amount (plus asset growth since then).

PENSION FUND ANNUAL REPOR	RT 2019/20
APPENDIX 1: FUND ACCOUNTS & NET ASSETS ST	ATEMENT

Independent auditor's report to the members of the London Borough of Camden on the pension fund financial statements published with the Pension Fund Annual Report

This is blank until the auditor's report is finalised and signed.

APPENDIX 2: GOVERNANCE COMPLIANCE STATEMENT

GOVERNANCE COMPLIANCE STATEMENT

Principle A – Structure

	Not Compliant * Fully Compliant					
(a)					The management of the administration of benefits and strategic management of fund assets clearly rests with the main committee established by the appointing council.	
(b)					Representatives of participating LGPS employers, admitted bodies and scheme members (including pensioner and deferred members) are members of either the main or secondary committee established to underpin the work of the main committee.	
(c)					Where a secondary committee or panel has been established, the structure ensures effective communication across both levels.	

	Not Compliant *	Fully Compliant
(d)		Where a secondary committee or panel has been established, at least one seat on the main committee is allocated for a member from the secondary committee or panel

The Council does not comply with Principle A – Structure (b) in so far as there are no representatives of the participating admitted bodies on the Pension Committee. However, admitted bodies are advised of meeting agendas and reports, and encouraged to attend each committee meeting.

The majority of our admitted bodies have very small scheme membership and their individual circumstances vary very significantly with the result that it is difficult to identify a representative body from amongst them. Neither would the level of employer contributions for these bodies be significantly affected by the investment activity of the Fund as a whole.

There is representation for both active and retired members through the attendance of Trade Unions who have non-voting observer status. However there is no representation for deferred members.

B - Representation

	Not Compliant *	Fully Compliant
(a)	All key stakeholders are afforded the opportunity to be represented within	n the main or secondary committee structure. These include:
(i)		employing authorities (including non-scheme employers, e.g. admitted bodies)

PENSION FUND ANNUAL REPORT 2019/20 APPENDIX 2: GOVERNANCE COMPLIANCE STATEMENT

(ii)			scheme members (including pensioner scheme members)
(iii)		where appropriate independent professional observers,	
(iv)		expert advisors (on an adhoc basis)	

	Not Compliant *		Fully Compliant
(b)		Where lay members sit on a main or secondary committee. They are treated equally in terms of access to papers and meetings, training and are given full opportunity to contribute to the decision making process, with or without voting rights	

The Council does not comply with Principle B - Representation (a)(iii)

The Council partially complies with Principle B – Representation (b) on this aspect in so far as lay-members have equal access to all non-confidential papers and meetings. The observer status granted enables them to contribute to the decision making process. Equally such lay-members have access to training items included within Committee agendas although they are not automatically entitled to attend external training events where payment is required.

C - Selection and role of lay members

	Not Compliant *	Fully Compliant
(a)		Committee or panel members are made fully aware of the status, role and function they are required to perform on either a main or secondary committee
(b)		That at the start of any meeting, committee members are invited to declare any financial or interest related to specific matters on the agenda

Information is given via the Council's Constitution, Committee Terms of Reference, and advice from suitably qualified officers.

D - Voting

	Not Compliant *	Fully Compliant
(a)		Policy of individual administering authorities on voting rights is clear and transparent, including the justification for not extending voting rights to each body or group represented on main LGPS committees.

All elected members sitting on LGPS Committees have voting rights as a matter of course. It is a policy of the Pension Committee that voting rights are not to be conferred on others attending the Pension Committee meetings as they are not members of the administering authority which has the responsibility in law to administer the Scheme.

E - Training/Facility time/Expenses

	Not Compliant *			Fully Compliant
(a)			In relation to the way in which statutory and related decisions are taken by the administering authority, there is a clear policy on training, facility time and reimbursement of expenses in respect of members involved in the decision-making process	
(b)		Where such a policy exists, it applies equally to all members of committees, sub-committees, advisory panels or any other form of secondary forum		
(c)			The administering authority considers the adoption of annual training plans for committee members and maintains a log of such training.	

The Council partially complies with Principle E – Training/Facility time/Expenses (a)

The relevant rules regarding training, facility time and reimbursement of expenses are those applied generally to Members as part of the Council's Constitution. The policy of the Pension Committee is that when members attend Pension Fund Seminars, meetings and functions etc. the expenses are to be fully paid by the Pension Fund.

The Council partially complies with Principle E (b) No relevant policy exists and so the principle is not applicable

The Council partially complies with principle E(c) as members are encouraged to utilise training opportunities that are shown in the Business Plan for each meeting and a log is kept of all training undertaken. Training sessions are usually run in May and November.

F - Meetings (frequency/quorum)

	Not Compliant *	Fully Compliant
(a)		An administering authority's main committee or committees meet at least quarterly
(b)		An administering authority's secondary committee or panel meet at least twice a year and is synchronised with the dates when the main committee sits
(c)		That an administering authority who does not include lay members in their formal governance arrangements provide a forum outside of those arrangements by which the interests of key stakeholders can be represented.

The Council complies with Principle F – Meetings (c) - As Admitted Bodies are consulted on matters relating to valuation and contributions via an employer forum mechanism.

G - Access

(a)

Union Observers (who are not full members of the main committee) now have access to confidential papers considered by the main committee and have signed confidentiality agreements not to disclose sensitive information they are privy to. The Council operates on a clear principle of keeping such confidential items to a minimum. The Council has no secondary committees or panels.

H - Scope

	Not Compliant *			Fully Compliant	
(a)					Administering authorities
					have taken steps to bring
					wider scheme issues within
					the scope of their
					governance arrangements

The Committee's Terms of Reference include consideration of matters other than those related to investment and these include for example discussions relating to issues concerned with future changes to the LGPS Scheme.

I - Publicity

	Not Compliant *		
(a)		Administering authorities have published details of their governance arrangement in such a way that stakeholders with an interest in the way in which the scheme is governed, can express an interest in wanting to be part of those arrangements.	

The Council has published summary details of the governance arrangements via a general governance statement. The Council's website contains further details of the democratic arrangements applying to the Pension Committee and a summary of the Pension Fund's voting policy is also included amongst those webpages.

Camden Pension Fund London Borough of

Funding Strategy Statement

January 2020



Contents

Fun	Iding Strategy Statement	PAGE
1	Introduction	1
2	Basic Funding issues	4
3	Calculating contributions for individual Employers	9
4	Funding strategy and links to investment strategy	13
5	Statutory reporting and comparison to other LGPS Fundamental	ds 24

Appendices

Appendix A – Regulatory framework	146
Appendix B – Responsibilities of key parties	18
Appendix C – Key risks and controls	20
Appendix D – The calculation of Employer contributions	26
Appendix E – Actuarial assumptions	30
Appendix F – Glossary	34

1 Introduction

1.1 What is this document?

This is the Funding Strategy Statement (FSS) of the London Borough of Camden Pension Fund ("the Fund"), which is administered by the London Borough of Camden, ("the Administering Authority").

It has been prepared by the Administering Authority in collaboration with the Fund's actuary, Hymans Robertson LLP, and after consultation with the Fund's employers and investment adviser. It is effective from 4 March 2020.

1.2 What is the London Borough of Camden Pension Fund?

The Fund is part of the national Local Government Pension Scheme (LGPS). The LGPS was set up by the UK Government to provide retirement and death benefits for local government employees, and those employed in similar or related bodies, across the whole of the UK. The Administering Authority runs the London Borough of Camden Pension Fund, in effect the LGPS for the Camden area, to make sure it:

- receives the proper amount of contributions from employees and employers, and any transfer payments;
- invests the contributions appropriately, with the aim that the Fund's assets grow over time with investment income and capital growth; and
- uses the assets to pay Fund benefits to the members (as and when they retire, for the
 rest of their lives), and to their dependants (as and when members die), as defined in
 the LGPS Regulations. Assets are also used to pay transfer values and administration
 costs.

The roles and responsibilities of the key parties involved in the management of the Fund are summarised in Appendix B.

1.3 Why does the Fund need a Funding Strategy Statement?

Employees' benefits are guaranteed by the LGPS Regulations, and do not change with market values or employer contributions. Investment returns will help pay for some of the benefits, but probably not all, and certainly with no guarantee. Employees' contributions are fixed in those Regulations also, at a level which covers only part of the cost of the benefits.

Therefore, employers need to pay the balance of the cost of delivering the benefits to members and their dependants.

The FSS focuses on how employer liabilities are measured, the pace at which these liabilities are funded, and how employers or pools of employers pay for their own liabilities. This statement sets out how the Administering Authority has balanced the conflicting aims of:

- affordability of employer contributions.
- transparency of processes,
- stability of employers' contributions, and
- prudence in the funding basis.

There are also regulatory requirements for an FSS, as given in Appendix A.

The FSS is a summary of the Fund's approach to funding its liabilities, and this includes reference to the Fund's other policies; it is not an exhaustive statement of policy on all issues. The FSS forms part of a framework which includes:

- the LGPS Regulations;
- the Rates and Adjustments Certificate (confirming employer contribution rates for the next three years) which can be found in an appendix to the formal valuation report;
- the Fund's policies on admissions, cessations and bulk transfers;
- actuarial factors for valuing individual transfers, early retirement costs and the costs of buying added service; and
- the Fund's Statement of Investment Principles / Investment Strategy Statement (see Section 4).

1.4 How does the Fund and this FSS affect me?

This depends who you are:

- a member of the Fund, i.e. a current or former employee, or a dependant: the Fund needs to be sure it is collecting and holding enough money so that your benefits are always paid in full;
- an employer in the Fund (or which is considering joining the Fund): you will want to know how your contributions are calculated from time to time, that these are fair by comparison to other employers in the Fund, in what circumstances you might need to pay more and what happens if you cease to be an employer in the Fund. Note that the FSS applies to all employers participating in the Fund;
- an Elected Member whose council participates in the Fund: you will want to be sure that
 the council balances the need to hold prudent reserves for members' retirement and
 death benefits, with the other competing demands for council money;
- a Council Tax payer: your council seeks to strike the balance above, and also to minimise cross-subsidies between different generations of taxpayers.

1.5 What does the FSS aim to do?

The FSS sets out the objectives of the Fund's funding strategy, such as:

- to ensure the long-term solvency of the Fund, using a prudent long term view. This will ensure that sufficient funds are available to meet all members'/dependants' benefits as they fall due for payment;
- to ensure that employer contribution rates are reasonably stable where appropriate;
- to minimise the long-term cash contributions which employers need to pay to the Fund, by recognising the link between assets and liabilities and adopting an investment strategy which balances risk and return (NB this will also minimise the costs to be borne by Council Tax payers);
- to reflect the different characteristics of different employers in determining contribution rates. This involves the Fund having a clear and transparent funding strategy to demonstrate how each employer can best meet its own liabilities over future years; and

LONDON BOROUGH OF CAMDEN PENSION FUND

HYMANS ROBERTSON LLP

• to use reasonable measures to reduce the risk to other employers and ultimately to the Council Tax payer from an employer defaulting on its pension obligations.

1.6 How do I find my way around this document?

In <u>Section 2</u> there is a brief introduction to some of the main principles behind funding, i.e. deciding how much an employer should contribute to the Fund from time to time.

In <u>Section 3</u> we outline how the Fund calculates the contributions payable by different employers in different situations.

In <u>Section 4</u> we show how the funding strategy is linked with the Fund's investment strategy.

In the Appendices we cover various issues in more detail if you are interested:

- A. the regulatory background, including how and when the FSS is reviewed,
- B. who is responsible for what,
- C. what issues the Fund needs to monitor, and how it manages its risks,
- D. some more details about the actuarial calculations required,
- E. the assumptions which the Fund actuary currently makes about the future,
- F. a glossary explaining the technical terms occasionally used here.

If you have any other queries please contact Nigel Mascarenhas, Head of Treasury & Financial Services in the first instance at e-mail address Nigel.Mascarenhas@camden.gov.uk or on telephone number 0207 974 1904.

2 Basic Funding issues

(More detailed and extensive descriptions are given in Appendix D).

2.1 How does the actuary calculate the required contribution rate?

In essence this is a three-step process:

- Calculate the funding target for that employer, i.e. the estimated amount of assets it should hold in order to be able to pay all its members' benefits. See <u>Appendix E</u> for more details of what assumptions we make to determine that funding target;
- Determine the time horizon over which the employer should aim to achieve that funding target. See the table in 3.3 and Note (c) for more details;
- Calculate the employer contribution rate such that it has at least a given likelihood of achieving that funding target over that time horizon, allowing for various possible economic outcomes over that time horizon. See <u>2.3</u> below, and the table in <u>3.3 Note (e)</u> for more details.

2.2 What is each employer's contribution rate?

This is described in more detail in <u>Appendix D</u>. Employer contributions are normally made up of two elements:

- a) the estimated cost of benefits being built up each year, after deducting the members' own contributions and including an allowance for administration expenses. This is referred to as the "*Primary rate*", and is expressed as a percentage of members' pensionable pay; plus
- b) an adjustment for the difference between the Primary rate above, and the actual contribution the employer needs to pay, referred to as the "Secondary rate". In broad terms, payment of the Secondary rate is in respect of benefits already accrued at the valuation date. The Secondary rate may be expressed as a percentage of pay and/or a monetary amount in each year.

The rates for all employers are shown in the Fund's Rates and Adjustments Certificate, which forms part of the formal Actuarial Valuation Report. Employers' contributions are expressed as minima, with employers able to pay contributions at a higher rate. Account of any higher rate will be taken by the Fund actuary at subsequent valuations, i.e. will be reflected as a credit when next calculating the employer's contributions.

2.3 What different types of employer participate in the Fund?

Historically the LGPS was intended for local authority employees only. However over the years, with the diversification and changes to delivery of local services, many more types and numbers of employers now participate.

In essence, participation in the LGPS is open to public sector employers providing some form of service to the local community. Whilst the majority of members will be local authority employees (and ex-employees), the majority of participating employers are those providing services in place of (or alongside) local authority services: academy schools, contractors, housing associations, charities, etc.

The LGPS Regulations define various types of employer as follows:

Scheduled bodies - councils, and other specified employers such as academies and further education establishments. These must provide access to the LGPS in respect of their employees who are not eligible to join another public sector scheme (such as the Teachers' Pension Scheme). These employers are so-called because they are specified in a schedule to the LGPS Regulations.

It is now possible for Local Education Authority schools to convert to academy status, and for other forms of school (such as Free Schools) to be established under the academies legislation. All such **academies (or Multi Academy Trusts)**, as employers of non-teaching staff, become separate new employers in the Fund. As academies are defined in the LGPS Regulations as "Scheduled Bodies", the Administering Authority has no discretion over whether to admit them to the Fund, and the academy has no discretion whether to continue to allow its non-teaching staff to join the Fund. There has also been guidance issued by the MHCLG regarding the terms of academies' membership in LGPS Funds.

Designating employers - employers such as town and parish councils are able to participate in the LGPS via resolution (and the Fund cannot refuse them entry where the resolution is passed). These employers can designate which of their employees are eligible to join the scheme.

Other employers are able to participate in the Fund via an admission agreement, and are referred to as 'admission bodies'. These employers are generally those with a "community of interest" with another scheme employer – **community admission bodies** ("CAB") or those providing a service on behalf of a scheme employer – **transferee admission bodies** ("TAB"). CABs will include housing associations and charities, TABs will generally be contractors. The Fund is able to set its criteria for participation by these employers and can refuse entry if the requirements as set out in the Fund's admissions policy are not met. (NB The terminology CAB and TAB has been dropped from recent LGPS Regulations, which instead combine both under the single term 'admission bodies'; however, we have retained the old terminology here as we consider it to be helpful in setting funding strategies for these different employers.

2.4 How does the calculated contribution rate vary for different employers? All three steps above are considered when setting contributions (more details are given in Section 3 and Appendix D).

- The **funding target** is based on a set of assumptions about the future, (e.g. investment returns, inflation, pensioners' life expectancies). If an employer is approaching the end of its participation in the Fund then its funding target may be set on a more prudent basis, so that its liabilities are less likely to be spread among other employers after its cessation;
- The **time horizon** required is the period over which the funding target is achieved. A shorter period will lead to higher contributions, and vice versa (all other things being equal). Employers may be given a lower time horizon if they have a less permanent anticipated membership, or do not have tax-raising powers to increase contributions if investment returns under-perform; and
- The **likelihood of achieving** the funding target over that time horizon will be dependent on the Fund's view of the strength of employer covenant and its funding

profile. Where an employer is considered to be weakerthen the required likelihood will be set higher, which in turn will increase the required contributions (and vice versa).

For some employers it may be agreed to pool contributions, see 3.4.

Any costs of non ill-health early retirements must be paid by the employer, see 3.6.

Costs of ill-health early retirements are covered in 3.7 and 3.8.

2.5 How is a funding level calculated?

An employer's "funding level" is defined as the ratio of:

- the market value of the employer's share of assets (see <u>Appendix D</u>, section <u>D5</u>, for further details of how this is calculated), to
- the value placed by the actuary on the benefits built up to date for the employer's employees and ex-employees (the "liabilities"). The Fund actuary agrees with the Administering Authority the assumptions to be used in calculating this value.

If this is less than 100% then it means the employer has a shortfall, which is the employer's "deficit"; if it is more than 100% then the employer is said to be in "surplus". The amount of deficit or shortfall is the difference between the asset value and the liabilities value.

It is important to note that the funding level and deficit/surplus are only measurements at a particular point in time, on a particular set of assumptions about the future. Whilst we recognise that various parties will take an interest in these measures, for most employers the key issue is how likely it is that their contributions will be sufficient to pay for their members' benefits (when added to their existing asset share and anticipated investment returns).

In short, funding levels and deficits are short term high level risk measures, whereas contribution-setting is a longer term issue.

2.6 How does the Fund recognise that contribution levels can affect council and employer service provision, and council tax?

The Administering Authority and the Fund actuary are acutely aware that, all other things being equal, a higher contribution required to be paid to the Fund will mean less cash available for the employer to spend on the provision of services. For instance:

- Higher Pension Fund contributions may result in reduced council spending, which in turn could affect the resources available for council services, and/or greater pressure on council tax levels;
- Contributions which Academies pay to the Fund will therefore not be available to pay for providing education; and
- Other employers will provide various services to the local community, perhaps through housing associations, charitable work, or contracting council services. If they are required to pay more in pension contributions to the LGPS then this may affect their ability to provide the local services at a reasonable cost.

Whilst all this is true, it should also be borne in mind that:

LONDON BOROUGH OF CAMDEN PENSION FUND

HYMANS ROBERTSON LLP

- The Fund provides invaluable financial security to local families, whether to those who
 formerly worked in the service of the local community who have now retired, or to their
 families after their death:
- The Fund must have the assets available to meet these retirement and death benefits, which in turn means that the various employers must each pay their own way. Lower contributions today will mean higher contributions tomorrow: deferring payments does not alter the employer's ultimate obligation to the Fund in respect of its current and former employees;
- Each employer will generally only pay for its own employees and ex-employees (and their dependants), not for those of other employers in the Fund;
- The Fund strives to maintain reasonably stable employer contribution rates where appropriate and possible. However, a recent shift in regulatory focus means that solvency within each generation is considered by the Government to be a higher priority than stability of contribution rates;
- The Fund wishes to avoid the situation where an employer falls so far behind in managing its funding shortfall that its deficit becomes unmanageable in practice: such a situation may lead to employer insolvency and the resulting deficit falling on the other Fund employers. In that situation, those employers' services would in turn suffer as a result;
- Council contributions to the Fund should be at a suitable level, to protect the interests of
 different generations of council tax payers. For instance, underpayment of contributions
 for some years will need to be balanced by overpayment in other years; the council will
 wish to minimise the extent to which council tax payers in one period are in effect
 benefitting at the expense of those paying in a different period.

Overall, therefore, there is clearly a balance to be struck between the Fund's need for maintaining prudent funding levels, and the employers' need to allocate their resources appropriately. The Fund achieves this through various techniques which affect contribution increases to various degrees (see 3.1). In deciding which of these techniques to apply to any given employer, the Administering Authority takes a view on the financial standing of the employer, i.e. its ability to meet its funding commitments and the relevant time horizon.

The Administering Authority will consider a risk assessment of that employer using a knowledge base which is regularly monitored and kept up-to-date. This database will include such information as the type of employer, its membership profile and funding position, any guarantors or security provision, material changes anticipated, etc.

For instance, where the Administering Authority has reasonable confidence that an employer will be able to meet its funding commitments, then the Fund will permit options such as stabilisation (see 3.3 Note (b)), a longer time horizon relative to other employers, and/or a lower likelihood of achieving their funding target. Such options will temporarily produce lower contribution levels than would otherwise have applied. This is permitted in the expectation that the employer will still be able to meet its obligations for many years to come.

On the other hand, where there is doubt that an employer will be able to meet its funding commitments or withstand a significant change in its commitments, then a higher funding target, and/or a shorter time horizon relative to other employers, and/or a higher likelihood of achieving the target may be required.

The Fund actively seeks employer input, including to its funding arrangements, through various means: see Appendix A.

2.7 What approach has the Fund taken to dealing with uncertainty arising from the McCloud court case and its potential impact on the LGPS benefit structure?

• The LGPS benefit structure from 1 April 2014 is currently under review following the Government's loss of the right to appeal the McCloud and other similar court cases. The courts have ruled that the 'transitional protections' awarded to some members of public service pension schemes when the schemes were reformed (on 1 April 2014 in the case of the LGPS) were unlawful on the grounds of age discrimination. At the time of writing, the Ministry of Housing, Communities and Local Government (MHCLG) has not provided any details of changes as a result of the case. However, it is expected that benefits changes will be required and they will likely increase the value of liabilities. At present, the scale and nature of any increase in liabilities are unknown, which limits the ability of the Fund to make an accurate allowance.

The LGPS Scheme Advisory Board (SAB) issued advice to LGPS funds in May 2019. As there was no finalised outcome of the McCloud case by 31 August 2019, the Fund Actuary has acted in line with SAB's advice and valued all member benefits in line with the current LGPS Regulations.

The Fund, in line with the advice in the SAB's note, has considered how to allow for this risk in the setting of employer contribution rates. As the benefit structure changes that will arise from the McCloud judgement are uncertain, the Fund will elect to allow for the potential impact in the assessment of employer contribution rates at the 2019 valuation by increasing the required likelihood of reaching the funding target.

Once the outcome of the McCloud case is known, the Fund will revisit the contribution rates set to ensure they remain appropriate.

The Fund has also considered the McCloud judgement in its approach to cessation valuations. Please see note (j) to table 3.3 for further information.

2.8 When will the next actuarial valuation be?

On 8 May 2019 MHCLG issued a <u>consultation</u> seeking views on (among other things) proposals to amend the LGPS valuation cycle in England and Wales from a three year (triennial) valuation cycle to a four year (quadrennial) valuation cycle.

The Fund intends to carry out its next actuarial valuation in 2022 (3 years after the 2019 valuation date) in line with MHCLG's desired approach in the consultation. The Fund has therefore instructed the Fund Actuary to certify contribution rates for employers for the period 1 April 2020 to 31 March 2023 as part of the 2019 valuation of the Fund.

3 Calculating contributions for individual Employers

3.1 General comments

A key challenge for the Administering Authority is to balance the need for stable, affordable employer contributions with the requirement to take a prudent, longer-term view of funding and ensure the solvency of the Fund. With this in mind, the Fund's three-step process identifies the key issues:

- 1 What is a suitably (but not overly) prudent funding target?
- 2 How long should the employer be permitted to reach that target? This should be realistic but not so long that the funding target is in danger of never actually being achieved.
- What likelihood is required to reach that funding target? This will always be less than 100% as we cannot be certain of the future. Higher likelihood "bars" can be used for employers where the Fund wishes to reduce the risk that the employer ceases leaving a deficit to be picked up by other employers.

These and associated issues are covered in this Section.

The Administering Authority recognises that there may occasionally be particular circumstances affecting individual employers that are not easily managed within the rules and policies set out in the Funding Strategy Statement. Therefore the Administering Authority reserves the right to direct the actuary to adopt alternative funding approaches on a case by case basis for specific employers.

3.2 The effect of paying lower contributions

In limited circumstances the Administering Authority may permit employers to pay contributions at a lower level than is assessed for the employer using the three step process above. At their absolute discretion the Administering Authority may:

- extend the time horizon for targeting full funding;
- adjust the required likelihood of meeting the funding target;
- permit an employer to participate in the Fund's stabilisation mechanisms;
- permit extended phasing in of contribution rises or reductions;
- pool contributions amongst employers with similar characteristics; and/or
- accept some form of security or guarantee in lieu of a higher contribution rate than would otherwise be the case.

Employers which are permitted to use one or more of the above methods will often be paying, for a time, contributions less than required to meet their funding target, over the appropriate time horizon with the required likelihood of success. Such employers should appreciate that:

- their true long term liability (i.e. the actual eventual cost of benefits payable to their employees and ex-employees) is not affected by the pace of paying contributions;
- lower contributions in the short term will result in a lower level of future investment returns on the employer's asset share. Thus, deferring a certain amount of contribution may lead to higher contributions in the long-term; and

LONDON BOROUGH OF CAMDEN PENSION FUND

HYMANS ROBERTSON LLP

• it may take longer to reach their funding target, all other things being equal.

Overleaf (3.3) is a summary of how the main funding policies differ for different types of employer, followed by more detailed notes where necessary.

Section 3.4 onwards deals with various other funding issues which apply to all employers.

3.3 The different approaches used for different employers

3.3 The different approaches used for different employers							
Type of	Scheduled Bodies		Community Admission Bodies		Transferee Admission		
employer			and Designating Employers		Bodies		
Sub-type	Local Authority	Academies	Open to new	Closed to new	(all)		
		(including Free	entrants	entrants			
		Schools)					
Funding Target	Ongoing, participation basis assumes long-term		Ongoing partic	cipation basis, but	Contractor exit basis,		
Basis used	Fund	participation	may move to "gilts basis" - see		assumes fixed contract term		
	(see <u>A</u>	Appendix E)	Note (a)		in the Fund (see Appendix E)		
Primary rate	(see Appendix D – D.2)						
approach							
Stabilised	Yes - see Note (b)	No	No	No	No		
contribution							
rate?							
Maximum time	20 years	17 years	15 years	Expected future	Outstanding contract term		
horizon – Note				working lifetime			
<u>(c)</u>				of active			
				members			
Secondary rate	Monetary amount	% of payroll	% of payroll	Monetary amount	% of payroll		
– <u>Note (d)</u>							
Treatment of	Covered by	Preferred approach: contributions kept at Primary rate. Reduce contributions by					
surplus	stabilisation	However, reductions may be permitted by the Admin. Authority spreading the surplus					
	arrangement			the remaining contract term			
Likelihood of	The fund has carried out an employer risk profiling exercise and an appropriate level of probability for achieving target						
achieving	has been attributed to each employer according to that profile. The probability levels applied are 55, 70%, 75%, or						
target - Note	80%.						
<u>(e)</u>				,			
Phasing of	Covered by	3 years	3 years	3 years	None		
contribution	stabilisation						
changes	arrangement						

Review of rates - Note (f)	Administering Autho and the level of	Particularly reviewed in last 3 years of contract		
New employer	n/a	Note (g)	Note (h)	Notes (h) & (i)
Cessation of participation: exit debtcredit payable	Cessation is assumed not to be generally possible, as Scheduled Bodies are legally obliged to participate in the LGPS. In the rare event of cessation occurring (machinery of Government changes for example), the cessation calculation principles applied would be as per Note (j).		Can be ceased subject to terms of admission agreement. Exit debt/credit will be calculated on a basis appropriate to the circumstances of cessation – see Note (j).	Participation is assumed to expire at the end of the contract. Cessation debt/credit calculated on the contractor exit ongoing basis, unless admission terminated early in which case gilts cessation basis is used.

^{*} Where the Administering Authority recognises a fixed contribution rate agreement between a letting authority and a contractor, the certified employer contribution rate will be derived in line with the methodology specified in the risk sharing agreement. Additionally, in these cases, upon cessation the contractor's assets and liabilities will transfer back to the letting employer with no crystallisation of any deficit or surplus. Further detail on fixed contribution rate agreements is set out in _.



APPENDIX 3 – FUNDING STRATEGY STATEMENT

Note (a) (Gilts exit basis for CABs and Designating Employers closed to new entrants)

In the circumstances where:

- the employer is a Designating Employer, or an Admission Body but not a Transferee Admission Body, and
- the employer has no guarantor, and
- the admission agreement is likely to terminate, or the employer is likely to lose its last active member, within a timeframe considered appropriate by the Administering Authority to prompt a change in funding,

the Administering Authority may set a higher funding target (e.g. based on the return from long-term gilt yields) by the time the agreement terminates or the last active member leaves, in order to protect other employers in the Fund. This policy will increase regular contributions and reduce, but not entirely eliminate, the possibility of a final deficit payment being required from or a surplus payment being made to the employer when a cessation valuation is carried out.

The Administering Authority also reserves the right to adopt the above approach in respect of those Designating Employers and Admission Bodies with no guarantor, where the strength of covenant is considered to be weak but there is no immediate expectation that the admission agreement will cease or the Designating Employer alters its designation.

Note (b) (Stabilisation)

Stabilisation is a mechanism where employer contribution rate variations from year to year are kept within a pre-determined range, thus allowing those employers' rates to be relatively stable. In the interests of stability and affordability of employer contributions, the Administering Authority, on the advice of the Fund Actuary, believes that stabilising contributions can still be viewed as a prudent longer-term approach. However, employers whose contribution rates have been "stabilised" (and may therefore be paying less than their theoretical contribution rate) should be aware of the risks of this approach and should consider making additional payments to the Fund if possible.

This stabilisation mechanism allows short term investment market volatility to be managed so as not to cause volatility in employer contribution rates, on the basis that a long term view can be taken on net cash inflow, investment returns and strength of employer covenant.

The current stabilisation mechanism applies if:

- the employer satisfies the eligibility criteria set by the Administering Authority (currently this only applies to the London Borough of Camden as the principal employer) and;
- there are no material events which cause the employer to become ineligible, e.g. significant reductions in active membership (due to outsourcing or redundancies), or changes in the nature of the employer (perhaps due to Government restructuring), or changes in the security of the employer.

On the basis of extensive modelling carried out for the 2019 valuation exercise (see <u>Section 4</u>), the stabilised Council contributions will increase by 1% of payroll for each of the three years from 1 April 2020 ending 31 March 2023



APPENDIX 3 – FUNDING STRATEGY STATEMENT

The stabilisation criteria and limits will be reviewed at the next formal valuation. However the Administering Authority reserves the right to review the stabilisation criteria and limits at any time before then, on the basis of membership and/or employer changes as described above.

Note (c) (Maximum time horizon)

The maximum time horizon starts at the commencement of the revised contribution rate (1 April 2020 for the 2019 valuation). The Administering Authority would normally expect the same period to be used at successive triennial valuations, but would reserve the right to propose alternative time horizons, for example where there were no new entrants.

Note (d) (Secondary rate)

For employers where stabilisation is not being applied, the Secondary contribution rate for each employer covering the period until the next formal valuation will often be set as a percentage of salaries. However, the Administering Authority reserves the right to amend these rates between formal valuations and/or to require these payments in monetary terms instead, for instance where:

- the employer is relatively mature, i.e. has a large Secondary contribution rate (e.g. above 15% of payroll), or
- there has been a significant reduction in payroll due to outsourcing or redundancy exercises, or
- the employer has closed the Fund to new entrants.

Note (e) (Likelihood of achieving funding target)

Each employer has its funding target calculated, and a relevant time horizon over which to reach that target. Contributions are set such that, combined with the employer's current asset share and anticipated market movements over the time horizon, the funding target is achieved with a given minimum likelihood. A higher required likelihood bar will give rise to higher required contributions, and vice versa.

The way in which contributions are set using these three steps, and relevant economic projections, is described in further detail in Appendix D.

Different likelihoods are set for different employers depending on their nature and circumstances: in broad terms, a higher likelihood will apply due to one or more of the following:

- the Fund believes the employer poses a greater funding risk than other employers,
- the employer does not have tax-raising powers;
- the employer does not have a guarantor or other sufficient security backing its funding position; and/or
- the employer is likely to cease participation in the Fund in the short or medium term.



APPENDIX 3 – FUNDING STRATEGY STATEMENT

Note (f) (Regular Reviews)

Such reviews may be triggered by significant events including but not limited to: significant reductions in payroll, altered employer circumstances, Government restructuring affecting the employer's business, or failure to pay contributions or arrange appropriate security as required by the Administering Authority.

The result of a review may be to require increased contributions (by strengthening the actuarial assumptions adopted and/or moving to monetary levels of deficit recovery contributions), and/or an increased level of security or guarantee.

Note (g) (New Academy conversions)

At the time of writing, there have been no Council schools converting to become academies in the Fund. However, if such a converted academy were to join the Fund then the Fund's policies on academies' funding issues are as follows:

- i. The new academy will be regarded as a separate employer in its own right and will not be pooled with other employers in the Fund. The only exception is where the academy is part of a Multi Academy Trust (MAT) in which case the academy's figures will be calculated as below but can be combined with those of the other academies in the MAT;
- ii. The new academy's past service liabilities on conversion will be calculated based on its active Fund members on the day before conversion. For the avoidance of doubt, these liabilities will include all past service of those members, but will exclude the liabilities relating to any ex-employees of the school who have deferred or pensioner status;
- iii. The new academy will be allocated an initial asset share from the ceding council's assets in the Fund. This asset share will be calculated using the estimated funding position of the ceding council at the date of academy conversion. The share will be based on the active members' funding level, having first allocated assets in the council's share to fully fund deferred and pensioner members. The assets allocated to the academy will be limited if necessary so that its initial funding level is subject to a maximum of 100%. The asset allocation will be based on market conditions and the academy's active Fund membership on the day prior to conversion;
- iv. The new academy's calculated contribution rate will be based on the time horizon and likelihood of achieving funding target outlined for Academies in the table in Section 3.3 above

The Fund's policies on academies are subject to change in the light of any amendments to MHCLG and/or DfE guidance (or removal of the formal guarantee currently provided to academies by the DfE). Any changes will be notified to academies, and will be reflected in a subsequent version of this FSS. In particular, policies (iv) and (v) above will be reconsidered at each valuation.

Note (h) (New Admission Bodies)

With effect from 1 October 2012, the LGPS 2012 Miscellaneous Regulations introduced mandatory new requirements for all Admission Bodies brought into the Fund from that date. Under these Regulations, all new Admission Bodies will be required to provide some form of



security, such as a guarantee from the letting employer, an indemnity or a bond. The security is required to cover some or all of the following:

- the strain cost of any redundancy early retirements resulting from the premature termination of the contract:
- allowance for the risk of asset underperformance;
- allowance for the risk of a greater than expected rise in liabilities;
- allowance for the possible non-payment of employer and member contributions to the Fund; and/or
- the current deficit.

Transferee Admission Bodies: For all TABs, the security must be to the satisfaction of the Administering Authority as well as the letting employer, and will be reassessed on an annual basis. See also Note (i) below.

Community Admission Bodies: The Administering Authority will only consider requests from CABs (or other similar bodies, such as section 75 NHS partnerships) to join the Fund if they are sponsored by a Scheduled Body with tax raising powers, guaranteeing their liabilities and also providing a form of security as above.

The above approaches reduce the risk, to other employers in the Fund, of potentially having to pick up any shortfall in respect of Admission Bodies ceasing with an unpaid deficit.

Note (i) (New Transferee Admission Bodies)

A new TAB usually joins the Fund as a result of the letting/outsourcing of some services from an existing employer (normally a Scheduled Body such as a council or academy) to another organisation (a "contractor"). This involves the TUPE transfer of some staff from the letting employer to the contractor. Consequently, for the duration of the contract, the contractor is a new participating employer in the Fund so that the transferring employees maintain their eligibility for LGPS membership. At the end of the contract the employees revert to the letting employer or to a replacement contractor.

Ordinarily, the TAB would be set up in the Fund as a new employer with responsibility for all the accrued benefits of the transferring employees; in this case, the contractor would usually be assigned an initial asset allocation equal to the past service liability value of the employees' Fund benefits. The quid pro quo is that the contractor is then expected to ensure that its share of the Fund is also fully funded at the end of the contract: see Note (j).

Employers which "outsource" have flexibility in the way that they can deal with the pension risk potentially taken on by the contractor. In particular there are three different routes that such employers may wish to adopt. Clearly as the risk ultimately resides with the employer letting the contract, it is for them to agree the appropriate route with the contractor:

i) Pooling

Under this option the contractor is pooled with the letting employer. In this case, the contractor pays the same rate as the letting employer, which may be under a stabilisation approach.



ii) Letting employer retains pre-contract risks

Under this option the letting employer would retain responsibility for assets and liabilities in respect of service accrued prior to the contract commencement date. The contractor would be responsible for the future liabilities that accrue in respect of transferred staff. The contractor's contribution rate could vary from one valuation to the next. It would be liable for any deficit (or entitled to any surplus) at the end of the contract term in respect of assets and liabilities attributable to service accrued during the contract term.

iii) Fixed contribution rate agreed ("Pass through")

Under this option the contractor pays a fixed contribution rate throughout the participation in the Fund and on cessation does not pay any deficit or receive an exit credit. In other words, the pension risks "pass through" to the letting employer.

The Administering Authority is willing to administer any of the above options as long as the approach is documented in the Admission Agreement as well as the transfer agreement. Alternatively, letting employers and Transferee Admission Bodies may operate any of the above options by entering into a separate Side Agreement. The Administering Authority would not necessarily be a party to this side agreement, but may treat the Admission Agreement as if it incorporates the side agreement terms where this is permitted by legislation or alternatively agreed by all parties.

Any risk sharing agreement should ensure that some element of risk transfers to the contractor where it relates to their decisions and it is unfair to burden the letting employer with that risk. For example the contractor should typically be responsible for pension costs that arise from:

- above average pay increases, including the effect in respect of service prior to contract commencement even if the letting employer takes on responsibility for the latter under (ii) above; and
- redundancy and early retirement decisions.

Note (j) (Admission Bodies Ceasing)

Notwithstanding the provisions of the Admission Agreement, the Administering Authority may consider any of the following as triggers for the cessation of an admission agreement with any type of body:

- Last active member ceasing participation in the Fund (NB recent LGPS Regulation changes mean that the Administering Authority has the discretion to defer taking action for up to three years, so that if the employer acquires one or more active Fund members during that period then cessation is not triggered. The current Fund policy is that this is left as a discretion and may or may not be applied in any given case);
- The insolvency, winding up or liquidation of the Admission Body;
- Any breach by the Admission Body of any of its obligations under the Agreement that they have failed to remedy to the satisfaction of the Fund;



- A failure by the Admission Body to pay any sums due to the Fund within the period required by the Fund; or
- The failure by the Admission Body to renew or adjust the level of the bond or indemnity, or to confirm an appropriate alternative guarantor, as required by the Fund.

On cessation, the Administering Authority will instruct the Fund actuary to carry out a cessation valuation to determine whether there is any deficit or surplus. Where there is a deficit, payment of this amount in full would normally be sought from the Admission Body; where there is a surplus, following the LGPS (Amendment) Regulations 2018 which came into effect on 14th May 2018, this will normally result in an exit credit payment to the Admission Body (unless a risk-sharing arrangement has been put in place – see Note (i) above)..

As discussed in Section 2.7, the LGPS benefit structure from 1 April 2014 is currently under review following the Government's loss of the right to appeal the McCloud and other similar court cases. The Fund has considered how it will reflect the current uncertainty regarding the outcome of this judgement in its approach to cessation valuations. For cessation valuations that are carried out before any changes to the LGPS benefit structure (from 1 April 2014) are confirmed, the Fund's policy is that the actuary will apply an uplift loading to the active and deferred liabilities of the ceasing employer, as an estimate of the possible impact of resulting benefit changes.

The Fund Actuary charges a fee for carrying out an employer's cessation valuation and there will be other Fund administration expenses associated with the cessation, both of which the Fund will recharge to the employer. For the purposes of the cessation valuation, this fee will be treated as an expense incurred by the employer and will be deducted from the employer's cessation surplus or added to the employer's cessation deficit, as appropriate. This process improves administrative efficiency as it reduces the number of transactions required to be made between the employer and the Fund following an employer's cessation.

For non-Transferee Admission Bodies whose participation is voluntarily ended either by themselves or the Fund, or where a cessation event has been triggered, the Administering Authority must look to protect the interests of other ongoing employers. The actuary will therefore adopt an approach which, to the extent reasonably practicable, protects the other employers from the likelihood of any material loss emerging in future:

- (a) Where a guarantor does not exist then, in order to protect other employers in the Fund, the cessation liabilities and final deficit/surplus will normally be calculated using a "gilts exit basis", which is more prudent than the ongoing participation basis. This has no allowance for potential future investment outperformance above gilt yields, and has added allowance for future improvements in life expectancy. This could give rise to significant cessation debts being required.
- (b) Where there is a guarantor for future deficits and contributions, the details of the guarantee will be considered prior to the cessation valuation being carried out. In some cases the guarantor is simply guarantor of last resort and therefore the cessation valuation will be carried out consistently with the approach taken had there been no guarantor in place. Alternatively, where the guarantor is not simply guarantor of last resort, the cessation may be calculated using the ongoing participation basis or contractor exit basis as described in <u>Appendix E</u>;



(c) Again, depending on the nature of the guarantee, it may be possible to simply transfer the former Admission Body's liabilities and assets to the guarantor, without needing to crystallise any deficit or surplus. This approach may be adopted where the employer cannot pay the contributions due, and this is within the terms of the guarantee.

Under (a) and (c), any shortfall would usually be levied on the departing Admission Body as a single lump sum payment. If this is not possible then the Fund may spread the payment subject to there being some security in place for the employer such as a bond indemnity or guarantee.

In the event that the Fund is not able to recover the required payment in full, then the unpaid amounts fall to be shared amongst all of the other employers in the Fund. This may require an immediate revision to the Rates and Adjustments Certificate affecting other employers in the Fund, or instead be reflected in the contribution rates set at the next formal valuation following the cessation date.

As an alternative, where the ceasing Admission Body is continuing in business, the Fund at its absolute discretion reserves the right to enter into an agreement with the ceasing Admission Body. Under this agreement the Fund would accept an appropriate alternative security to be held against any deficit on the gilts exit basis, and would carry out the cessation valuation on the ongoing participation basis: Secondary contributions would be derived from this cessation debt. This approach would be monitored as part of each formal valuation and secondary contributions would be reassessed as required. The Admission body may terminate the agreement only via payment of the outstanding debt assessed on the gils exit basis. Furthermore: the Fund reserves the right to revert to "gilts exit basis" and seek immediate payment of any funding shortfall identified. The Administering Authority may need to seek legal advice in such cases, as the Admission Body would have no contributing members.

For employers that are guaranteed by a guarantor (usually the original employer or letting authority), the Fund's policy at the point of cessation is for the guarantor to subsume the residual assets, liabilities and any surplus or deficit. This is subject to the agreement of all parties involved (i.e. the Fund, the exiting employer and the guarantor) who will need to consider any separate contractual agreements that have been put in place between the exiting employer and the guarantor.

If all parties do not agree, then the surplus will be paid directly to the exiting employer normally within 3 months of cessation (despite any other agreements that may be in place); in maintaining a consistent approach the Fund will seek to recover the deficit from the exiting employer in the first instance although if not possible the deficit will be subsumed by the guarantor; thereafter all remaining assets and liabilities will be subsumed by the outsourcing employer.

3.4 Pooled contributions

From time to time, with the advice of the Actuary, the Administering Authority may set up pools for employers with similar or complementary characteristics. This will always be in line with its broader funding strategy. The current pools in place within the Fund are as follows:

• Schools generally are pooled with the Council. However there may be exceptions for specialist or independent schools.



• Smaller Transferee Admission Bodies may be pooled with the letting employer, provided all parties (particularly the letting employer) agree.

The intention of the pool is to minimise contribution rate volatility which would otherwise occur when members join, leave, take early retirement, receive pay rises markedly different from expectations, etc. Such events can cause large changes in contribution rates for very small employers in particular, unless these are smoothed out for instance by pooling across a number of employers.

On the other hand it should be noted that the employers in the pool will still have their own individual funding positions tracked by the Actuary, so that some employers will be much better funded, and others much more poorly funded, than the pool average. This therefore means that if any given employer was funding on a stand-alone basis, as opposed to being in the pool, then its contribution rate could be much higher or lower than the pool contribution rate.

It should also be noted that, if an employer is considering ceasing from the Fund, its required contributions would be based on its own funding position (rather than the pool average), and the cessation terms would also apply: this would mean potentially very different (and in particular possibly much higher) contributions would be required from the employer in that situation.

Those employers which have been pooled are identified in the Rates and Adjustments Certificate.

Employers who are permitted to enter (or remain in) a pool at the 2019 valuation will not normally be advised of their individual contribution rate unless agreed by the Administering Authority.

Community Admission Bodies that are deemed by the Administering Authority to have closed to new entrants are not usually permitted to participate in a pool.

3.5 Additional flexibility in return for added security

The Administering Authority may permit greater flexibility to the employer's contributions if the employer provides added security to the satisfaction of the Administering Authority.

Such flexibility includes a reduced rate of contribution, an extended time horizon, or permission to join a pool with another body (e.g. the Local Authority).

Such security may include, but is not limited to, a suitable bond, a legally-binding guarantee from an appropriate third party, or security over an employer asset of sufficient value.

The degree of flexibility given may take into account factors such as:

- the extent of the employer's deficit;
- the amount and quality of the security offered;
- the employer's financial security and business plan; and
- whether the admission agreement is likely to be open or closed to new entrants.



3.6 Non ill health early retirement costs

It is assumed that members' benefits are payable from the earliest age that the employee could retire without incurring a reduction to their benefit (and without requiring their employer's consent to retire). (**NB** the relevant age may be different for different periods of service, following the benefit changes from April 2008 and April 2014). Employers are required to pay additional contributions ('strain') wherever an employee retires before attaining this age. The actuary's funding basis makes no allowance for premature retirement except on grounds of ill-health.

With the agreement of the Administering Authority the payment can be spread as follows:

Council - up to 5 years

Community Admission Bodies and Designating Employers - up to 3 years

Academies - up to 3 years

Transferee Admission Bodies

- payable immediately.

3.7 III health early retirement costs

In the event of a member's early retirement on the grounds of ill-health, a funding strain will usually arise, which can be very large. Such strains are currently met by each employer, although individual employers may elect to take external insurance (see 3.8 below).

To mitigate this risk, individual employers may elect to use external insurance, which has been made available by the Fund (see 3.8 below).

3.8 External III health insurance

If an employer provides satisfactory evidence to the Administering Authority of a current external insurance policy covering ill health early retirement strains, then the employer's contribution to the Fund each year is reduced by the amount of that year's insurance premium, so that the total contribution is unchanged.

The employer must keep the Administering Authority notified of any changes in the insurance policy's coverage or premium terms, or if the policy is ceased.

Each employer may elect to use external insurance which has been made available by the Fund. Employers can request details from the Fund.

If an employer provides satisfactory evidence to the Administering Authority of putting in place an external insurance policy covering ill health early retirement strains, then:

- the employer's contribution rate to the Fund each year is reduced by the amount of that year's insurance premium rate, and
- there is no need for monitoring of ill health allowances versus experience (as typically required for some employers).

When an active member retires on ill health early retirement the claim amount will be paid directly from the insurer to the insured employer. This amount should then be paid to the Fund to allow the employer's asset share to be credited.



The employer must keep the Administering Authority notified of any changes in the insurance policy's coverage or premium terms, or if the policy is ceased.

3.9 Employers with no remaining active members

In general an employer ceasing in the Fund, due to the departure of the last active member, will pay a cessation debt or receive an exit credit on an appropriate basis (see 3.3, Note (j)) and consequently have no further obligation to the Fund. Thereafter it is expected that one of two situations will eventually arise:

- a) The employer's asset share runs out before all its ex-employees' benefits have been paid. In this situation the other Fund employers will be required to contribute to pay all remaining benefits: this will be done by the Fund actuary apportioning the remaining liabilities on a pro-rata basis at successive formal valuations;
- b) The last ex-employee or dependant dies before the employer's asset share has been fully utilised. In this situation the remaining assets would be apportioned pro-rata by the Fund's actuary to the other Fund.
- c) In exceptional circumstances the Fund may permit an employer with no remaining active members and a cessation deficit to continue contributing to the Fund. This would require the provision of a suitable security or guarantee, as well as a written ongoing commitment to fund the remainder of the employer's obligations over an appropriate period. The Fund would reserve the right to invoke the cessation requirements in the future, however. The Administering Authority may need to seek legal advice in such cases, as the employer would have no contributing members.

3.10 Policies on bulk transfers

The Fund may occasionally deal with bulk transfer payments into, out of and within the Fund. Each case will be treated on its own merits, but in general:

- The Fund will not pay bulk transfers greater than the lesser of (a) the asset share of the transferring employer in the Fund, and (b) the value of the past service liabilities of the transferring members;
- The Fund will not grant added benefits to members bringing in entitlements from another Fund unless the asset transfer is sufficient to meet the added liabilities; and
- The Fund may permit shortfalls to arise on bulk transfers if the Fund employer has suitable strength of covenant and commits to meeting that shortfall in an appropriate period. This may require the employer's Fund contributions to increase between valuations.



4 Funding strategy and links to investment strategy

4.1 What is the Fund's investment strategy?

The Fund has built up assets over the years, and continues to receive contribution and other income. All of this must be invested in a suitable manner, which is the investment strategy.

Investment strategy is set by the Administering Authority, after consultation with the employers and after taking investment advice. The precise mix, manager make up and target returns are set out in the Investment Strategy Statement which is available to members and employers.

The investment strategy is set for the long-term, but is reviewed from time to time. Normally a full review is carried out as part of each actuarial valuation, and is kept under review annually between actuarial valuations to ensure that it remains appropriate to the Fund's liability profile.

The same investment strategy is currently followed for all employers.

4.2 What is the link between funding strategy and investment strategy?

The Fund must be able to meet all benefit payments as and when they fall due. These payments will be met by contributions (resulting from the funding strategy) or asset returns and income (resulting from the investment strategy). To the extent that investment returns or income fall short, then higher cash contributions are required from employers, and vice versa

Therefore, the funding and investment strategies are inextricably linked.

4.3 How does the funding strategy reflect the Fund's investment strategy?

In the opinion of the Fund actuary, the current funding policy is consistent with the current investment strategy of the Fund. The actuary's assumptions for future investment returns (described further in Appendix E) are based on the current benchmark investment strategy of the Fund. The future investment return assumptions underlying each of the fund's three funding bases include a margin for prudence, and are therefore also considered to be consistent with the requirement to take a "prudent longer-term view" of the funding of liabilities as required by the UK Government (see Appendix A1).

In the short term – such as the three yearly assessments at formal valuations – there is the scope for considerable volatility in asset values. ,. However, the actuary takes a long term view when assessing employer contribution rates and the contribution rate setting methodology takes into account this potential variability

The Fund does not hold a contingency reserve to protect it against the volatility of equity investments.

4.4 Does the Fund monitor its overall funding position?

The Administering Authority monitors the relative funding position, i.e. changes in the relationship between asset values and the liabilities value, triennially. It reports this to the regular Pensions Committee meetings, with these papers being made public on the Committee's website.



5 Statutory reporting and comparison to other LGPS Funds

5.1 Purpose

Under Section 13(4)(c) of the Public Service Pensions Act 2013 ("Section 13"), the Government Actuary's Department must, following each triennial actuarial valuation, report to the Ministry of Housing, Communities & Local Government (MHCLG) on each of the LGPS Funds in England & Wales. This report will cover whether, for each Fund, the rate of employer contributions are set at an appropriate level to ensure both the solvency and the long term cost efficiency of the Fund.

This additional MHCLG oversight may have an impact on the strategy for setting contribution rates at future valuations.

5.2 Solvency

For the purposes of Section 13, the rate of employer contributions shall be deemed to have been set at an appropriate level to ensure solvency if:

- (a) the rate of employer contributions is set to target a funding level for the Fund of 100%, over an appropriate time period and using appropriate actuarial assumptions (where appropriateness is considered in both absolute and relative terms in comparison with other funds); and either
- (b) employers collectively have the financial capacity to increase employer contributions, and/or the Fund is able to realise contingent assets should future circumstances require, in order to continue to target a funding level of 100%; or
- (c) there is an appropriate plan in place should there be, or if there is expected in future to be, a material reduction in the capacity of fund employers to increase contributions as might be needed.

5.3 Long Term Cost Efficiency

The rate of employer contributions shall be deemed to have been set at an appropriate level to ensure long term cost efficiency if:

- i. the rate of employer contributions is sufficient to make provision for the cost of current benefit accrual.
- ii. with an appropriate adjustment to that rate for any surplus or deficit in the Fund.

In assessing whether the above condition is met, MHCLG may have regard to various absolute and relative considerations. A relative consideration is primarily concerned with comparing LGPS pension funds with other LGPS pension funds. An absolute consideration is primarily concerned with comparing Funds with a given objective benchmark.

Relative considerations include:

- 1. the implied deficit recovery period; and
- 2. the investment return required to achieve full funding after 20 years.



Absolute considerations include:

- 1. the extent to which the contributions payable are sufficient to cover the cost of current benefit accrual and the interest cost on any deficit;
- 2. how the required investment return under "relative considerations" above compares to the estimated future return being targeted by the Fund's current investment strategy;
- 3. the extent to which contributions actually paid have been in line with the expected contributions based on the extant rates and adjustment certificate; and
- 4. the extent to which any new deficit recovery plan can be directly reconciled with, and can be demonstrated to be a continuation of, any previous deficit recovery plan, after allowing for actual Fund experience.

MHCLG may assess and compare these metrics on a suitable standardised market-related basis, for example where the local funds' actuarial bases do not make comparisons straightforward.



Appendix A – Regulatory framework

A1 Why does the Fund need an FSS?

The Ministry of Housing, Communities and Local Government (MHCLG) has stated that the purpose of the FSS is:

- "to establish a **clear and transparent fund-specific strategy** which will identify how employers' pension liabilities are best met going forward;
- to support the regulatory framework to maintain as nearly constant employer contribution rates as possible; and
- to take a **prudent longer-term view** of funding those liabilities."

These objectives are desirable individually, but may be mutually conflicting.

The requirement to maintain and publish a FSS is contained in LGPS Regulations which are updated from time to time. In publishing the FSS the Administering Authority has to have regard to any guidance published by Chartered Institute of Public Finance and Accountancy (CIPFA) (most recently in 2016) and to its Statement of Investment Principles / Investment Strategy Statement.

This is the framework within which the Fund's actuary carries out triennial valuations to set employers' contributions and provides recommendations to the Administering Authority when other funding decisions are required, such as when employers join or leave the Fund. The FSS applies to all employers participating in the Fund.

A2 Does the Administering Authority consult anyone on the FSS?

Yes. This is required by LGPS Regulations. It is covered in more detail by the most recent CIPFA guidance, which states that the FSS must first be subject to "consultation with such persons as the authority considers appropriate", and should include "a meaningful dialogue at officer and elected member level with council tax raising authorities and with corresponding representatives of other participating employers".

In practice, for the Fund, the consultation process for this FSS was as follows:

- a) There was an Employers Forum on 31 October 2019 at which questions regarding the Fund's funding strategy could be raised and answered;
- b) A revised version of the FSS was issued to all participating employers in February 2020 for comment;
- c) Comments were requested by 28 February 2020;
- d) A draft version of the FSS was presented to the Pensions Committee on 3 March 2020, with Admitted Bodies' attention being drawn to the Meeting papers at that time;
- e) Following the end of the consultation period and Pension Committee the FSS was updated where required and then published, in March 2020.[.



A3 How is the FSS published?

The FSS is made available through the following routes:

- Published on the website, at http://www.camden.gov.uk/ccm/content/council-and-democracy/publications-and-finances/pensions/pension-fund-investment.en
- A copy sent by e-mail to each participating employer in the Fund;
- A full copy included in the annual report of the Fund;
- · Copies sent to independent advisers;
- Copies made available on request.

A4 How often is the FSS reviewed?

The FSS is reviewed in detail at least every three years as part of the triennial valuation (which may move to every four years in future – see Section 2.8).

It is possible that (usually slight) amendments may be needed within the three year period. These would be needed to reflect any regulatory changes, or alterations to the way the Fund operates (e.g. to accommodate a new class of employer). Any such amendments would be consulted upon as appropriate:

- trivial amendments would be simply notified at the next round of employer communications.
- amendments affecting only one class of employer would be consulted with those employers,
- other more significant amendments would be subject to full consultation.

In any event, changes to the FSS would need agreement by the Pensions Committee and would be included in the relevant Committee Meeting minutes.

A5 How does the FSS fit into other Fund documents?

The FSS is a summary of the Fund's approach to funding liabilities. It is not an exhaustive statement of policy on all issues, for example there are a number of separate statements published by the Fund including the Investment Strategy Statement, Governance Strategy and Communications Strategy. In addition, the Fund publishes an Annual Report and Accounts with up to date information on the Fund.

These documents can be found on the web at http://www.camden.gov.uk/ccm/content/council-and-democracy/publications-and-finances/pensions/pension-fund-investment.en.



Appendix B – Responsibilities of key parties

The efficient and effective operation of the Fund needs various parties to each play their part.

B1 The Administering Authority should:-

- operate the Fund as per the LGPS Regulations;
- effectively manage any potential conflicts of interest arising from its dual role as Administering Authority and a Fund employer;
- collect employer and employee contributions, and investment income and other amounts due to the Fund;
- ensure that cash is available to meet benefit payments as and when they fall due;
- pay from the Fund the relevant benefits and entitlements that are due;
- invest surplus monies (i.e. contributions and other income which are not immediately needed to pay benefits) in accordance with the Fund's Investment Strategy Statement (ISS) and LGPS Regulations;
- communicate appropriately with employers so that they fully understand their obligations to the Fund;
- take appropriate measures to safeguard the Fund against the consequences of employer default;
- manage the valuation process in consultation with the Fund's actuary;
- provide data and information as required by the Government Actuary's Department to carry out their statutory obligations (see <u>Section 5</u>);
- prepare and maintain a FSS and a ISS, after consultation;
- notify the Fund's actuary of material changes which could affect funding (this is covered in a separate agreement with the actuary); and
- monitor all aspects of the fund's performance and funding and amend the FSS and ISS as necessary and appropriate.

B2 The Individual Employer should:-

- deduct contributions from employees' pay correctly;
- pay all contributions, including their own as determined by the actuary, promptly by the due date;
- have a policy and exercise discretions within the regulatory framework;
- make additional contributions in accordance with agreed arrangements in respect of, for example, augmentation of scheme benefits, early retirement strain; and
- notify the Administering Authority promptly of all changes to its circumstances, prospects or membership, which could affect future funding.

B3 The Fund Actuary should:-

prepare valuations, including the setting of employers' contribution rates. This will
involve agreeing assumptions with the Administering Authority, having regard to the
FSS and LGPS Regulations, and targeting each employer's solvency appropriately;



- provide data and information as required by the Government Actuary's Department to carry out their statutory obligations (see <u>Section 5</u>);
- provide advice relating to new employers in the Fund, including the level and type of bonds or other forms of security (and the monitoring of these);
- prepare advice and calculations in connection with bulk transfers and individual benefitrelated matters;
- assist the Administering Authority in considering possible changes to employer contributions between formal valuations, where circumstances suggest this may be necessary;
- advise on the termination of employers' participation in the Fund; and
- fully reflect actuarial professional guidance and requirements in the advice given to the Administering Authority.

B4 Other parties:-

- investment advisers (either internal or external) should ensure the Fund's ISS remains appropriate, and consistent with this FSS;
- investment managers, custodians and bankers should all play their part in the effective investment (and dis-investment) of Fund assets, in line with the ISS;
- auditors should comply with their auditing standards, ensure Fund compliance with all requirements, monitor and advise on fraud detection, and sign off annual reports and financial statements as required;
- governance advisers may be appointed to advise the Administering Authority on efficient processes and working methods in managing the Fund;
- legal advisers (either internal or external) should ensure the Fund's operation and management remains fully compliant with all regulations and broader local government requirements, including the Administering Authority's own procedures;
- MHCLG (assisted by the Government Actuary's Department) and the Scheme Advisory Board, should work with LGPS Funds to meet Section 13 requirements.



Appendix C – Key risks and controls

C1 Types of risk

The Administering Authority has an active risk management programme in place. The measures that it has in place to control key risks are summarised below under the following headings:

- financial;
- demographic;
- regulatory; and
- governance.

C2 Financial risks

Risk	Summary of Control Mechanisms			
Fund assets fail to deliver returns in line with the anticipated returns underpinning the valuation of liabilities	Only anticipate long-term returns on a relatively prudent basis to reduce risk of under-performing.			
and contribution rates over the long-term.	Assets invested on the basis of specialist advice, in a suitably diversified manner across asset classes, geographies, managers, etc.			
	Analyse progress at three yearly valuations for all employers.			
	Inter-valuation roll-forward of liabilities between valuations at whole Fund level.			
Inappropriate long-term investment strategy.	Overall investment strategy options considered as an integral part of the funding strategy. Used asset liability modelling to measure 4 key outcomes.			
	Chosen option considered to provide the best balance.			
Active investment manager under- performance relative to benchmark.	Quarterly investment monitoring analyses market performance and active managers relative to their index benchmark.			
Pay and price inflation significantly more than anticipated.	The focus of the actuarial valuation process is on real returns on assets, net of price and pay increases.			
	Inter-valuation monitoring, as above, gives early warning.			



Risk	Summary of Control Mechanisms
	Some investment in bonds also helps to mitigate this risk.
	Employers pay for their own salary awards and should be mindful of the geared effect on pension liabilities of any bias in pensionable pay rises towards longer-serving employees.
Effect of possible increase in employer's contribution rate on service delivery and admission/scheduled bodies	An explicit stabilisation mechanism has been agreed as part of the funding strategy. Other measures are also in place to limit sudden increases in contributions.
Orphaned employers give rise to added costs for the Fund	The Fund seeks a cessation debt (or security/guarantor) to minimise the risk of this happening in the future.
	If it occurs, the Actuary calculates the added cost spread pro-rata among all employers – (see <u>3.9</u>).
Liquidity issues posed by significant cessations posed by employers in surplus funding position	Careful monitoring of funding levels at formal valuations, and allowing contribution holidays where appropriate to ensure employers do not generate significant surplus positions
	Ensuring that the Fund's investment strategy allows for a significant proportion of liquid investments and asset classes
Effect of possible asset underperformance as a result of climate change	The impact of climate change on long term funding has been modelled and considered as part of the formal 2019 actuarial valuation.

C3 Demographic risks

Risk	Summary of Control Mechanisms
Pensioners living longer, thus increasing cost to Fund.	Set mortality assumptions with some allowance for future increases in life expectancy.
	The Fund Actuary has direct access to the experience of over 50 LGPS funds which allows early identification of changes in life expectancy that might in turn affect the assumptions underpinning the valuation.



Risk	Summary of Control Mechanisms
Maturing Fund – i.e. proportion of actively contributing employees declines relative to retired employees.	Continue to monitor at each valuation, consider seeking monetary amounts rather than % of pay and consider alternative investment strategies.
Deteriorating patterns of early retirements	Employers are charged the extra cost of non ill-health retirements following each individual decision.
	Employer ill health retirement experience is monitored, and insurance is an option.
Reductions in payroll causing insufficient deficit recovery payments	In many cases this may not be sufficient cause for concern, and will in effect be caught at the next formal valuation. However, there are protections where there is concern, as follows:
	Employers in the stabilisation mechanism may be brought out of that mechanism to permit appropriate contribution increases (see Note (b) to 3.3).
	For other employers, review of contributions is permitted in general between valuations (see Note (f) to 3.3) and may require a move in deficit contributions from a percentage of payroll to fixed monetary amounts.



C4 Regulatory risks

Risk	Summary of Control Mechanisms
Changes to national pension requirements and/or HMRC rules e.g. changes arising from public sector pensions reform.	The Administering Authority considers all consultation papers issued by the Government and comments where appropriate.
	The Administering Authority is monitoring the progress on the McCloud court case and will consider an interim valuation or other appropriate action once more information is known. The government's long term preferred solution to GMP indexation and equalisation - conversion of GMPs to scheme benefits - was built into the 2019 valuation.
Time, cost and/or reputational risks associated with any MHCLG intervention triggered by the Section 13 analysis (see <u>Section 5</u>).	Take advice from Fund Actuary on position of Fund as at prior valuation, and consideration of proposed valuation approach relative to anticipated Section 13 analysis.
Changes by Government to particular employer participation in LGPS Funds, leading to impacts on funding and/or investment strategies.	The Administering Authority considers all consultation papers issued by the Government and comments where appropriate.
	Take advice from Fund Actuary on impact of changes on the Fund and amend strategy as appropriate.

C5 Governance risks

Risk	Summary of Control Mechanisms
Administering Authority unaware of structural changes in an employer's membership (e.g. large fall in employee members, large number of retirements) or not advised of an employer closing to new entrants.	The Administering Authority has a close relationship with employing bodies and communicates required standards e.g. for submission of data. The Actuary may revise the rates and Adjustments certificate to increase an employer's contributions between triennial valuations Deficit contributions may be expressed as monetary amounts.



Risk	Summary of Control Mechanisms
Actuarial or investment advice is not sought, or is not heeded, or proves to be insufficient in some way	The Administering Authority maintains close contact with its specialist advisers.
be insufficient in some way	Advice is delivered via formal meetings involving Elected Members, and recorded appropriately.
	Actuarial advice is subject to professional requirements such as peer review.
Administering Authority failing to commission the Fund Actuary to carry out a termination valuation for a departing Admission Body.	The Administering Authority requires employers with Best Value contractors to inform it of forthcoming changes.
departing Admission Body.	Community Admission Bodies' memberships are monitored and, if active membership decreases, steps will be taken.
An employer ceasing to exist with insufficient funding or adequacy of a bond.	The Administering Authority believes that it would normally be too late to address the position if it was left to the time of departure.
	The risk is mitigated by:
	Seeking a funding guarantee from another scheme employer, or external body, where-ever possible (see Notes (h) and (i) to 3.3).
	Alerting the prospective employer to its obligations and encouraging it to take independent actuarial advice.
	Vetting prospective employers before admission.
	Where permitted under the regulations requiring a bond to protect the Fund from various risks.
	Requiring new Community Admission Bodies to have a guarantor.
	Reviewing bond or guarantor arrangements at regular intervals (see Note (f) to 3.3).
	Reviewing contributions well ahead of cessation if thought appropriate (see Note (a) to 3.3).



Risk	Summary of Control Mechanisms	
An employer ceasing to exist resulting in an exit credit being payable	The Administering Authority regularly monitors admission bodies coming up to cessation	
	The Administering Authority invests in liquid assets to ensure that exit credits can be paid when required.	



Appendix D – The calculation of Employer contributions

In <u>Section 2</u> there was a broad description of the way in which contribution rates are calculated. This Appendix considers these calculations in much more detail.

As discussed in <u>Section 2</u>, the actuary calculates the required contribution rate for each employer using a three-step process:

- Calculate the funding target for that employer, i.e. the estimated amount of assets it should hold in order to be able to pay all its members' benefits. See <u>Appendix E</u> for more details of what assumptions we make to determine that funding target;
- Determine the time horizon over which the employer should aim to achieve that funding target. See the table in 3.3 and Note (c) for more details;
- Calculate the employer contribution rate such that it has at least a given likelihood of achieving that funding target over that time horizon, allowing for various possible economic outcomes over that time horizon. See the table in 3.3 Note (e) for more details.

The calculations involve actuarial assumptions about future experience, and these are described in detail in Appendix E.

D1 What is the difference between calculations across the whole Fund and calculations for an individual employer?

Employer contributions are normally made up of two elements:

- a) the estimated cost of ongoing benefits being accrued, referred to as the "Primary contribution rate" (see <u>D2</u> below); plus
- b) an adjustment for the difference between the Primary rate above, and the actual contribution the employer needs to pay, referred to as the "Secondary contribution rate" (see <u>D3</u> below).

The contribution rate for each employer is measured as above, appropriate for each employer's assets, liabilities and membership. The whole Fund position, including that used in reporting to MHCLG (see section 5), is calculated in effect as the sum of all the individual employer rates. MHCLG currently only regulates at whole Fund level, without monitoring individual employer positions.

D2 How is the Primary contribution rate calculated?

The Primary element of the employer contribution rate is calculated with the aim that these contributions will meet benefit payments in respect of members' **future** service in the Fund. This is based upon the cost (in excess of members' contributions) of the benefits which employee members earn from their service each year.

The Primary rate is calculated separately for all the employers, although employers within a pool will pay the contribution rate applicable to the pool as a whole. The Primary rate is calculated such that it is projected to:

1. meet the required funding target for all future years' accrual of benefits*, excluding any accrued assets,



- 2. within the determined time horizon (see note 3.3 Note (c) for further details).
- 3. with a sufficiently highlikelihood, as set by the Fund's strategy for the category of employer (see 3.3 Note (e) for further details).
- * The projection is for the current active membership where the employer no longer admits new entrants, or additionally allows for new entrants where this is appropriate.

The projections are carried out using an economic modeller (the "Economic Scenario Service") developed by the Fund's actuary Hymans Robertson: this allows for a wide range of outcomes as regards key factors such as asset returns (based on the Fund's investment strategy), inflation, and bond yields. Further information about this model is included in Appendix E. The measured contributions are calculated such that the proportion of outcomes meeting the employer's funding target (at the end of the time horizon) is equal to the required likelihood.

The approach includes expenses of administration to the extent that they are borne by the Fund, and includes allowances for benefits payable on death in service and on ill health retirement.

D3 How is the Secondary contribution rate calculated?

The Fund aims for the employer to have assets sufficient to meet 100% of its accrued liabilities at the end of its funding time horizon based on the employer's funding target assumptions (see Appendix E).

The Secondary rate is calculated as the balance over and above the Primary rate, such that the total contribution rate is projected to:

- meet the required funding target relating to combined past and future service benefit accrual, including accrued asset share (see D5 below)
- at the end of the determined time horizon (see 3.3 Note (c) for further details)
- with a sufficiently high likelihood, as set by the Fund's strategy for the category of employer (see 3.3 Note (e) for further details).

The projections are carried out using an economic modeller (the "Economic Scenario Service") developed by the Fund Actuary Hymans Robertson: this allows for a wide range of outcomes as regards key factors such as asset returns (based on the Fund's investment strategy), inflation, and bond yields. Further information about this model is included in Appendix E. The measured contributions are calculated such that the proportion of outcomes meeting the employer's funding target (at the end of the time horizon) is equal to the required likelihood.

D4 What affects a given employer's valuation results?

The results of these calculations for a given individual employer will be affected by:

- 1. past contributions relative to the cost of accruals of benefits;
- 2. different liability profiles of employers (e.g. mix of members by age, gender, service vs. salary);



- 3. the effect of any differences in the funding target, i.e. the valuation basis used to value the employer's liabilities at the end of the time horizon;
- 4. any different time horizons;
- 5. the difference between actual and assumed rises in pensionable pay;
- 6. the difference between actual and assumed increases to pensions in payment and deferred pensions;
- 7. the difference between actual and assumed retirements on grounds of ill-health from active status;
- 8. the difference between actual and assumed amounts of pension ceasing on death;
- 9. the additional costs of any non ill-health retirements relative to any extra payments made; and/or
- 10. differences in the required likelihood of achieving the funding target.

D5 How is each employer's asset share calculated?

The Administering Authority does not operate separate bank accounts or investment mandates for each employer. Therefore it cannot account for each employer's assets separately. Instead, the Fund Actuary must apportion the assets of the whole Fund between the individual employers. There are broadly two ways to do this:

- 1) A technique known as "analysis of surplus" in which the Fund actuary estimates the surplus/deficit of an employer at the current valuation date by analysing movements in the surplus/deficit from the previous actuarial valuation date. The estimated surplus/deficit is compared to the employer's liability value to calculate the employer's asset value. The actuary will quantify the impact of investment, membership and other experience to analyse the movement in the surplus/deficit. This technique makes a number of simplifying assumptions due to the unavailability of certain items of information. This leads to a balancing, or miscellaneous, item in the analysis of surplus, which is split between employers in proportion to their asset shares.
- 2) A 'cashflow approach' in which an employer's assets are tracked over time allowing for cashflows paid in (contributions, transfers in etc.), cashflows paid out (benefit payments, transfers out etc.) and investment returns on the employer's assets.

Until 31 March [2016] the Administering Authority used the 'analysis of surplus' approach to apportion the Fund's assets between individual employers.

Since then, the Fund has adopted a cashflow approach for tracking individual employer assets.

The Fund Actuary tracks employer assets on an annual basis. Starting with each employer's assets from the previous year end, cashflows paid in/out and investment returns achieved on the Fund's assets over the course of the year are added to calculate an asset value at the year end. The approach has some simplifying assumptions in that all cashflows and investment returns are assumed to have occurred uniformly over the course of the year. As the actual timing of cashflows and investment returns are not allowed for, the sum of all



employers' asset values will deviate from the whole fund asset total over time (the deviation is expected to be minor). The difference is split between employers in proportion to their asset shares at each triennial valuation.

The Fund is satisfied that this new approach provides the most accurate asset allocations between employers that is reasonably possible at present.

D6 How does the Fund adjust employer asset shares when an individual member moves from one employer in the Fund to another?

Under the cashflow approach for tracking employer asset shares, the Fund has allowed individual members transferring from one employer in the Fund to another, via the transfer of a sum from the ceding employer's asset share to the receiving employer's asset share. This sum is equal to the member's Cash Equivalent Transfer Value (CETV) as advised by the Fund's administrators.for any



Appendix E – Actuarial assumptions

E1 What are the actuarial assumptions used to calculate employer contribution rates?

These are expectations of future experience used to place a value on future benefit payments ("the liabilities"). and future asset values. Assumptions are made about the amount of benefit payable to members (the financial assumptions) and the likelihood or timing of payments (the demographic assumptions). For example, financial assumptions include investment returns, salary growth and pension increases; demographic assumptions include life expectancy, probabilities of ill-health early retirement, and proportions of member deaths giving rise to dependants' benefits.

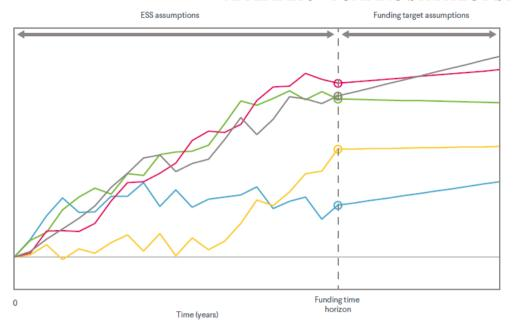
Changes in assumptions will affect the funding target and required contribution rate . However, different assumptions will not of course affect the actual benefits payable by the Fund in future.

The actuary's approach to calculating employer contribution rates involves the projection of each employer's future benefit payments, contributions and investment returns into the future under 5,000 possible economic scenarios. Future inflation (and therefore benefit payments) and investment returns for each asset class (and therefore employer asset values) are variables in the projections. By projecting the evolution of an employer's assets and benefit payments 5,000 times, a contribution rate can be set that results in a sufficient number of these future projections (determined by the employer's required likelihood) being successful at the end of the employer's time horizon. In this context, a successful contribution rate is one which results in the employer having met its funding target at the end of the time horizon.

Setting employer contribution rates therefore requires two types of assumptions to be made about the future:

- 1. Assumptions to project the employer's assets, benefits and cashflows to the end of the funding time horizon. For this purpose the actuary uses Hymans Robertson's proprietary stochastic economic model the Economic Scenario Service ("ESS").
- 2. Assumptions to assess whether, for a given projection, the funding target is satisfied at the end of the time horizon. For this purpose, the Fund has three different funding bases.





Details on the ESS assumptions and funding target assumptions are included below (in E2 and E3 respectively).

E2 What assumptions are used in the ESS?

The actuary uses Hymans Robertson's ESS model to project a range of possible outcomes for the future behaviour of asset returns and economic variables. With this type of modelling, there is no single figure for an assumption about future inflation or investment returns. Instead, there is a range of what future inflation or returns will be which leads to likelihoods of the assumption being higher or lower than a certain value.

The ESS is a complex model to reflect the interactions and correlations between different asset classes and wider economic variables. The table below shows the calibration of the model as at 31 March 2019. All returns are shown net of fees and are the annualised total returns over 5, 10 and 20 years, except for the yields which refer to the simulated yields at that time horizon.

		Annualised total returns									
		Cash	Index Linked Gilts (medium)	Fixed Interest Gilts (medium)	UK Equity	Overseas Equity	Property	A rated corporate bonds (medium)	RPI inflation expectation	17 year real govt bond yield	17 year govt bond yield
ý	16th %'ile	-0.4%	-2.3%	-2.9%	-4.1%	-4.1%	-3.5%	-2.7%	1.9%	-2.5%	0.8%
5 years	50th %'ile	0.7%	0.5%	0.3%	4.0%	4.1%	2.4%	0.8%	3.3%	-1.7%	2.1%
>	84th %'ile	2.0%	3.3%	3.4%	12.7%	12.5%	8.8%	4.0%	4.9%	-0.8%	3.6%
ý	16th %'ile	-0.2%	-1.8%	-1.3%	-1.5%	-1.4%	-1.5%	-0.9%	1.9%	-2.0%	1.2%
10 years	50th %'ile	1.3%	0.0%	0.2%	4.6%	4.7%	3.1%	0.8%	3.3%	-0.8%	2.8%
>	84th %'ile	2.9%	1.9%	1.7%	10.9%	10.8%	7.8%	2.5%	4.9%	0.4%	4.8%
S	16th %'ile	0.7%	-1.1%	0.1%	1.2%	1.3%	0.6%	0.7%	2.0%	-0.7%	2.2%
20 years	50th %'ile	2.4%	0.3%	1.0%	5.7%	5.8%	4.3%	1.9%	3.2%	0.8%	4.0%
	84th %'ile	4.5%	2.0%	2.0%	10.3%	10.4%	8.1%	3.0%	4.7%	2.2%	6.3%
	Volatility (Disp)										
	(1 yr)	1%	7%	10%	17%	17%	14%	11%	1%		



E3 What assumptions are used in the funding target?

At the end of an employer's funding time horizon, an assessment will be made – for each of the 5,000 projections – of how the assets held compare to the value of assets required to meet the future benefit payments (the funding target). Valuing the cost of future benefits requires the actuary to make assumptions about the following financial factors:

- Benefit increases and CARE revaluation
- Salary growth
- Investment returns (the "discount rate")

Each of the 5,000 projections represents a different prevailing economic environment at the end of the funding time horizon and so a single, fixed value for each assumption is unlikely to be appropriate for every projection. For example, a high assumed future investment return (discount rate) would not be prudent in projections with a weak outlook for economic growth. Therefore, instead of using a fixed value for each assumption, the actuary references economic indicators to ensure the assumptions remain appropriate for the prevailing economic environment in each projection. The economic indicators the actuary uses are: future inflation expectations and the prevailing risk free rate of return (the yield on long term UK government bonds is used as a proxy for this rate).

The Fund has three funding bases which will apply to different employers depending on their type. Each funding basis has a different assumption for future investment returns when determining the employer's funding target.

Funding basis	Ongoing participation basis	Contractor exit basis	Low risk exit basis	
Employer type	All employers except Transferee Admission Bodies and closed Community Admission Bodies	Transferee Admission Bodies	Community Admission Bodies that are closed to new entrants	
Investment return assumption underlying the employer's funding target (at the end of its time horizon)	Long term government bond yields plus an asset outperformance assumption (AOA) of [1.6]% p.a.	Long term government bond yields plus an AOA equal to the AOA used to allocate assets to the employer on joining the Fund	Long term government bond yields with no allowance for outperformance on the Fund's assets	

E4 What other assumptions apply?

The following assumptions are those of the most significance used in both the projection of the assets, benefits and cashflows and in the funding target.



a) Salary growth

After discussion with Fund officers the salary increase assumption at the 2019 valuation has been set to be a blended rate combined of:

- 1. 2% p.a. until 31 March 2022, followed by
- 2. 0.5% below the retail prices index (RPI) per annum p.a. thereafter.

This gives a single "blended" assumption of RPI less 0.6%. This is a change from the previous valuation, which assumed a blended assumption of RPI less 0.4% per annum. The change has led to a reduction in the funding target (all other things being equal).

b) Pension increases

Since 2011 the consumer prices index (CPI), rather than RPI, has been the basis for increases to public sector pensions in deferment and in payment. Note that the basis of such increases is set by the Government, and is not under the control of the Fund or any employers.

As at the previous valuation, we derive our assumption for RPI from market data as the difference between the yield on long-dated fixed interest and index-linked government bonds. This is then reduced to arrive at the CPI assumption, to allow for the "formula effect" of the difference between RPI and CPI. At this valuation, we have continued to assume that CPI is 1.0% per annum lower than RPI (Note that the reduction is applied in a geometric, not arithmetic, basis).

c) Life expectancy

The demographic assumptions are intended to be best estimates of future experience in the Fund based on past experience of LGPS funds which participate in Club Vita, the longevity analytics service used by the Fund, and endorsed by the actuary.

The longevity assumptions that have been adopted at this valuation are a bespoke set of "VitaCurves", produced by the Club Vita's detailed analysis, which are specifically tailored to fit the membership profile of the Fund. These curves are based on the data provided by the Fund for the purposes of this valuation.

Allowance has been made in the ongoing valuation basis for future improvements in line with the 2018 version of the Continuous Mortality Investigation model published by the Actuarial Profession and a 1.25% per annum minimum underpin to future reductions in mortality rates. This is a lower allowance for future improvements than was made in 2016.

The approach taken is considered reasonable in light of the long term nature of the Fund and the assumed level of security underpinning members' benefits.

d) General

The same financial assumptions are adopted for most employers (on the ongoing participation basis identified above), in deriving the funding target underpinning the Primary and Secondary rates: as described in (3.3), these calculated figures are translated in different ways into employer contributions, depending on the employer's circumstances.

The demographic assumptions, in particular the life expectancy assumption, in effect vary by type of member and so reflect the different membership profiles of employers.



Appendix F – Glossary

Administering Authority

The council with statutory responsibility for running the Fund, in effect the Fund's "trustees".

Admission Bodies

Employers where there is an Admission Agreement setting out the employer's obligations. These can be Community Admission Bodies or Transferee Admission Bodies. For more details (see 2.3).

Covenant

The assessed financial strength of the employer. A strong covenant indicates a greater ability (and willingness) to pay for pension obligations in the long run. A weaker covenant means that it appears that the employer may have difficulties meeting its pension obligations in full over the longer term.

Designating Employer Employers such as town and parish councils that are able to participate in the LGPS via resolution. These employers can designate which of their employees are eligible to join the Fund.

Employer

An individual participating body in the Fund, which employs (or used to employ) **members** of the Fund. Normally the assets and **funding target** values for each employer are individually tracked, together with its **Primary rate** at each **valuation**.

Funding basis

The combined set of assumptions made by the actuary, regarding the future, to calculate the value of the funding target at the end of the employer's time horizon. The main assumptions will relate to the level of future investment returns, salary growth, pension increases and longevity. More prudent assumptions will give a higher funding target, whereas more optimistic assumptions will give a lower funding target.

Gilt

A UK Government bond, ie a promise by the Government to pay interest and capital as per the terms of that particular gilt, in return for an initial payment of capital by the purchaser. Gilts can be "fixed interest", where the interest payments are level throughout the gilt's term, or "index-linked" where the interest payments vary each year in line with a specified index (usually RPI). Gilts can be bought as assets by the Fund, but are also used in funding as an objective measure of a risk-free rate of return.

Guarantee / guarantor

A formal promise by a third party (the guarantor) that it will meet any pension obligations not met by a specified employer. The presence of a guarantor will mean, for instance, that the Fund can consider the employer's **covenant** to be as strong as its guarantor's.

Letting employer

An employer which outsources or transfers a part of its services and workforce to another employer (usually a contractor). The contractor will pay towards the LGPS benefits accrued by the transferring members, but ultimately the obligation to pay for these benefits will



revert to the letting employer. A letting employer will usually be a local authority, but can sometimes be another type of employer such as an Academy.

LGPS

The Local Government Pension Scheme, a public sector pension arrangement put in place via Government Regulations, for workers in local government. These Regulations also dictate eligibility (particularly for Scheduled Bodies), members' contribution rates, benefit calculations and certain governance requirements. The LGPS is divided into 100 Funds which map the UK. Each LGPS Fund is autonomous to the extent not dictated by Regulations, e.g. regarding investment strategy, employer contributions and choice of advisers.

Maturity

A general term to describe a Fund (or an employer's position within a Fund) where the members are closer to retirement (or more of them already retired) and the investment time horizon is shorter. This has implications for investment strategy and, consequently, funding strategy.

Members

The individuals who have built up (and may still be building up) entitlement in the Fund. They are divided into actives (current employee members), deferreds (ex-employees who have not yet retired) and pensioners (ex-employees who have now retired, and dependants of deceased ex-employees).

Primary contribution rate

The employer contribution rate required to pay for ongoing accrual of active members' benefits (including an allowance for administrative expenses). See Appendix D for further details.

Profile

The profile of an employer's membership or liability reflects various measurements of that employer's **members**, ie current and former employees. This includes: the proportions which are active, deferred or pensioner; the average ages of each category; the varying salary or pension levels; the lengths of service of active members vs their salary levels, etc. A membership (or liability) profile might be measured for its **maturity** also.

Rates and Adjustments Certificate

A formal document required by the LGPS Regulations, which must be updated at the conclusion of the formal **valuation**. This is completed by the actuary and confirms the contributions to be paid by each employer (or pool of employers) in the Fund for the period until the next valuation is completed.

Scheduled Bodies

Types of employer explicitly defined in the LGPS Regulations, whose must be offered membership of their local LGPS Fund. These include Councils, colleges, universities, academies, police and fire authorities etc, other than employees who have entitlement to a different public sector pension scheme (e.g. teachers, police and fire officers, university lecturers).



Secondary contribution rate

The difference between the employer's actual and **Primary** contribution rates. See Appendix D for further details.

Stabilisation

Any method used to smooth out changes in employer contributions from one year to the next. This is very broadly required by the LGPS Regulations, but in practice is particularly employed for large stable

employers in the Fund. .

Valuation A risk management exercise to review the **Primary and Secondary**

contribution rates, and other statutory information for a Fund, and

usually individual employers too.

LONDON BOROUGH OF CAMDEN PENSION FUND

APPENDIX 4: INVESTMENT STRATEGY STATEMENT

1. INTRODUCTION

- 1.1 All Local Government Pension Scheme (LGPS) funds are required to have an Investment Strategy Statement (ISS). Regulation 7 of The Local Government Pension Scheme (Management and Investment of Funds) Regulations 2016 governs the requirements of this statement. This Fund has complied fully with these requirements.
- 1.2 The ISS deals with the Investment Strategy and includes how a Fund diversifies its assets, the choice of various investment classes and their suitability for the Fund, the authority's approach to risk and risk management, how the Fund will pool its investments in-line with the Government's pooling agenda, the Fund's approach to social, environmental and corporate governance considerations and how the Fund approaches its voting rights attached to holdings (normally stocks and shares).
- 1.3 The ISS also sets out the maximum percentage of investments that it will invest in particular investments or investment classes. This so called prudential framework replaces the requirements in schedule 1 of the LGPS (management and investment of funds) regulations 2009.
- 1.4 The Fund must have its initial ISS in place by 1 April 2017 and then must ensure it is regularly reviewed at intervals no longer than every three years.

2. BACKGROUND

- 2.1 The London Borough of Camden Pension Fund, (the Fund) is a Career Average Revalued Earnings (CARE) defined benefit pension scheme established by statute, operating under the Public Sector Pensions Act 2013. It provides retirement and death benefits for eligible members and their dependants. The benefits are defined in law and increased each year in-line with movements in inflation (Consumer price inflation).
- 2.2 The Council has delegated responsibility for the management of the Fund to the Pension Committee. The Pensions Committee has responsibility for establishing investment policy and ongoing implementation.
- 2.3 The Pension Committee receives advice from the Executive Director Corporate Services, the Actuary, the Investment Consultant and Independent Investment Advisor. Day to day management of the Fund is delegated to appointed professional investment managers each of which is regulated by the Financial Conduct Authority and Prudential Regulation Authority, or an equivalent overseas regulator. Each investment manager operates under a specific Investment Management Agreement with investment guidelines, which governs the scope of its

- investment activities for the Fund. The Fund also invests in a number of investment vehicles which are governed by own their prospectus and associated agreements.
- 2.4 The Pension Board first met in July 2015 and has been constituted with terms of reference agreed by Council on 20 May 2015. The Board's terms of reference require it to ensure the Fund complies with the regulations and other legislation relating to the governance and administration of the scheme and requirement of the Pensions Regulator. It must also ensure the effective and efficient governance and administration of the scheme.
- 2.5 Professional advice was sought from the Investment Consultant and Independent Investment Adviser in the preparation of this document.
- 2.6 The main responsibilities of key stakeholders and participants involved in the Pension Fund are set out in Appendix I.

3. DIVERSIFICATION

- 3.1 It is important to have a properly diversified portfolio of assets in order to reduce overall portfolio risk and volatility. This should ensure that if a single investment class is not performing well, performance should be balanced by other investment which are doing better at that time. The Fund believes that diversification of assets is in the best long term interests of the scheme beneficiaries.
- 3.2 The key benefit of the Fund's preferred strategy is the reduced volatility it offers relative to the Fund's liabilities. This can be seen most clearly in the improved return/risk ratio.
- 3.3 For each unit of risk taken, the preferred strategy generates a higher level of return. The main reason for this is the diversification benefits derived from taking a broader range of investment risks.
- 3.4 Increased diversification means the likelihood of very poor outcomes is materially reduced.
- 3.5 The Fund last reviewed its investment strategy in <u>June 2012</u> and then had a further interim review in <u>September 2015</u>. The investment strategy will be reviewed and presented to the Committee in February 2020. These reports are very detailed and comprehensive reviews considering important themes such as diversification, risk versus return for various investment strategies and next steps for the Fund's strategic asset allocation.
- 3.6 Traditionally pension funds had a defensive allocation to bonds and a risk seeking allocation to stocks and shares (equities). Over time Funds have seen the benefits of diversification away from these core traditional asset classes. This Fund is highly diversified and has asset allocations to equities, bonds, property, diversified growth funds and private equity. The last three asset classes belong to the alternative asset class and are important tools used to diversify away from traditional asset classes.

- 3.7 Within its equity asset allocation the fund also further diversifies into active and passive equity. Within the passive equity allocation it further has allocations to both UK and overseas equity.
- 3.8 In <u>June 2014</u> the Fund also considered a further allocation to infrastructure but at the time ruled this out due to its relative expense. The Fund at that point did agree to pursue its interest in private equity.
- 3.9 The Fund is diversified in other asset classes with separate UK and global allocations to property. Private equity has diversification over geography, vintage and investment stage (primary, secondary and coinvestment).

4. SUITABILITY OF INVESTMENTS

- 4.1 Employees' benefits are guaranteed by the LGPS Regulations, and do not change with market values or employer contributions. Investment returns will help pay for some of the benefits, but probably not all, and certainly with no guarantee. Employees' contributions are fixed in those regulations at a level which covers only part of the cost of the benefits.
- 4.2 Therefore, employers need to pay the balance of the cost of delivering the benefits to members and their dependants.
- 4.3 The Funding Strategy Statement is another important policy which together with the ISS governs how the Fund approaches its responsibilities. The FSS focuses on how employer liabilities are measured, the pace at which these liabilities are funded, and how employers or pools of employers pay for their own liabilities. The FSS sets out how the Administering Authority has balanced the conflicting aims of:
 - affordability of employer contributions,
 - transparency of processes,
 - stability of employers' contributions, and
 - prudence in the funding basis
- 4.4 The FSS was last reviewed in <u>December 2016</u> and sets out the following objectives:
 - to ensure the long-term solvency of the Fund, using a prudent long term view. This will ensure that sufficient funds are available to meet all members'/dependants' benefits as they fall due for payment;
 - to ensure that employer contribution rates are reasonably stable where appropriate;
 - to minimise the long-term cash contributions which employers need to pay to the Fund, by recognising the link between assets and liabilities and adopting an investment strategy which

- balances risk and return (NB this will also minimise the costs to be borne by Council Tax payers);
- to reflect the different characteristics of different employers in determining contribution rates. This involves the Fund having a clear and transparent funding strategy to demonstrate how each employer can best meet its own liabilities over future years; and
- to use reasonable measures to reduce the risk to other employers and ultimately to the Council Tax payer from an employer defaulting on its pension obligations.
- 4.5 In ensuring that the Fund's assets are suitable to meet the liabilities as they fall due the Fund also periodically reviews Fund maturity. This was last reviewed following the triennial valuation in December 2016. This analysis shows that the Fund is expected to be slightly cash flow negative in the early years (benefit payments will be greater than income from contributions) with cash flow varying between outflows of £1m to £5m up until 2020.
- 4.6 Cash flows in the maturity analysis do not consider investment income which is available to fund the smaller cash out flows. Investment income was £20.7m in 2018/19. Therefore in the shorter term income from investments will cover net cash out flows.
- 4.7 Fund Maturity is important as when a Fund becomes cash flow neutral it then must rely on its assets to fund benefits. In this scenario the investment strategy must factor in reducing assets and mandates must be structured so that assets can be withdrawn to fund benefits as and when required. The Fund has two mandates where illiquidity is an issue.
- 4.8 The first is the global property mandate with Partners which is structured as a commitment for capital calls and must be adhered to. The second is the private equity allocation with HarbourVest. These two mandates amount to 10% of the total assets under management and therefore their illiquidity is not considered an issue in the medium term.

Types of Investment held

- 4.9 Investments of suitable liquidity will be acquired and held to generate income and capital growth. Diversification of the portfolio of assets is achieved through different types of investment which are spread geographically. The major kinds of investment held and their characteristics are set out in the following paragraphs:
- 4.10 **UK Equities** which provide an equitable share in the assets and profits of UK companies. Income is provided through share dividends which have historically, over the longer term, risen above inflation. Equities produce capital gains/losses as share prices reflect investors` expectations of the prospects of a specific company, sector or market.
- 4.11 **Global Equities** are similar to UK equities but with exposure to the currency of the market where the share is listed. The investment return

- will be enhanced or reduced by the local market currency movement against sterling (unless the currency risk is hedged).
- 4.12 Bonds (Fixed Interest) are debt instruments issued by Governments and other borrowers. Bonds provide a fixed rate of interest and are generally redeemed at par by the issuer at a known future date. The price reflects the fixed level of interest, the term to redemption and the overall return (the yield) demanded by investors. Bond prices tend to fluctuate less than the price of equities.
- 4.13 **Index-linked bonds** are debt instruments mainly issued by Governments. The interest and redemption value are directly linked to a reference price inflation measure.
- 4.14 Property is investment in land or buildings such as offices, retail or industrial units. The income return comes from the rent payable. Property values primarily reflect rent levels and investor sentiment.
- 4.15 **Hedge Funds** are pooled funds which use a variety of strategies and instruments including derivatives to target absolute returns in all market conditions.
- 4.16 **Diversified Growth Funds** (DGFs) are pooled funds that invest in a variety of investment classes, and use active asset allocation between investment classes as a driver for performance.
- 4.17 **Cash** is mainly deposited with institutions for short periods and attracts interest at market rates.
- 4.18 The table below gives a summary of the main features of the various available asset classes, including an estimate of the long term real (in excess of price inflation) returns considered to be reasonably available.

Investment	Inflation linking	Real returns (% pa)	Liquidity
UK Equities	Reasonable/good	6-8	Good
Global Equities	Reasonable	5-7	Good
Property	Reasonable/good	5-7	Poor
Bonds	Poor	1-3	Good
Index linked bonds	Good	-0.5-2	Good
Hedge Funds	Reasonable	3-5	Reasonable
DGFs	Reasonable	3-5	Good
Cash	Variable	0-1	Good

4.19 The estimated real returns shown in the table (based on information provided by the Investment Consultant) are indicative, and the volatility of the asset class returns could result in investment returns being above or below those shown in the table.

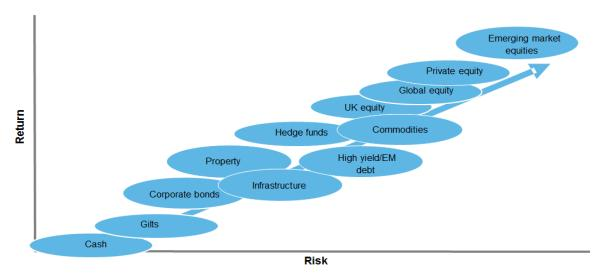
Balance Between Different Kinds of Investment

4.20 The allocation of assets between the various different available types for the medium to long term is determined by the Strategic Asset Allocation

- (Appendix II), which has been set with advice from the Actuary and the Investment Consultant. The Strategic Asset Allocation reflects both the investment risk tolerances and funding level.
- 4.21 It is recognised that the Strategic Asset Allocation is possibly the most important factor affecting the long term investment objective. It will be reviewed periodically to maintain a reasonable expectation of achieving the investment objective, consistent with an appropriate level of diversification.

5. RISK

- 5.1 In order to ensure the long term solvency of the Pension Fund and ensure the Fund meets its objective to be 100% funded the Fund will hold risk seeking assets. However, the Fund also has diversified from pure equity risk and holds several other asset classes in order to ensure returns are uncorrelated.
- 5.2 The Fund is exposed to several investment risks. Some of these risks can be mitigated but the Fund should seek to be rewarded for taking on others.
- 5.3 The Fund currently takes the following risks which the Fund expects to be rewarded for within the overall investment strategy:
 - Equity risk Harris, Baillie Gifford, Barings, Legal & General,
 Standard Life and Ruffer
 - Credit risk Insight, Barings, Ruffer and Standard Life, and
 - Illiquidity risk CBRE, Partners Group and HarbourVest.
- 5.4 In itself, investment risk is not necessarily a bad thing, provided the Fund expects to be rewarded for taking it and can take a long term view in order to look through short and medium term downturns in investment markets. The expected risk return characteristics of different asset classes are highlighted in the following chart.



- 5.5 The chart shows the expected risk return characteristics of different asset classes in ordinal format. We note that in order to achieve higher expected returns we are typically required to take on additional investment risk (usually in terms of price volatility, credit risk or illiquidity).
- 5.6 However, there are benefits in terms of investing in a diversified asset portfolio, as different investment markets do not typically behave in the same way at the same time (except potentially in times of significant economic crises, where high quality government bonds can be the only major asset class to perform well).

- 5.7 The relationship between the price movements of different asset classes relative to each other over time is often referred to as correlation. The Fund needs to ensure that asset classes are not highly correlated as would expose it to undue risk in the event of a significant drop in asset values and would mean all asset classes fall affecting Fund value and the ultimate objective of Fund assets supporting 100% of the Fund's liabilities.
- 5.8 There are also investment market, economic and demographic factors that also affect the value of the Fund's liabilities. How our assets and liabilities move in value relative to each other is also an important consideration.
- 5.9 There is no perfect matching asset for an LGPS fund's liabilities, although it is often stated that a long dated index-linked gilt comes closest (see also our previous comments on the construction of a liability proxy for modelling purposes). This is because an LGPS fund's liabilities are bond like in nature (essentially a series of benefit payment cash outflows) and that are also real in nature (i.e. increase in-line with inflation).
- 5.10 However, index-linked gilts are commonly held to be very expensive at present, and holding them in substantial quantities would inevitably increase the contributions to unaffordable levels and have a detrimental impact on the deficit (i.e. reduce the funding level).
- 5.11 The Funding Strategy Statement sets out the keys risk and groups these into Financial, demographic and regulatory and governance risks. These are included in **Appendix IV**.
- 5.12 The main risks taken into consideration to establish the Strategic Asset Allocation and set the investment objectives for the Fund are:
 - Solvency and mismatching risks
- 5.13 The expected change in the liabilities and funding level relative to the current investment policy, managed by assessing the progress of the actual change in liabilities relative to the current investment strategy.
 - Manager risk
- 5.14 The extent to which risk and returns deviate from those anticipated, managed by monitoring the outturn relative to the objective set. Manager risk has been reduced through the appointment of a number of different managers following different investment strategies.
 - Political and Currency Risks
- 5.15 The concentration of assets in a market leading to the risk of an adverse impact on investment values due to political intervention, managed by regular reviews of the levels of diversification of the actual investments relative to the policy position.

Liquidity risk

5.16 The level of cash flow needed to meet the regular commitments of the Fund, managed by assessing the level of cash held and monitoring the anticipated liquidity levels of the assets held in order to limit the impact of cash flow requirements on the investment policy.

Custodial risk

5.17 The continuing ability of the custodian to settle trades in a timely manner and provide secure custody of the assets, managed by regular review and reporting from the custodian compared with agreed service standards, and the continued monitoring of the custodians credit rating.

Risk Register

5.18 The other risks that are taken into account when assessing the total risk of the Fund are shown in a Risk Register, which is reviewed annually by Pension Committee and was last considered in July 2019.

6. POOLING AND SHARED SERVICES

- 6.1 This Fund is part of the London Collective Investment Vehicle (LCIV) which has been set up for London pension funds. This pool has the support of all 33 London Borough pension funds with £8.5bn of assets already under management with another £9.8bn under passive management.
- 6.2 The Fund formally agreed to join the London CIV as part of the Government's pooling agenda. The London CIV was constituted in late 2015 and has since opened a range of sub-funds covering liquid asset classes, with the bulk of less liquid asset classes to follow.
- 6.3 The London CIV is fully authorised by the Financial Conduct Authority (FCA) as an Alternative Investment Fund Manager (AIFM) with permission to operate a UK based Authorised Contractual Scheme fund.
- 6.4 The Board of Directors are responsible for decision making within the CIV. This includes decisions to appoint and remove investment managers. The share structure of London CIV provides for equal voting rights for each authority on a one share one vote basis.
- 6.5 As an AIFM the London CIV must comply with the Alternative Investment Manager Directive ("AIFMD") and falls under the regulatory scrutiny and the reporting regime of the FCA. This includes the requirement for robust systems and processes and for these to be documented appropriately in policies and manuals. Risk management is a particular focus for the FCA and the London CIV has developed a risk framework and risk register covering all areas of its operations, including fund management.

- 6.6 The Pensions Sectoral Joint Committee ("PSJC") has been established under the governing arrangements of London Councils. The PSJC effectively fulfils two roles, one is as a mechanism for convening elected Member representation from each borough (generally the borough's Pension Committee Chair), and the other is as the route to convening the Authorities as shareholders in the London CIV. This Committee will provide scrutiny and oversight of the CIV for the Authorities, with each Borough represented on the Committee with voting rights.
- 6.7 Each Fund in the London CIV has a nomination to the Pensions Sectoral Joint Committee and our Chair, Cllr Madlani, participates in these meetings. The Head of Treasury and Financial Transactions is also part of an officer group known as the Investment Advisory Committee.
- 6.8 Deloitte have been appointed to undertake external audit of both the company (London CIV) and the ACS Fund and will provide an annual governance statement which will be publicly available on the CIV website.
- 6.9 The formal structures that the London CIV has put in place, including FCA registration and the appointment of a Depositary (Northern Trust), help to provide additional scrutiny of the CIV in providing monitoring and regulatory oversight of the company and a range of services including:
 - Safe custody of assets
 - Oversight of key systems and processes
 - Due-diligence review of the Operator (London CIV), and the Custodian, Fund Accountant, and Transfer Agent (Northern Trust)
- 6.10 The Shareholders Agreement has been signed by all 33 London Borough Pension Funds and sets out the terms and conditions of the joint venture and regulates the relationship with Funds and certain aspects of the affairs of and dealings with the Company.
- 6.11 The Minister has confirmed that the London CIV meets the investment reform and criteria published in November 2015.
- 6.12 The Fund has already transitioned assets into the London CIV with values of £211m or 15% of the assets (Baillie Gifford sub-fund) and will look to transition further liquid assets as and when there are suitable investment strategies available on the platform that meet the needs of the Fund.
- 6.13 The Fund holds 35% or £504m of its assets in life funds (Legal and General) and intends to retain these outside of the London CIV in accordance with government guidance on the retention of life funds outside pools for the time being. The Fund agrees for the London CIV to monitor the passive funds as part of the broader pool.
- 6.14 The Camden Fund was instrumental in constituting the Pensions Shared Service. This service deals with the administration functions of the Camden and Wandsworth pension funds including dealing with member

requests, employers and administering benefits and pension payroll functions. The shared service has now expanded to include Merton, Richmond and Waltham Forest pension funds.

6.15 Assets to be held outside of pool and how this demonstrates value for money

7. ENVIRONMENTAL, SOCIAL, AND GOVERNANCE (ESG) POLICY

The Pension Fund is bound by law in respect of Socially Responsible Investment (SRI) policy. As stated in the Investment Strategy Statement, the Fund should, in all circumstances, act in the best financial interests of the members of the Fund. Where this primary consideration is not prejudiced, Investment Managers are expected to have active regard to the impact that SRI issues might have on the returns of companies in which they invest on the Fund's behalf.

The Fund believes that 'robust' engagement with companies is a better approach than placing restrictions on particular types of investment. It also believes that companies conforming to high ethical and social standards might be expected to produce shareholder returns that are at least comparable to those produced by other companies.

The Fund is a member of the Local Authority Pension Fund Forum (LAPFF). LAPFF was formed in 1990 and is a voluntary association of local authority pension funds based in the UK. It exists to promote the investment interests of local authority pension funds, and to maximise their influence as shareholders to promote corporate social responsibility and high standards of corporate governance amongst the companies in which its members invest. The Forum's members currently have combined assets of nearly £300 billion.

LAPFF has campaigned on a number of issues and the split of issues can be seen below. The graph is based on corporate engagement over the year to December 2019 via letters, conference calls, filed resolutions or meetings.



LAPFF ENGAGEMENT TOPICS

- 7.1 The 2019 LAPFF Annual Report, summarising activity and highlighting the organisation's achievements can be found via the following link: LAPFF annual report 2019.
- 7.2 Human rights was the most frequent engagement area for the year for LAPFF, with engagement on climate change the next most common.
- 7.3 LAPFF has long campaigned for reform of the UK's system financial regulation and in particular the Financial Reporting Council (FRC) as the setter of standards and regulator for the accounting industry. Following the collapse of high profile firms, the Government instigate the Kingman review which the LAPFF's. The Forum was able to contribute to the public debate include providing evidence to the Kingman Review. The recommendations coming out of the review aligned with long standing positions promoted by the Forum. The Kingman Review recommended the abolition of the FRC to be replaced by a new regulatory body, Audit Reporting and Governance Authority. The new regulator will be accountable to Parliament with the intention of providing more oversight of the accounting industry.
- 7.4 Governance-related engagements covered a wide range of topics, including board composition, executive pay, tax transparency, and climate change, plastics, reliable accounts, agribusiness, human rights, corruption, workforce issues, technology, micro-insurance, housebuilding and shareholder resolutions.
- 7.5 Those responsible for making investment decisions must comply with general legal principles governing the administration of scheme investments. They must also act in accordance with ordinary public law principles, in particular, the ordinary public law of reasonableness. They

- risk challenge if a decision they make is so unreasonable that no person acting reasonably could have made it.
- 7.6 The Fund is committed to being a long term steward of the assets in which it invests and expects this approach to protect and enhance the value of the Fund in the long term. In making investment decisions, the Fund seeks and receives proper advice from internal and external advisers with the requisite knowledge and skills. In addition the Pensions Committee undertakes training on a regular basis and this will include on training and information sessions on matters of social, environmental and corporate governance.
- 7.7 The Fund requires its investment managers to integrate all material financial factors, including corporate governance, environmental, social, and ethical considerations, into the decision-making process for all fund investments. It expects its managers to follow good practice and use their influence as major institutional investors and long-term stewards of capital to promote good practice in the investee companies and markets to which the Fund is exposed.
- 7.8 The Fund expects its external investment managers (and specifically the London Collective Investment Vehicle through which the Fund will increasingly invest) to undertake appropriate monitoring of current investments with regard to their policies and practices on all issues which could present a material financial risk to the long-term performance of the fund such as corporate governance and environmental factors.
- 7.9 Effective monitoring and identification of these issues can enable engagement with boards and management of investee companies to seek resolution of potential problems at an early stage. Where collaboration is likely to be the most effective mechanism for encouraging issues to be addressed, the Fund expects its investment managers to participate in joint action with other institutional investors as permitted by relevant legal and regulatory codes.
- 7.10 The Fund monitors this activity on an ongoing basis with the aim of maximising its impact and effectiveness.
- 7.11 The Fund in preparing and reviewing its Investment Strategy Statement will consult with interested stakeholders including, but not limited to Fund employers, investment managers, Local Pension Board, advisers to the Fund and other appropriate relevant parties.

8. VOTING RIGHTS AND POLICY

- 8.1 This Fund firmly believes that the long-term investment interests of the Fund are enhanced by the highest standards of corporate governance and corporate responsibility amongst the companies in which we invest. Poor governance can negatively impact shareholder value.
- 8.2 Stewardship aims to promote long term success of companies in order to benefit shareholders too. Stewardship involves monitoring and engaging

- with companies on matters such as strategy, performance, risk, capital structure and corporate governance. This includes culture and remuneration.
- 8.3 The Fund regards the exercise of voting rights attaching to investments as of great importance. The Fund has appointed Corporate Governance Advisors PIRC to ensure that voting rights are used in the most advantageous way. PIRC are employed to ensure that the Fund's voting policy is enacted for company shares held by the Fund in the UK and overseas. The voting policy has been drawn up in collaboration with advisors PIRC, and is reviewed and agreed annually by the Pension Committee.
- 8.4 In March 2020, the following changes to the policy were agreed:
 - Oppose chair of the remuneration committee, where there are serious concerns over the remuneration policy or report. This will include at least one E, or two Ds in the rating for either the Remuneration Policy or the Report
 - Oppose authorities to repurchase shares when proposed by Investment
 Trusts unless the board has made a clear, cogent and compelling case
 demonstrating both how the authority would benefit long- term
 shareowners and that the directors are not conflicted in recommending
 the authority
 - Oppose Companies in the FTSE100 with excessive misalignment between actual and reported ratios between tangible and intangible assets
- 8.5 During 2019 the Fund voted 11,099 resolutions at 767 meetings. The Fund voted for 72% of all resolutions and opposed 28%. The Fund opposed 58% of remuneration report resolutions.
- 8.6 The Fund has voting policies on a range of issues and votes on a wide range of issues ranging from board elections, capital structures, corporate actions, dividend policies, meeting related matters, donations, remuneration, shareholder resolutions, shareholder rights, and audit issues.
- 8.7 The Fund reports annually to Pension Committee on the operation of its voting policy throughout the year. This report is comprehensive and ensures transparency.
- 8.8 The Financial Reporting Council has introduced a tier system to evaluate the Stewardship policies of signatories which the Fund has signed up to. Our corporate governance providers, PIRC, have received a top Tier 1 rating for their policies.

PENSION FUND RESPONSIBILITIES

This appendix sets out the key individuals, consultants, investment professionals and investment managers involved in the Fund.

Pension Committee

Members Cllr Rishi Madlani (Chair)

Cllr Lorna Russell (Vice Chair)

Cllr Heather Johnson Cllr Abdul Quadir Cllr Ranjit Singh Cllr Stephen Stark Cllr Shiva Tiwari Cllr Jenny Mulholland

Substitute Members Cllr Sabrina Francis

Cllr Oliver Lewis

Cllr Lazzaro Pietragnoli Cllr Nazman Rahman Cllr Roger Robinson Cllr Gio Spinella Cllr Paul Tomlinson

Retired Members' Observer Vacant

Retired Members' Substitute Vacant

Union Observers Kathy Anifowose (Camden UNISON)

Vacant (Camden UNISON)

Naome Kyokushaba-Katsigazi (Camden GMB) George Ekontang (Camden GMB Substitute)

The following officers are based across Council offices at 5 Pancras Square and Dennis Geffen Annexe.

Executive Director Corporate Director of Finance

Services

Jon Rowney Kathy Freeman

Head of Treasury & Financial Treasury & Pension Fund Manager

Transactions

Nigel Mascarenhas Tony Wainwright

Scheme Administrator

Andy Gray
Pensions Shared Service
Wandsworth Council
Room 70
The Town Hall
Wandsworth High Street
London. SW18 2PU

Legal Advisor

Andrew Maughan, Borough Solicitor

Investment Managers

Baillie Gifford (CIV Sub-Fund) 70 Great Bridgewater Street, Manchester, M1 5ES

Baring Asset Management Ltd 155 Bishopsgate London, EC2M 3XY

Insight Investment Management (Global) Ltd

160 Queen Victoria Street, London, EC4V 4LA

Harris Associates LP

111 South Wacker Drive, Suite 4600 Chicago, Illinois 60606

CBRE Global Investment Partners Ltd

Third Floor One New Change London, EC4M 9AF

Legal & General Investment Management

One Coleman Street, London, EC2R 5AA

Standard Life Assurance Ltd

1 George Street | Edinburgh EH2 2LL

Partners Group (UK) Ltd

14th Floor, Heron Tower 110 Bishopsgate London, EC2N 4AY

HarbourVest Partners (Europe) Ltd

33 Jermyn Street London, SW1Y 6DN

Ruffer LLP

80 Victoria Street London, SW1E 5JL

CQS (UK) LLP

4th Floor One Strand London, WC2N 5HR

Stepstone

2 St James's Market London, SW1Y 4AH

Custodian

J.P. Morgan Limited

25 Bank Street Canary Wharf London, E14 5JP

Performance Measurement

Pensions & Investment Research Consultants (PIRC) Ltd

2 Harbour Exchange Square London, E1 8AZ

Investment Consultant

Andrew Singh Iseran Bidco Ltd 10 Norwich Street London EC4A 1BD

Independent Investment Advisor

Karen Shackleton MJ Hudson (Allenbridge) Ltd 8 Old Jewry, London, EC2R 8DN

Actuary

Douglas Green Hymans Robertson LLP 20 Waterloo Street, Glasgow, G2 6DB

Corporate Governance Adviser

Pensions & Investment Research Consultants (PIRC) Ltd 2 Harbour Exchange Square London, E1 8AZ

<u>Auditors</u>

Mazars

15 Canada Square Canary Wharf London, E14 5GL

AVC Providers

Phoenix Life Limited

PO Box 2570 St James House 27-43 Eastern Road Romford, RM1 3YW

Prudential Assurance Company Limited

5 Laurence Pountney Hill, Lonson, EC4R 0HH

Bodies of which the Pension Fund is a Member or Subscriber

Club Vita Local Authority Pension Fund Forum (LAPFF) London Pension Fund Forum (LPFF) London Collective Investment Vehicle (LCIV)

Pension Committee (PC)

The PC has delegated authority from the Council to make decisions for the Fund, acting with advice from the Actuary, Investment Consultant, Independent Advisor and the Executive Director of Corporate Services.

The investment powers of the Pension Committee are set out in regulations. The Committee has approved and adopted this ISS in relation to the investment of the Fund's assets, and the ISS is consistent with the investment policies established and implemented by the Committee for the Fund.

The Committee meets at least quarterly and comprises eight voting members, seven from the Labour Group and one from the Conservative Group. There is a quorum of two members to ensure meetings can function and there are eight substitute members.

There are four observer (non-voting) posts to the Committee representing trade unions and two representing retired members.

The responsibilities of the Committee are to:

General

- To act as Trustees of the Council's Pension Fund within the terms of the Superannuation Act 1972 and to administer all matters concerning the Council's pension investments in accordance with any applicable law and policy.
- To make arrangement for the appointment of and appoint suitably qualified investment managers and custodians and to periodically review those arrangements.
- To ensure that appropriate and sufficient training has been undertaken by all members of the Committee in order to discharge their functions.
- To take proper advice from officers, investment consultants, independent investment adviser, pension board and actuary

Investment

Set and review Investment strategy for the Fund

- To formulate and publish a Statement of Investment Principles
- At least once every three months, to review the investments made by the investment managers and from time to time consider the desirability of continuing or terminating the appointment of the investment managers.
- To determine the strategic asset allocation policy, the mandates to be given to the investment managers, the performance measures to be set for them and review investment management performance against targets.
- To monitor the performance and effectiveness of the investment managers and their compliance with the Statement of Investment Principles.
- Ensure the Fund's voting rights are exercised in line with the Fund's voting policy to ensure the best outcome for the Fund's investment purposes and ensure engagement supports the investment strategy and Fund's performance, except co-filing requests put forward by the LAPFF; and support for resolutions in respect of companies that the Fund does not have a direct shareholding in, which remains a matter for the Executive Director Corporate Services in consultation with the Chair of the Pension Committee unless time allows for the matter to be reported to the Committee for decision.
- To receive and approve an Annual Report on the activities of the Fund prior to publication.
- To keep members of the Pension Fund informed of performance and developments relating to the Pension Fund on an annual basis.

Liabilities

- To review the risks inherent in the management of the Pension Fund
- To review the strength of admitted bodies and ability to honour their liabilities.
- To agree and keep under review a Contribution Strategy and agree the Triennial Valuation.
- Admit new and exit ceasing employers as and when these arise.
- To monitor liabilities and ensure progress towards full funded status of all employers.
- To understand the maturity of the Fund and keep cash flow considerations under review

The Committee operates under procedural rules as set out in the Camden Constitution, which can be accessed via the Council's website: http://democracy.camden.gov.uk/ieListMeetings.aspx?Cld=667&Year=0&info=1

Investment Managers

Twelve appointed investment managers have responsibility for managing passive index-tracking and active portfolios of equity, bonds, infrastructure, diversified growth funds, property investments and private equity funds.

The responsibilities of the investment managers are to:

- Invest the assets of the Fund in compliance with prevailing legislation, the policies set out in this SIP and their Investment Management Agreements.
- Submit quarterly reports on valuation, activity and investment performance.
- Attend meetings with the Director of Finance and/or Committee.
- Assist the Director of Finance in the preparation of the SIP.

Custodian

The investments of the Fund are held and recorded independently by a custodian bank, JP Morgan, responsible for safe custody of share certificates and other evidence of title.

The responsibilities of the custodian are to:

- Hold assets in compliance with prevailing market legislation.
- Provide periodic valuations and reports on activity and investments held in custody.
- Settle investment transactions in the market.
- Account for and collect dividends and income and make tax reclaims.
- Hold uninvested cash in a liquidity account.
- Process corporate actions and vote shares held to the Fund's order where appropriate.

Actuary

The responsibilities of the Actuary (Hymans Robertson) are to:

- Prepare the triennial valuation of the Fund.
- Provide advice to the Committee on the funding level to assist in formulating investment objectives and policies for the Fund.
- Provide intra valuation advice on the estimated funding level and pension costs.

Investment Consultant and Independent Investment Advisor

The responsibilities of the Investment Consultant (Aon Hewitt) and Independent Investment Advisor (Karen Shackleton) are to advise the Executive Director of Corporate Services and the Committee on:

- Investment strategy and the risks and anticipated returns associated with different investment strategies and asset classes.
- Assist with the selection, ongoing monitoring and review of investment managers and custodian.
- Advise the Director of Finance on the preparation of the SIP.

Executive Director Corporate Services

The Executive Director Corporate Services and officers reporting to him are responsible for:

- The execution of policy decisions and operational running of the Fund
- Administrative arrangements with investment managers, custodian and advisers
- Preparation of reports for the Committee
- Preparing the Fund annual report and accounts
- Regular interim briefing meetings with investment managers
- Ensuring that the ISS and other relevant Fund documentation is reviewed and updated periodically, and ensuring compliance by investment managers with the ISS and Investment Management Agreements

Pension Board

The Pension Board is defined by the Public Service Pensions Act 2013, will be responsible for:

Assisting the Administering Authority as Scheme Manager to:

- Secure compliance with the LGPS regulations and any other legislation relating to the governance and administration of the LGPS
- Secure compliance with requirements imposed in relation to the LGPS by the Pensions Regulator
- Carry out such other matters as the LGPS regulations may specify

Securing the effective and efficient governance and administration of the LGPS for the Camden Pension Fund.

The role is one of providing oversight of assurance in and governance of the scheme administration and not decision making.

The Pension Board will ensure that the Pension Fund is managed and administered effectively and efficiently and complies with any code of practice on the governance and administration of public service pension schemes issued by the Pension Regulator.

The Pension Board shall have the power to do anything which is calculated to facilitate, or is conducive or incidental to, the discharge of any of its functions.

The first core function of the Board is to assist the Administering Authority in securing compliance with the Regulations, any other legislation relating to the governance and administration of the Scheme, and requirements imposed by the Pensions Regulator in relation to the Scheme. Within the extent of this core function the Board may determine the areas it wishes to consider including but not restricted to:

- Review regular compliance monitoring reports which shall include reports to and decisions made under the Regulations by the Committee.
- Assist with the development of and continually review such documentation as is required by the Regulations including Governance Compliance Statement, Funding Strategy Statement and Statement of Investment Principles.
- Review the implementation of revised policies and procedures following changes to the Scheme.
- Review the arrangements for the training of Board members and those elected members and officers with delegated responsibilities for the management and administration of the Scheme.
- Review the outcome of external audit reports.

Review draft accounts and Fund annual report.

The second core function of the Board is to ensure the effective and efficient governance and administration of the Scheme. Within this extent of this core function the Board may determine the areas it wishes to consider including but not restricted to:

- Review the effectiveness of processes for the appointment of advisors and suppliers to the Administering Authority.
- Monitor investment costs including custodian and transaction costs.
- Review the risk register as it relates to the scheme manager function of the authority.
- Review the outcome of actuarial reporting and valuations.
- Monitor in the development of asset voting and engagement processes and compliance with the UK Stewardship Code.

From 1 June 2020

ASSET CLASS	%	%	Basis
GLOBAL EQUITIES			
Baillie Gifford (CIV)	15		Active
Harris	15		Active
Legal & General (CIV)	15		Passive
		45	
UK EQUITIES	_		D
Legal & General (CIV)	5	_	Passive
INDEX LINKED OILTO		5	
INDEX-LINKED GILTS	2		Passive
Legal & General (CIV)	3	3	rassive
BONDS		3	
Insight (phased transfer to CQS pending)			
moight (phaced transfer to ego perfamig)	0		Active
CQS	12		
		12	
PROPERTY	_		A -4:
CBRE	5		Active
Partners Group	5	40	Active
INCOACTOUCTURE		10	
INFRASTRUCTURE	E		A otivo
Stepstone	5	_	Active
DIVERSIFIED GROWTH FUNDS		5	
	5		Active
Barings Standard Life	5 5		Active
Ruffer	5 5		Active
Kullei		15	
PRIVATE EQUITY		13	
HarbourVest	5		Active
i laiboui v cot		5	7 (01110
TOTAL FUND	-	100	
IVIALIUND	_	100	

Asset Allocations with CIV appended are sub funds of the London CIV.

ASSET CLASS	INVESTMENT MANAGER	PERFORMANCE BENCHMARK AND TARGET OUTPERFORMANCE
Active Global Equities	Aberdeen Asset Managers/	To outperform the MSCI All Countries World Index by 2-3% p.a. over rolling 3 and 5 year periods, on a Gross Return basis, gross of fees
Active Global Equities	Harris Associates	To outperform the MSCI All Countries World Index by 2-3% p.a. over rolling 3 and 5 year periods, on a Gross Return basis, gross of fees
Passive Global Equities	Legal & General	To track the total return of the FTSE-All World Index within + / - 0.25% p.a. two years out of any three, before the deduction of fees
Passive UK Equities	Legal & General	To track the total return of the FTSE-All Share Index within + / - 0.25% p.a. two years out of any three, before the deduction of fees
Index-Linked Gilts (Passive)	Legal & General	To track the total return of the FTSE-A Government Index-Linked (Over 5 Year) index within + / - 0.25% p.a. two years out of any three, before the deduction of fees.
Active Bonds	Insight Investment Management	This is an absolute return mandate with the manager committing to target a return of cash (3 months GBP LIBOR) plus 4% p.a. over the life of the Fund
UK Property	CBRE Collective Investors	To outperform the IPD UK All Balanced Property Funds Index by 1.0% p.a. over rolling 3 year periods.
Global Property	Partners Group (UK) Limited	This is an absolute return mandate with the manager targeting an absolute return in excess of 15% p.a. over the life of the Fund.

ASSET CLASS	INVESTMENT MANAGER	PERFORMANCE BENCHMARK AND TARGET OUTPERFORMANCE
Diversified Growth Fund	Baring Asset Management	This is an absolute return mandate with the manager committing to target a return of cash (3 months GBP LIBOR) plus 4% p.a. over the life of the Fund.
Diversified Growth Fund	Standard Life Assurance Limited	This is an absolute return mandate with the manager committing to target a return of cash (3 months GBP LIBOR) plus 5% p.a. over the life of the Fund.
Private Equity	HarbourVest Partners	This is an absolute return mandate with the manager targeting an absolute return in excess of 8% p.a. over the life of the Fund.
Infrastructure	Stepstone	This is an absolute return mandate with the manager targeting an absolute return in excess of 8%-10% p.a. over the life of the Fund
Fixed Income	CQS	To achieve a return of LIBOR plus 4-5%, with a net asset volatility of 4-6%, on an annualised basis over a rolling 4 year period, net of fees.

Key risks and controls

C1 Types of risk

The Administering Authority has an active risk management programme in place. The measures that it has in place to control key risks are summarised below under the following headings:

- financial;
- demographic;
- regulatory; and
- governance.

C2 Financial risks

C2 Financial risks	
Risk	Summary of Control Mechanisms
Fund assets fail to deliver returns in line with the anticipated returns underpinning the valuation of liabilities over the long-term.	Only anticipate long-term returns on a relatively prudent basis to reduce risk of under-performing.
habilities over the long-term.	Assets invested on the basis of specialist advice, in a suitably diversified manner across asset classes, geographies, managers, etc.
	Analyse progress at three yearly valuations for all employers.
	Inter-valuation roll-forward of liabilities between valuations at whole Fund level.
Inappropriate long-term investment strategy.	Overall investment strategy options considered as an integral part of the funding strategy. Used asset liability modelling to measure 4 key outcomes.
	Chosen option considered to provide the best balance.
Fall in risk-free returns on Government bonds, leading to rise in value placed on liabilities.	Stabilisation modelling at whole Fund level allows for the probability of this within a longer term context.
	Inter-valuation monitoring, as above.
	Some investment in bonds helps to mitigate this risk.
Active investment manager under-performance relative to benchmark.	Quarterly investment monitoring analyses market performance and active managers relative to their index benchmark.
Pay and price inflation significantly more than anticipated.	The focus of the actuarial valuation process is on real returns on assets, net of price and pay increases.
	Inter-valuation monitoring, as above, gives early warning.

Risk	Summary of Control Mechanisms
	Some investment in bonds also helps to mitigate this risk.
	Employers pay for their own salary awards and should be mindful of the geared effect on pension liabilities of any bias in pensionable pay rises towards longer- serving employees.
Effect of possible increase in employer's contribution rate on service delivery and admission/scheduled bodies	An explicit stabilisation mechanism has been agreed as part of the funding strategy. Other measures are also in place to limit sudden increases in contributions.
Orphaned employers give rise to added costs for the Fund	The Fund seeks a cessation debt (or security/guarantor) to minimise the risk of this happening in the future.
	If it occurs, the Actuary calculates the added cost spread pro-rata among all employers – (see <u>3.9</u>).

C3 Demographic risks

Risk	Summary of Control Mechanisms
Pensioners living longer, thus increasing cost to Fund.	Set mortality assumptions with some allowance for future increases in life expectancy.
	The Fund Actuary has direct access to the experience of over 50 LGPS funds which allows early identification of changes in life expectancy that might in turn affect the assumptions underpinning the valuation.
Maturing Fund – i.e. proportion of actively contributing employees declines relative to retired employees.	Continue to monitor at each valuation, consider seeking monetary amounts rather than % of pay and consider alternative investment strategies.
Deteriorating patterns of early retirements	Employers are charged the extra cost of non ill-health retirements following each individual decision. Employer ill health retirement experience is monitored, and insurance is an option.
Reductions in payroll causing insufficient deficit recovery payments	In many cases this may not be sufficient cause for concern, and will in effect be caught at the next formal valuation. However, there are protections where there is concern, as follows:
	Employers in the stabilisation mechanism may be brought out of that mechanism to permit appropriate contribution increases (see Note (b) to 3.3).

Risk	Summary of Control Mechanisms			
	For other employers, review of contributions is permitted in general between valuations (see Note (f) to 3.3) and may require a move in deficit contributions from a percentage of payroll to fixed monetary amounts.			

C4 Regulatory risks

Risk	Summary of Control Mechanisms
Changes to national pension requirements and/or HMRC rules e.g. changes arising from public sector pensions reform.	The Administering Authority considers all consultation papers issued by the Government and comments where appropriate.
	The results of the most recent reforms were built into the 2013 valuation. Any changes to member contribution rates or benefit levels will be carefully communicated with members to minimise possible optouts or adverse actions.
Time, cost and/or reputational risks associated with any DCLG intervention triggered by the Section 13 analysis (see Section 5).	Take advice from Fund Actuary on position of Fund as at prior valuation, and consideration of proposed valuation approach relative to anticipated Section 13 analysis.
Changes by Government to particular employer participation in LGPS Funds, leading to impacts on funding and/or investment strategies.	The Administering Authority considers all consultation papers issued by the Government and comments where appropriate.
	Take advice from Fund Actuary on impact of changes on the Fund and amend strategy as appropriate.

C5 Governance risks

Risk	Summary of Control Mechanisms
Administering Authority unaware of structural changes in an employer's membership (e.g. large fall in employee members, large number of retirements) or not advised of an employer closing to new entrants.	The Administering Authority has a close relationship with employing bodies and communicates required standards e.g. for submission of data. The Actuary may revise the rates and Adjustments certificate to increase an employer's contributions between triennial valuations Deficit contributions may be expressed as monetary amounts.

Risk	Summary of Control Mechanisms
Actuarial or investment advice is not sought, or is not heeded, or proves to be insufficient in some way	The Administering Authority maintains close contact with its specialist advisers. Advice is delivered via formal meetings involving Elected Members, and recorded appropriately. Actuarial advice is subject to professional requirements such as peer review.
Administering Authority failing to commission the Fund Actuary to carry out a termination valuation for a departing Admission Body.	The Administering Authority requires employers with Best Value contractors to inform it of forthcoming changes. Community Admission Bodies' memberships are monitored and, if active membership decreases, steps will be taken.
An employer ceasing to exist with insufficient funding or adequacy of a bond.	The Administering Authority believes that it would normally be too late to address the position if it was left to the time of departure. The risk is mitigated by: Seeking a funding guarantee from another scheme employer, or external body, where-ever possible (see Notes (h) and (j) to 3.3). Alerting the prospective employer to its obligations and encouraging it to take independent actuarial advice. Vetting prospective employers before admission. Where permitted under the regulations requiring a bond to protect the Fund from various risks. Requiring new Community Admission Bodies to have a guarantor. Reviewing bond or guarantor arrangements at regular intervals (see Note (f) to 3.3). Reviewing contributions well ahead of cessation if thought appropriate (see Note (a) to 3.3).

APPENDIX E: COMPLIANCE STATEMENT

Camden's compliance with the six Principles of Investment Decision Making, as established by the CIPFA Pensions Panel, and required by the LGPS Regulations 2009.

Date Reviewed: August 2015

Principle 1: Effective decision making

Administering authorities should ensure that:

- decisions are taken by persons or organisations with the skills, knowledge, advice and resources to make them effectively and monitor their implementation;
- those persons or organisations have sufficient expertise to be able to evaluate and challenge the advice they receive, and manage conflicts of interest.

Fully Compliant

Camden Council operates a Pension Committee within a formal framework of financial controls and decision making; Consideration is given to strategic asset allocation and particularly during reviews of fund management arrangements.

Dedicated training sessions are scheduled twice annually for all members of the Committee.

Expert advice is received from external consultants including the investment consultant, independent investment advisor, fund actuary, and corporate governance advisor, as well as the individual investment managers.

A business plan is presented to every meeting of the Pension Committee, which includes training carried out by officers and Committee Members in the last 12 months, and future opportunities for training, which are offered to all the members of the Committee.

Principle 2: Clear objectives

An overall investment objective should be set out for the fund that takes account of the scheme's liabilities, the potential impact on local tax payers, the strength of the covenant for non-local authority employers, and the attitude to risk of both the administering authority and scheme employers, and these should be clearly communicated to advisors and investment managers.

Fully Compliant

The Fund's investment objectives are set out in the Statement of Investment Principles. The benchmark and risk parameters are clearly stated in the Investment Management Agreements with each investment manager.

The same investment strategy is currently followed for all employers. The actuary has not advised the authority to operate different investment strategies for different employers.

The strength of the covenant for non-local authority employers is assessed by the Fund's Actuary (Hymans Robertson), and the results will be available in time for the next triennial valuation.

The Pension Committee considers a register of all non-local authority employers on an annual basis, to monitor their funding positions and scheme status.

Principle 3: Risk and liabilities

In setting and reviewing their investment strategy, administering authorities should take account of the form and structure of liabilities.

These include the implications for local tax payers, the strength of the covenant for participating employers, the risk of their default and longevity risk.

Fully Compliant

The asset allocation strategy is reviewed at least every 3 years. The Investment Consultant is periodically commissioned to carry out an asset liability study which models the risk/reward characteristics of different investment strategies.

The study follows the triennial actuarial valuation and the form and structure of the liabilities are fully taken into account.

The liabilities are reviewed by Hymans Robertson on an annual basis between full valuations.

Additional investigation is made into the Fund's longevity risk by being a member of Club Vita. This has been set up by Hymans Robertson to specifically measure the effect of longevity using the data which is scheme specific.

The cash flow and scheme membership of the Fund is reported to the Pension Committee on an annual basis.

Principle 4: Performance assessment

Arrangements should be in place for the formal measurement of performance of the investments, investment managers and advisors.

Administering authorities should also periodically make a formal assessment of their own effectiveness as a decision-making body and report on this to the scheme members.

Fully Compliant

Performance measurement of the investments and investment managers are provided by the Performance Measurer, Custodian, Independent Investment Advisor and Investment Consultant.

The decisions reached by the Pension Committee are reviewed on both a quarterly and yearly basis.

The Investment Consultant and Independent Investment Advisor advise the Fund on any major developments or changes that may affect the performance of the investment managers.

The effectiveness of the investment decisions is measured by means of the adherence to the asset allocation and the expected improvement in performance of the investments.

The investment managers are asked to attend officer-led quarterly meetings outside the formal Committee meeting schedule and on an ad hoc basis when it is deemed necessary; Committee members are invited to attend. Managers are also seen regularly by the Independent Investment Advisor separately from these meetings.

Principle 5: Responsible ownership

Administering authorities should:

- adopt, or ensure their investment managers adopt, the Institutional Shareholders' Committee Statement of Principles on the responsibilities of shareholders and agents.
- include a statement of their policy on responsible ownership in the statement of investment principles.
- report periodically to scheme members on the discharge of such responsibilities.

Fully Compliant

All of the equity managers have adopted the Institutional Shareholders' Committee Statement of Principles.

The Fund has agreed a bespoke voting policy which is reviewed and updated annually by the Pension Committee. The votes are cast on behalf of the Fund by PIRC in accordance with this policy. A summary of the fund's voting policy can be found via the following webpage: http://www.camden.gov.uk/ccm/content/council-and-democracy/publications-and-finances/pensions/pension-fund-investment.en

PIRC records the votes cast by the Fund, and issues a quarterly statistical report, which is incorporated into the quarterly Engagement Report received by the Committee. PIRC also present a report of activity annually to the Committee.

The Fund's policy on responsible ownership is set out in its Statement of Investment Principles.

The Fund is a participating member of the Local Authority Pension Fund Forum (LAPFF) and receives information on environmental, social and governance issues.

Principle 6: Transparency and reporting

Administering authorities should:

- act in a transparent manner, communicating with stakeholders on issues relating to their management of investment, its governance and risks, including performance against stated objectives.
- Provide regular communication to scheme members in the form they consider most appropriate.

Fully Compliant

The Fund has produced a Statement of Investment Principles, a Governance Compliance Statement, a Communications Policy Statement and a Funding Strategy Statement which all form part of the Pension Fund Annual Report.

The Pension Fund Annual Report is posted on Camden's Pension Fund section of the Camden website.

Members can also request information directly from the Council. General queries are answered by telephone, with detailed questions regarding individual cases being received by letter, fax or email.

Consultation is carried out with non-local authority employers on all Fund business including the triennial valuation and Funding Strategy Statement. Furthermore, all agendas of the Committee meetings are circulated to admitted bodies, and employer representatives are encouraged to attend.

The Council has brought its website into line with best practice in other authorities in order to assist members of the Fund to get information they require with ease.

APPENDIX 5: COMMUNICATIONS POLICY STATEMENT

Introduction

This Communications Policy Statement has been drawn up in compliance with the Local Government Pension Scheme Regulations to ensure that the Camden Pension Fund offers clear communication to stakeholders of the LGPS. Who we communicate with:

- Scheme Members (active, deferred, pensioner)
- Prospective Scheme Members
- Representatives of Scheme Members
- Employing Authorities

The Camden Pension Fund is fully committed to providing all groups with as much information as possible concerning the operation of the Local Government Pension Scheme and the way in which any changes to the Scheme will affect members' benefits.

SCHEME MEMBERS

The methods by which the Fund communicates with scheme members are as follows:

Newsletters

All active, deferred, and pensioner members receive an annual newsletter.

Scheme literature

A range of useful information, forms and links are currently available on the Pensions Shared Service website (https://pensionssharedservice.org.uk/) and on the national website: www.lgpsmember.org/

Annual Report

The Fund's Annual Report can be viewed on the Camden website.

Annual Benefit Statements

Annual Benefit Statements are posted to the home addresses of the Fund's active and deferred members in August.

Website

Camden's Pension Investments and Governance section of the Camden website is updated to include new information and currently includes:

- Governance Compliance Statement
- Investment Strategy Statement
- Funding Strategy Statement
- · Annual Fund report
- · Communications Policy Statement
- Statement of Account

Pay advice slips/P60s

Pay advice slips are sent to pensioner members' home addresses each March, April and May. P60s are also sent out in May. A short communication can be included on the pay advice notice. If a member has a change of more than £1 in their monthly net pension payment, a pay advice slip will be sent to them in that month.

PROSPECTIVE SCHEME MEMBERS

All employees are automatically enrolled into the scheme but can elect to opt out. Information about the Local Government Pension Scheme (LGPS) is sent out with all job offers. Prospective scheme members are directed to additional information available on the national LGPS website www.lgpsmember.org

REPRESENTATIVES OF SCHEME MEMBERS

Scheme members' interests in the Fund are represented by the Pensions Committee which acts in a trustee capacity. The Committee currently comprises eight voting members who are Camden Councillors. The Committee meets at least four times a year with special meetings and workshops arranged as necessary.

Member representatives from the trades unions attend the Committee meetings as non-voting members. Their role is to represent the interests of their respective stakeholder bodies and to communicate with them on pension fund issues. The Camden website has a section on Committees and Governance.

The Pension Board operates independently of the Pension Committee and exists both to assist the Council in securing compliance with LGPS regulations, relevant legislation and requirements imposed by the Pensions Regulator and to secure the effective and efficient governance and administration of the LGPS for the Pension Fund.

EMPLOYING AUTHORITIES

Each employer receives a guide setting out their administrative responsibilities in relation to their employees who are members of the LGPS. Employer information is also available online at

http://www.wandsworth.gov.uk/info/200260/finance_department/417/pensions_shared_service/3

Employers Conference

A conference for employers is held once draft triennial valuation results are published. The conference provides a platform for employers to put questions directly to the actuaries in relation to their own results.

Accessibility

We recognise that individuals may have specific needs in relation to the format of our information or the language in which it is provided. Demand for alternative formats/languages is not high enough to allow us to prepare alternative format/language material automatically. However, we will provide the communication in large print, Braille, or in another language on request.

APPENDIX 6 – RISK REGISTER

Risk	Current controls	Likelihood	Impact	Risk factor	Action Plan to Improve and/or additional control measures	Likelihood	Impact	Risk factor	Timescale/ Review Frequency	Responsibi lity
1. Fund assets fail to deliver returns (in-line with the anticipated returns underpinning valuation of liabilities over the long-term)	 Only anticipate long-term return on a relatively prudent basis to reduce risk of under-performing Analyse progress at triennial valuations and review Fund's Investment Strategy and Funding Strategy accordingly Regularly benchmark assets to revalued liabilities (pport Pension Committee to focus more on liabilities and investment strategy (training members in June 2017, Spetember 2019 in preparation to receive the triennial valuation and a longevity training session scheduled for July 2020 with Club Vita. The Fund has recently reviewed a number of key mandates including Diversified Growth Funds (July 2019) and Fixed Income mandates (February 2019) and changed a number of managers which should improve performance The Fund has conducted a full asset liability Investment Strategy 	3	5	15	Investment Strategy Review July 2020 of equity and non- equity portfolio reducing equity manager risk and equity risk and examining new asset classes that link to inflation	3	5	15	Annually/ Quarterly	Pension Committee (PC)

	review and will receive this in July 2020 modelling how liabilities and asset classes impact on funding and Value at Risk.								
3. Inappropriate long-term investment strategy	 Fund-specific benchmark, informed by Asset-Liability modelling Compliance with LGPS regulations including consultation and production of the Investment Strategy Statement The Investment strategy is reviewed at least every three years by Committee. This was last reviewed in September 2017 and included a full asset liability modelling study. The next review is scheduled for July 2020 after the results of the Triennial Valuation are known and understood. The addition of the independent investment advisor gives the Fund better market insight and will shape the strategy with greater frequency via performance reports and market intelligence Review of Fund Benchmarks and Targets (September 2015) Member training on Liability Driven InvestmentLinking investment strategy to maturity and liquidity 	3	5	15	3	5	15	Quarterly	PC

	considerations and growth assumptions in the triennial valuation									
5. Pay and price inflation risk	 The focus of the actuarial valuation process is on real returns on assets, net of price and pay increases Maintain investment in index-linked bonds to help mitigate this risk. The recent addition of Infrastructure will also help to counteract inflationary pressures (February 2019). Employers pay for their own salary awards and are reminded of the geared effect on pension liabilities of any bias in pensionable pay rises towards longer-serving employees The performance report covers movements in inflation. Recently the inflationary Pension Increase for the LGPS was agreed at 2.4% for 19/20. The Bank of England expects inflation to remain around 2% in the medium to long term. The cash flow report also shows the impact of inflation on pension payments 	3	4	12	 Monitor pay rises for all employers Changes to employer rates between valuation could be implemented Consider hedging strategies and put in place a flight path Impact of past pay rises has been identified for all employer's deficits as part of the triennial valuation 	3	4	12	Quarterly	PC

	The July 19 committee considered a report on salary growth and triennial valuation assumptions										
2. Unacceptable level of investment risk (in asset allocation, use of financial instruments and leverage)	 Agree and establish appropriate level of risk in a diversified strategy with the Investment Consultant Ensure full understanding of nature of risk in each asset class The Investment strategy is reviewed at least every three years by Committee The Investment strategy is also reconsidered alongside the Council funding strategy at each actuarial valuation, to measure the risk of different strategies The Independent Advisor completes due diligence on all current investment mandates Officers and the Independent Advisor hold in-depth meetings with all managers to review risks, leverage and instruments used and report any concerns to Committee The Fund has exited its Hedge Fund investments Private equity mandate appointed to and new Infrastructure mandate funded. This has reduced concentration risk 	3	3	9	•	Last Member training in June 2017conducted by the Investment Consultant on nature of investments	3	3	9	Annually	PC

7. Market failure risk (e.g. in the Eurozone)	any one specific investment strate at the allocation consider options on these volatile Monitor markets seek advice of months consultants and advisor (markets as over-valued in its a threat of Embeing dislocated US and growth consultants of Embeing dislocated US and growth consultants and growth consultants.	to reduce reliance assets constantly, and nanagers, independent are also perceived in the US and there erging markets by tapering in the concerns) f UK passive all passive holding	3	9	n e e • F	Funding of private equity mandate further reducing concentration on UK passive equity as capital calls dilute exposure over time Further transfers of UK to global equity over medium erm	3	3	9	Ongoing	PC / Head of Treasury
6. Investment vehicle is not understood	new asset class and infrastructur Appropriate due out during searc Consultant and I	visor feed into v asset classes (especially for the of private equity e) diligence carried hes by Investment awyers kited its hedge fund	3	9	• V th d fu	Further Member training on private euity. With greater dependency on the London CIV to conduct due diligence on its sub unds this reduces the equirements on the Fund's Members and officers	2	3	6	Ongoing	PC / Head of Treasury

13. Employer contribution rate increases (effect on service delivery including admitted /scheduled bodies)	 Stability mechanism for Council contribution rate, limiting increases from one year to the next. Based on Fund Actuary's modelling and in place for several valuations now Seek feedback from employers on scope to absorb short-term contribution rises Mitigate impact through measurement of added risk to the Fund of permitting reduced contributions and possible phasing in of contribution rises Consult employers on possibility of paying more (extra administration and higher regular contributions) to enable employer-specific investment strategies to give greater certainty of cost Employer register considered annually by Pension Committee Continued dialogue between officers, actuary and employers to determine risk All employers have been visited within the last triennial valuation cycle 	3	2	6	 2019 triennial valuation approach allows measure of risks/probabilities associated with different contribution levels per employer See also item 30 	3	2	6	Annually by PSC / Ongoing by officers	PC / Head of Treasury
12. Investment manager under-performance (relative to target)	 Short term (quarterly) investment monitoring analyses market performance and active managers relative to their index benchmark. The Committee has demonstrated that it can identify poor performance and tackle this with the phased withdrawal from Fidelity and disinvestment from Aberdeen (PSC Sep 14) and more recently 	3	2	6		3	2	6	Quarterly	PC

the exit from Brevan Howard and Insight. The Committee has also considered the performance of DGF managers and fixed income within the Fund during 2019.
Any changes to investment process, philosophy, portfolio team are reported to Pension Committee
Appointment of Independent Advisor to strengthen scrutiny in this area, and due diligence conducted by her on all managers.
Consideration of equity managers as part of the Investment Strategy review.
Report considered on appropriateness of targets taken in September 2015
Investment Manager meetings are held regularly, open to Members as well as officers and significant actions are considered at Pension Committee

9. Actuarial Risk (miscalculation of liabilities or inappropriate assumptions)	 The Fund maintains close contact with its actuary Advice is delivered via formal meetings involving elected members, and recorded properly Advice is subject to professional requirements such as peer review Technical Actuarial Standards in place, which in effect impose best practice requirements on actuarial advice The Fund now has two experienced actuaries with Camden-specific knowledge (Douglas Green and Barry Dodds) advising its officers and Committee Pension Committee receives reports on the review of two key assumptions in the Triennial Valuation on Salary growth and investment return expectations (July 2019). Fund actuary is accredited under the Institute and Faculty of Actuaries (IFoA) Quality Assurance Scheme, which requires external assessment and annual submissions to IFoA 		5	5		1	5	5	Ongoing	PC / Officers	
51. Sub-funds of London CIV fail to perform	 The London CIV is well resourced and has skilled and experienced staff who can exercise appropriate due diligence Pension Committee reviews investments with the CIV and progress at the CIV quarterly 	2	2	4	As the Fund moves more into CIV sub-funds this will become a bigger issue. The Fund should ensure that there is appropriate monitoring rigour at the CIV	2	2	4			

10. Geographical/ Currency risk in investments	 Limit concentration of investment in any one specific market through manager agreements Regular review of compliance with manager agreements Monitor markets constantly, and seek advice of managers, consultants and independent advisor The Fund considered the use of a strategic currency hedge to limit risk, agreeing to delegate to individual managers (March 15) Diversification of UK passive holding into Global passive holding (Sept and Nov 15) 	2	2	4	Review of portfolio during Brexit negotiations to ensure any implications of UK exit from EU are understood	2	2	4	Ongoing	PC / Head of Treasury
15. Excessive fees paid to investment managers	 Manager fees keenly negotiated at time of appointment to achieve best result for the Fund All Fund fees and expenses are reviewed regularly by officers Participation in London CIV to achieve economies of scale and ensure optimal fee structures Regularly benchmark fees (CEM) The Fund has exited Hedge Fund investments which have higher fees. It has also recently invested in CQS, a fixed income manager, in the CIV with lower fee structures. 	2	2	4	Ensure Fund Managers sign up to the Scheme Advisory Board's Code of Transparency. Baillie Gifford have already done so. Move to passive mandates where outperformance on active portfolio does not justify higher fees charged — the Investment Strategy in 2020 will examine this	2	2	4	Ongoing	PC / Officers
16. Asset manager or bank failure	 Detailed due diligence is carried out when new manager or custodian is appointed (financially and legally) In future this due diligence will be the responsibility of the London CIV with a wider resource base 	1	4	4		1	4	4	Ongoing	Officers

	 Financial stability of managers and custodian monitored by officers and Independent Advisor Investment Consultant has coverage of all investment managers Assets under management with all managers are monitored as dramatic falls are likely to place pressure on manager business models (PC Mar 16) 									
53. Fossil Fuel linked investments suffer losses due to stranded assets and reputational damage.	 Equity managers review ESG issues as part of investment decision, and report issues and company engagement as part of quarterly reports The Government's legislation to reduce carbon to net zero emissions by 2020 has increased the pace of change The Fund has reduced its proportion of the Fund invested in fossil fuels over 7 years from 7.2% of the Fund in 2012 to 4.2% (Sept 2019). Membership of LAPFF and appointment of corporate governance advisor providing research on companies invested ESG seminar arranged for Members of the Committee (May 19) 	3	2	6	 participation with LAPFF to engage with fossil fuel companies and boards and continue work in this area including 'aiming for A', strategic resilience resolutions, and managed decline of fossil fuel extraction continued engagement with Fund managers to ensure climate change and stranded asset issues are acknowledged and dealt with by boards. Continued use of Voting policy to support strategic resilience resolutions (with LAPFF voting alerts) and appropriate measures with respect to climate change 	3	2	6	Ongoing	PC/ Head of Treasury

	The Fund conducts a carbon footprint to better understand its exposure to fossil fuels and will look to enhance this in future. The Fund has developed an Investor Belief Statement in the November 2019 The Fund takes climate change seriously and uses all available opportunities to enhance its policy and practice in this area. Last year the Chair and Head of Treasury and Financial Services attended an industry wide roundtable with the DWP Minister to discuss progress. The Fund monitors progress of companies within the portfolio to the Task Force on Climate-related Financial Disclosures (TCFD) The Fund has invested in a infrastructure manager with a minimum of 25% renewable energy investments (this was increased from 20% after discussions with London Pension Funds)
--	--

					The Fund commissioned and received a report on climate change modelling from its actuary, in November 2019.
8. Forced selling of assets in falling market due to cash flow requirements	 Monitoring of cash flows and Fund maturity, and taking appropriate strategic action (as above) Dividends can be used to fund benefit payments. Additionally redeemable structures with most managers mean assets can be sold or units redeemed to fund benefits. 	1	3	3	Current Investment Strategy review is using an Asset Liability modelling approach which will ensure assets are appropriate for liabilities (and hence cash flow) Ongoing PC / Officers Officers
17. Investment manager style drift	 Managers are monitored closely by officers and advisors, with quarterly investment reports and regular review meetings held and minuted Reasoning behind any proposed changes to investment approach are explained by the investment manager Committee has Investment Manager summaries which set out mandate key principles and provide triggers for review 	3	1	3	 Minutes from recent Investment Manager meetings considered at next Pension Committee meeting The Fund has demonstrated how it reviews managers periodically removing Aberdeen's mandate . The Fund has now also terminated Insight's bond mandate.
18. Fraud risk	 All investment managers required to submit audits on internal controls and summarised as part of the annual report to members Detailed due diligence is carried out when new managers are appointed (financially and legally) 	1	3	3	Explore cyber-security risks with fund managers to ensure good safekeeping employer and systems are robust and protected from hacking especially those with a more quantitative nature. Systems are robust and protected from hacking especially those with a more quantitative nature. Systems are robust and protected from hacking especially those with a more quantitative nature.

	 Audit of the fund is carried out by competent auditors Internal audit is carried out by competent auditors to review benefit fraud and operational risks Custodian has strong internal controls including reconciliation of asset values and performance Managers able to give complete look through into underlying assets Assets held in segregated accounts where possible Investment Consultant has coverage of all investment managers 									
19. Custodian Risk - creditworthiness, ability to settle trades, provide secure safekeeping and accurate and timely reporting	 Service Level Agreement in contract Review of custodian Key Performance Indicators Regular officer meetings with custodian 	1	3	3	 Future report to Pension Committee by custodian Future consideration of CIV Depositary and role 	1	3	3	Ongoing	Officers
14. Investment counterparty risk (related to stock lending and use of derivatives)	 Practice of stock lending and use of derivatives monitored by officers and Independent Advisor Investment Consultant has coverage of all investment managers Regular review of managers' due diligence processes at officer meetings 	1	2	2		1	2	2	Ongoing	PC / Officers
11. Illiquidity of assets - benefits cannot be paid and strategy changes become difficult	Periodic review of Fund assets with Investment Consultant, and officer due diligence on markets reviewed as part of the Investment Strategy review (July 2020)	1	2	2		1	2	2	Ongoing	PC / Head of Treasury

DEMOGRAPHIC RISKS		15) and ESG seminar (May 19)								
loss on investments)		company engagement as part of quarterly reports Membership of LAPFF and appointment of corporate governance advisor providing research on companies invested An Investment Consultant was recently appointed and the importance of Responsible Investment was highlighted and strengths established in order to support Pension Committee in this work. This has been further embedded in the recent Investment Strategy Review (July 2020) SRI conference arranged for Members of the Committee (Dec								
20. Environmental, Social & Governance issues not addressed (and leading to	•	Maturity of Fund kept under review by Committee. (PC – March 2020). These considerations were also part of the Investment Strategy review in July 2020. Equity managers review ESG issues as part of investment decision, and report issues and	1	2	2	1	2	2	Ongoing	PC / Officers

21. Deteriorating active membership (due to employer savings programmes)	Monitoring scheme membership, and the effect on cash flows and Fund maturity, and taking appropriate strategic action. Administration reports received annually by Committee (July 2020) Past service adjustments (secondary contributions) paid as cash amounts instead of a percentage on employer rate (which would decline with declining membership)	2	4	8	 Further scenario testing through modelling of staff data Impact identified by Hymans Robertson modelling as part of triennial 2019 valuation 	2	4	8	Quarterly	PC / Officers
23. Longevity risk (pensioners living longer)	 The Fund actuary sets base mortality based on research carried out by Club Vita. The longevity assumptions are a bespoke set of 'VitaCurves' specifically tailored to fit the membership profile of the Fund and this has been reported as part of the triennial valuation (March 2020) Fund actuary sets mortality assumptions with some allowance for future increases in life expectancy Fund actuary monitors combined experience of around 50 LGPS funds to look for early warnings of lower pension amounts ceasing than assumed in funding 2019 valuation included assessment of the impact of mortality experience since 2016 amongst the Fund's membership Administering Authority encourages any employers concerned at costs to promote later retirement culture. 	2	5	10	Continue dialogue with employers Pension Committee to receive a report on mortality triennially Training for members by Club Vita (July 2020) on longevity issues Output Description:	2	5	10	Triennial	PC

			Each 1 year rise in the average age at retirement would save roughly 5% of pension costs										
	24. Substantial early retirements	•	Employers are charged the extra capital cost (strain cost) of non-ill-health retirements following each individual decision. The cash flow report shows that Strain costs have reduced over recent years. Strain cost factors were revisited following the 2019 valuation to ensure appropriate	3	1	3		Strain cost factors to be revisited after each revaluation	3	1	3	Annually	PC
	22.Substantial III-health retirements	•	Monitoring of each employer's ill-health experience on an ongoing basis. The employer may be charged additional contributions if this exceeds the ill-health assumptions built-in. Employers informed of ill health insurance option at Employer Forums	1	2	2	•	The employer register will monitor this data and variances can be discussed with employers Individual employers can take out ill-health insurance to cover for strain costs.	1	2	2	Annually	PC
3.	REGULATORY RISKS												
	26. Changes to regulations and Act, (e.g. more favourable benefits package, potential new entrants to scheme, part- time employees)	•	Changes due imminently as a result of the McCloud case: LGPS benefits to be improved (and backdated to 2014), with associated administrative and funding issues	2	5	10	•	The Government is expected to make an announcement in the summer 2020.	2	5	10	Ongoing	PC

	25. National pension scheme changes (e.g. benefits, regulation from The Pensions Regulator, and/or HM Revenue & Customs rules)	 The Fund is alert to the potential creation of additional liabilities and administrative difficulties for employers and itself Any changes to the regulations, scheme design and benefits package should be reported to Pension Committee Scheme changes and benefits are communicated to members Opt outs are monitored as part of the Cash Flow & Administration report The result of the most recent reforms (2014 scheme) have been built into the valuation Published new Investment Strategy Statement from 1 April and new regulation issued 	3	2	6	New 2018 and 2020 regulations permit exiting employers to recover surpluses built up with the fund (previously known as trapped surpluses)	3	2	6	Ongoing	PC / Pensions Manager
4.	50. Pool implementation – strategy deferral	 Delay in implementing strategy due to inception of pools, onboarding asset classes and availability of sub-funds. This Fund has demonstrated that this is not an obstacle with the award of the Private Equity mandate and removal of Aberdeen. We are also conducting an Investment Strategy Review currently. Continued advice from Investment Consultant and Independent investment advisor continued Membership (through the Sectoral Joint Committee) 	3	4	12		3	4	12	Quarterly	Chair/ Officers

	and officer engagement with London CIV to ensure they adhere to implementation schedule Investment strategy review in 2020									
27. Forced merger of LGPS funds	 Participation in MHCLG consultations On-going debate with advice from Pensions experts on a national basis 	2	5	10	 Ensure that Camden participate in any future consultation and raise concerns to the appropriate authority All 8 pools have been approved and officers nationwide are working towards inception Phase III of the Good Governance project will see the SAB consider how statutory guidance can be used to put the LGPS governance framework in place, and what KPIs can be used to measure governance effectiveness. 	2	5	10	TBC	PC / Officers
34. Maintaining adequate level of experience at officer level	 Continued staff appraisal and development plan Effective personnel management and succession planning Independent investment advisor has run training sessions for staff new to the Pension Fund area 	2	4	8	Ensure officers continue to undergo relevant training	2	4	8	Ongoing	Officers
52. Risk of high transition costs of assets in pool	Discussion about Transition management with the London CIV	3	2	6		3	2	6		

38. Undetected structural changes in an employer's membership (e.g. large fall in employee members, large number of retirements).	 The Actuary may be instructed to consider revising the Rates and Adjustments certificate to increase an employer's contributions (under Regulation 78) between triennial valuations Deficit contributions are expressed as monetary amounts 	3	2	6	Considered by Actuary at triennial valuation and also as a result of officer liaison with employers	3	2	6	Ongoing	Officers
28. Knowledge and Understanding deficiency (Members and officers)	 Ensure training opportunities are shared, attended and reported on (part of the quarterly Business Plan) Develop introductory training for all new members to PC to attend – delivered in June 2018 post municipal elections Set up semi-annual member training for all Pension Committee Ensure officers go on relevant training Make sure independent is involved in training requirements 	2	3	6	Complete CIPFA Knowledge & Skills framework for Members and officers, to assess any knowledge gaps Under MiFID II Investment managers could take away our opted up status if new members are not adequately trained. A structured programme of training has been put in place for new members and the semiannual training for members will continue.	2	3	6	Ongoing	PC / Head of Treasury
30. Employer risk (bankruptcy)	 Seeking a funding guarantee from another scheme employer, or external body, where ever possible Work done as part of the 2019 valuation results in alerting the prospective employer to its obligations and encouraging it to take independent actuarial advice Vetting prospective employers before admission requiring a bond to protect the scheme from the extra cost of early retirements on redundancy if the employer fails regular bond reviews 	3	2	6	 Additional forward looking measures put in place in employer register received each November Seek potential security from employers where restrictions on contribution affordability and/or higher perceived business risk (see also item 13) 	3	2	6	Annually	PC

	 Annual review of the employer register (March 2020) Dialogue with (potential) employers during the tender process and subsequently to ensure risks are understood and managed, such as at Employers Forum and meetings with employers to ensure they understand their obligations, liabilities and funding position Engage with employers during the triennial valuation (Employer Forum run in October 2019) 									
32. Actuarial or investment advice is not sought, or is not heeded, or proves to be deficient in some way	 The Administering Authority maintains close contact with its advisers and takes decisions in public Advice is delivered via formal meetings involving elected members, and recorded properly Advice is subject to professional requirements such as peer review Members and officers with suitable skills, knowledge and understanding to discharge their roles 	1	5	5		1	5	5	Ongoing	PC / Officers
29. Forced disinvestment (from active managers and Fund of Fund vehicles)		2	2	4	Participate in consultation and raise concerns to the appropriate authority	2	2	4	TBC	PC / Officers
31. Reputational risk from unaddressed ESG (Environmental, Social & Governance) issues	 Membership of LAPFF providing active corporate engagement and championing of ESG issues 	2	2	4	engage with Divest Camden and other interested parties on the transition to the low carbon economy	2	2	4	Ongoing	PC / Officers

	 Corporate Governance advisor, PIRC, provides company research and ensures Camden voting policy executed on shareholdings is best in class Members and officers aware of fiduciary responsibilities, acting in the long-term interest of the Fund and taxpayers become a signatory to the Stewardship code – awarded tier one status 				The independent advisor led training on the spectrum of capital in preparation for an item at Committee on agreeing an Investor belief statement (November 2019)
33. Employer cessation not identified (due to closing to new entrants)	Employer Register is maintained and reviewed annually by Committee (each November)	2	2	4	 Continued dialogue with employers to ensure risks are understood and managed 2 2 4 4 4 5 4 6 7 9 9 1 1 2 2 4 4 4 5 6 7 7 8 9 9
35. Legislative risk - failure to comply with legislation, statutory regulation and formal guidance	 Officers seek guidance and advice from independent sources as appropriate Advisers proactively raise issues and keep Officers aware of relevant issues Officers receive regular training and attend appropriate LGPS events 	1	4	4	1 4 4 Ongoing Officers
36. Conflict of interests (elected members, officers and advisers)	 Officers/ Committee seeks guidance and advice from independent sources as appropriate Officers and members receive regular training and attend LGPS events, at which conflict issues will be raised as appropriate Members are required to declare conflicts of interest at the start of meetings and at the point in a meeting when a conflict arises 	1	3	3	 The Pensions Regulator's role in the LGPS include governance and conflict issues, and guidance and training will be forthcoming on these topics Requirements and/or best practice may change as a result of the Good Governance initiative in the LGPS

	 Pension Board have their own conflicts of interest policy Conflicts management plan in place with Hymans 									
37. Mandate burden - number of investment mandates inhibits Committee in its governance of investments	 Performance and relevant information of investment mandates reported to Committee as part of quarterly Performance Report Committee provides clear delegation to Executive Director Corporate Services as and when required Officers and Members meet regularly with investment managers outside of Committee time and feed back minutes of meetings Independent investment advisor conducts separate monitoring meetings with managers as appropriate Investment managers to be brought to Committee or London CIV (where their sub-fund is used) for targeted discussion where appropriate 	2	1	2		2	1	2	Ongoing	PC / Officers
39. Termination valuation not undertaken – missed opportunity to call in a debt.	 Admission Bodies are required to notify the Administering authority of termination and it requires employers with Best Value contractors to inform it of forthcoming changes. 	2	1	2	Regulations permit retrospective cessation valuation	2	1	2	Ongoing	Officers

	40. Lack of delegation arrangements	 Detailed scheme of delegation adopted for Council officers, and reviewed annually Decisions to delegate specific activities from Committee to Executive Director Corporate Services agreed and documented at Committee meetings 	1	2	2		1	2	2	Ongoing / As Necessary	Officers / PC
5.	ADMINISTRATION RISKS										
	44. Adequate level of administration officer knowledge and skills (Pension shared service)	 Effective personnel management and succession planning Induction and knowledge sharing on local issues and requirements for new officers 	2	3	6	Ensure audit takes place post current restructure	2	3	6	Ongoing	Pensions Manager
	42. Changes to scheme members (starters, leavers, retirements etc.) are not processed properly	 Scheme regulations are followed Pensions team are well trained Induction of new pensions administrators 	2	2	4	Actuary reviews application of scheme rules	2	2	4	Ongoing	Pensions Manager
	46. Data and records are not accurate or accessible during lockdown	 Records have correct supporting documentation Input and output checks are performed Data matching exercises identify discrepancies (National Fraud Initiative) Reliance provided by internal audit The shared service have been fully operational during the COVID 19 pandemic and available to members and employers. 	2	2	4	 Reconciliations are performed between payroll and pensions systems Data quality is of the highest order at the Pension Shared Service to ensure valuation results are as accurate as possible. Actuary reviews and reports as part of formal valuation Additional scrutiny from Government Actuary's Department, MHCLG, Scheme Advisory Board, and the Pension Regulator 	2	2	4	Ongoing	Pensions Manager

47. Employer Contributions not received or recorded properly	 Pensions team dedicates appropriate time and resource to managing contributions Reconciliations are carried out monthly 	2	2	4		2	2	4	Monthly	Pensions Manager
41. Added complexity of scheme benefits (following introduction of LGPS 2014 impacting officer time and risk of miscalculation)	Scheme regulations are followed Pensions team are well trained	1	3	3	 Audit to be carried out to review compliance with new regulations Impending McCloud retrospective changes will make administration of the benefits more complex 	1	3	3	Ongoing	Pensions Manager
45. Systems are not secure and well maintained	 Internal audit of system setup and security Systems administrator well trained Data is backed up daily System is protected from viruses and hacking System is up to date and latest features of the software are used Council clients the software provider and ensures issues are raised and addressed in latest releases 	1	3	3		1	3	3	Ongoing	Pensions Manager
43. Employers data inaccurate	Liaison with schools, Supporting People directorate and out-sourced payroll providers to ensure accurate and timely data is received	3	1	3	 Audit exercise planned to review outsourced school payroll data Introduction of i-connect employer module with Pension administration software at Pension Shared Service has improved data accuracy. All employers in the Camden Fund have gone live or engaging with the Shared Service to move to I Connect. 	3	1	3	Ongoing	Pensions Manager

PENSION FUND ANNUAL REPORT 2018/19 APPENDIX 6: RISK REGISTER

48. Incorrect benefits paid	•	Pensions team are well trained Payments have correct supporting documentation Management check performed on benefit payments before processing	1	2	2	1	2	2	Ongoing	Pensions Manager
49. Audit fail to undertake proper checks	•	Audit plan work to get reasonable expectation of detecting control weaknesses	2	1	2	2	1	2	Annually	Pensions Manager