

Building Control Customer Satisfaction Survey: Summary report

This report was created on Monday 02 July 2018 at 09:03.

The consultation ran from 01/04/2018 to 30/06/2018.

Contents

| Question 1: Please provide the reference number of your Building Control application. If you prefer you do not have to answer this | 1 |
|--|---|
| question but it will be very helpful to us in improving the service if you do. | |
| Application reference number | 1 |
| Question 2: Are you: | 1 |
| Please select | 1 |
| Question 3: Overall, how satisfied are you with the way Camden Building Control performed on your project? | 2 |
| Matrix 1 - Please select | 2 |
| Overall comments | 2 |
| Question 4: What was the primary reason for choosing Camden Building Control service? | 2 |
| Matrix 1 - Please select | 2 |
| Other (please specify) | 3 |
| Question 5: How do you rate the following elements of our Service? | 3 |
| Matrix 1 - Process of submitting an application | 3 |
| Matrix 1 - Ease of making payment | 3 |
| Matrix 1 - Ease of communication with the surveyors | 4 |
| Matrix 1 - Technical knowledge of surveyors | 4 |
| Matrix 1 - Ease of booking site visits | 5 |
| Question 6: Do you have any additional suggestions or comments about our Service? | 5 |
| Suggestions or comments | 5 |
| Question 7: If you would like us to contact you with further details please provide your preferred contact details | 5 |
| Email address | 5 |
| Telephone number | 5 |
| | |

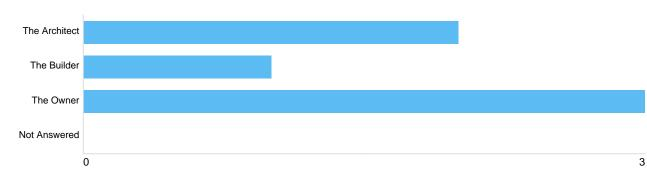
Question 1: Please provide the reference number of your Building Control application. If you prefer you do not have to answer this question but it will be very helpful to us in improving the service if you do.

Application reference number

There were 6 responses to this part of the question.

Question 2: Are you:

Please select

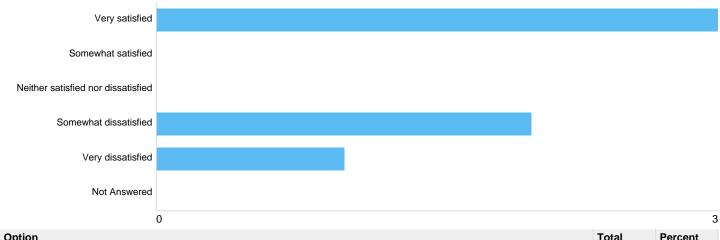




| Option | Total | Percent |
|---------------|-------|---------|
| The Architect | 2 | 33.33% |
| The Builder | 1 | 16.67% |
| The Owner | 3 | 50.00% |
| Not Answered | 0 | 0% |

Question 3: Overall, how satisfied are you with the way Camden Building Control performed on your project?

Matrix 1 - Please select



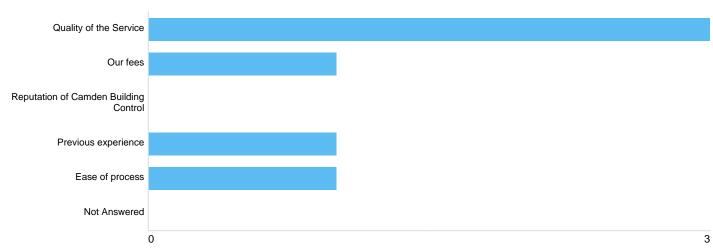
| Option | Total | Percent |
|------------------------------------|-------|---------|
| Very satisfied | 3 | 50.00% |
| Somewhat satisfied | 0 | 0% |
| Neither satisfied nor dissatisfied | 0 | 0% |
| Somewhat dissatisfied | 2 | 33.33% |
| Very dissatisfied | 1 | 16.67% |
| Not Answered | 0 | 0% |
| | | |

Overall comments

There were **3** responses to this part of the question.

Question 4: What was the primary reason for choosing Camden Building Control service?

Matrix 1 - Please select





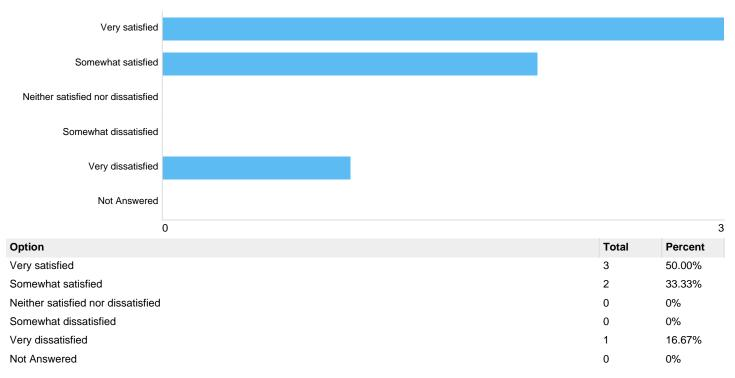
| Option | Total | Percent |
|---------------------------------------|-------|---------|
| Quality of the Service | 3 | 50.00% |
| Our fees | 1 | 16.67% |
| Reputation of Camden Building Control | 0 | 0% |
| Previous experience | 1 | 16.67% |
| Ease of process | 1 | 16.67% |
| Not Answered | 0 | 0% |
| | | |

Other (please specify)

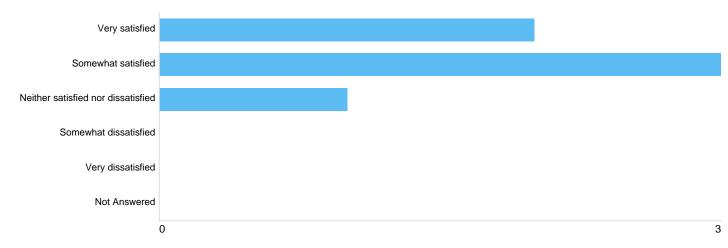
There were 3 responses to this part of the question.

Question 5: How do you rate the following elements of our Service?

Matrix 1 - Process of submitting an application



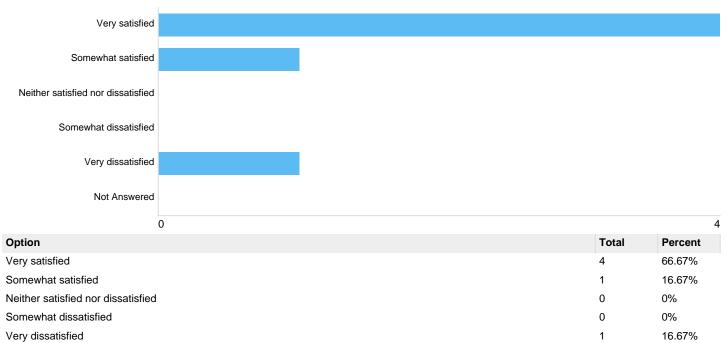
Matrix 1 - Ease of making payment





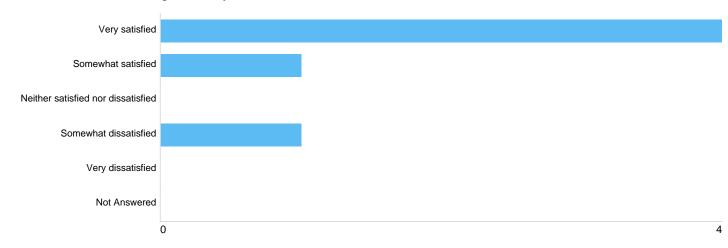
| Option | Total | Percent |
|------------------------------------|-------|---------|
| Very satisfied | 2 | 33.33% |
| Somewhat satisfied | 3 | 50.00% |
| Neither satisfied nor dissatisfied | 1 | 16.67% |
| Somewhat dissatisfied | 0 | 0% |
| Very dissatisfied | 0 | 0% |
| Not Answered | 0 | 0% |

Matrix 1 - Ease of communication with the surveyors



Not Answered

Matrix 1 - Technical knowledge of surveyors



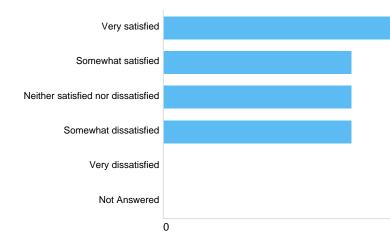
0

0%



| Option | Total | Percent |
|------------------------------------|-------|---------|
| Very satisfied | 4 | 66.67% |
| Somewhat satisfied | 1 | 16.67% |
| Neither satisfied nor dissatisfied | 0 | 0% |
| Somewhat dissatisfied | 1 | 16.67% |
| Very dissatisfied | 0 | 0% |
| Not Answered | 0 | 0% |

Matrix 1 - Ease of booking site visits



| Option | Total | Percent |
|------------------------------------|-------|---------|
| Very satisfied | 3 | 50.00% |
| Somewhat satisfied | 1 | 16.67% |
| Neither satisfied nor dissatisfied | 1 | 16.67% |
| Somewhat dissatisfied | 1 | 16.67% |
| Very dissatisfied | 0 | 0% |
| Not Answered | 0 | 0% |
| | | |

Question 6: Do you have any additional suggestions or comments about our Service?

Suggestions or comments

There were 2 responses to this part of the question.

Question 7: If you would like us to contact you with further details please provide your preferred contact details

Email address

There were 3 responses to this part of the question.

Telephone number

There were 2 responses to this part of the question.

3